



30-04-1993 25-12-2022

HR HC ANALYSIS DASHBOARD

03-06-2024



1000



485

48.5%



51.5%

515

Business Unit

- (Blank)
- Corporate
- Manufacturing

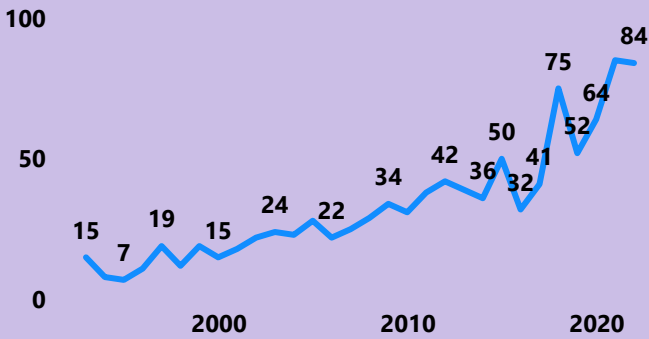
Country

- (Blank)
- Brazil
- China

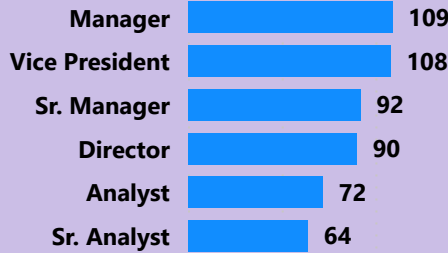
Full Name

All

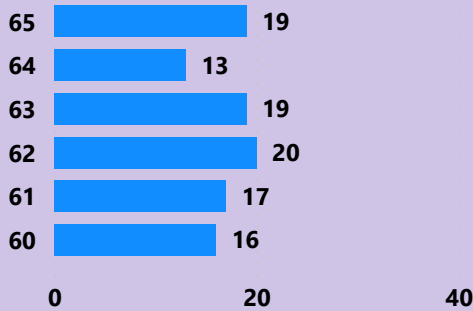
Employee Headcount Volume Trend



Employee Headcount by Business Unit



Employee Headcount by Age Group

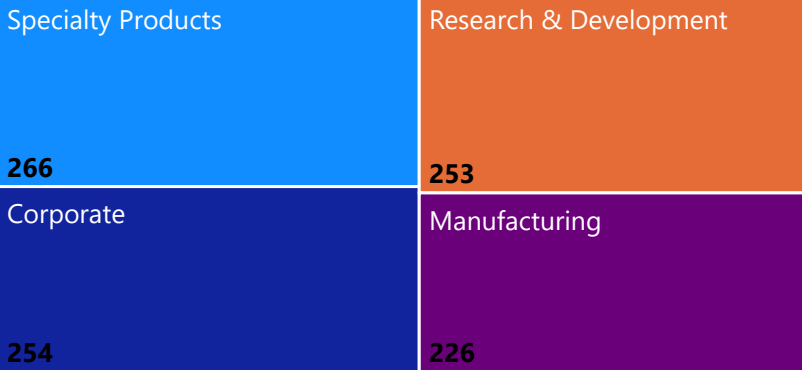


Country

Total Count  
1000

- United States  
634
- China  
227

Employee headcount by country



Employee Headcount by Gender

