



S.N Bank Credit Card Transaction Report

Week Start Date

All

Quarter

All

Card Category

All

Income Group

All

Revenue

55.3M

Total Transaction
Amt

44.5M

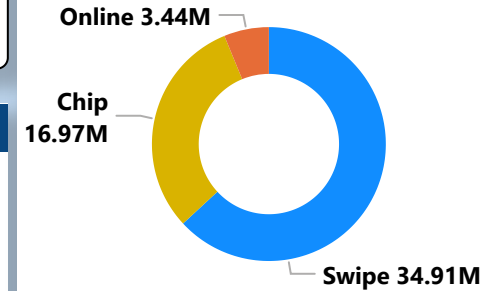
Total Interest

7.8M

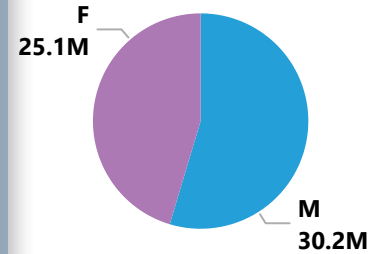
Transaction Count

655.7K

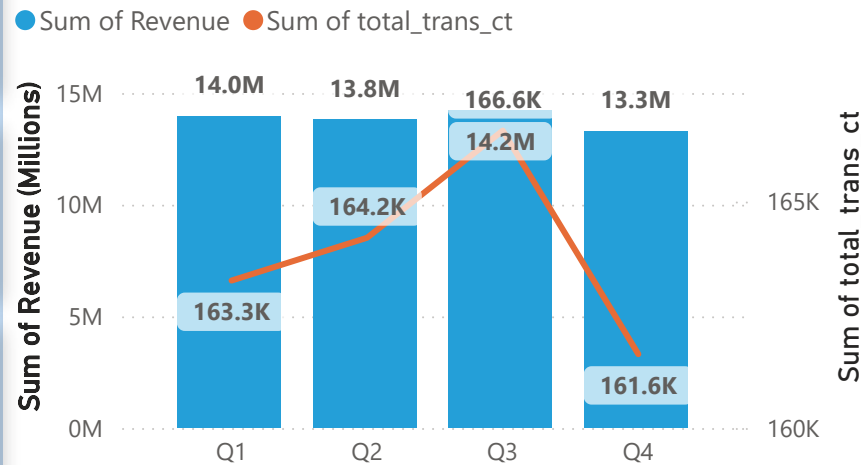
Revenue by Used Chip



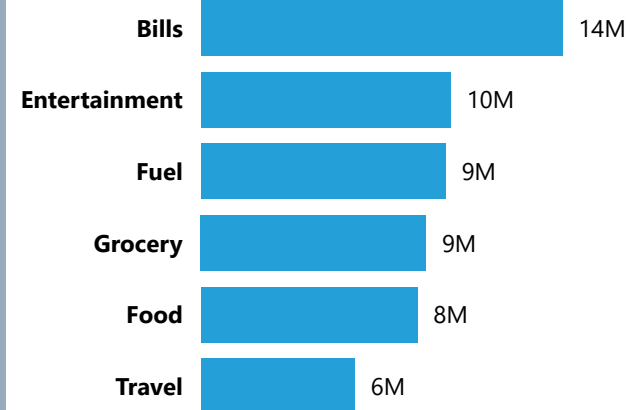
Revenue by Gender



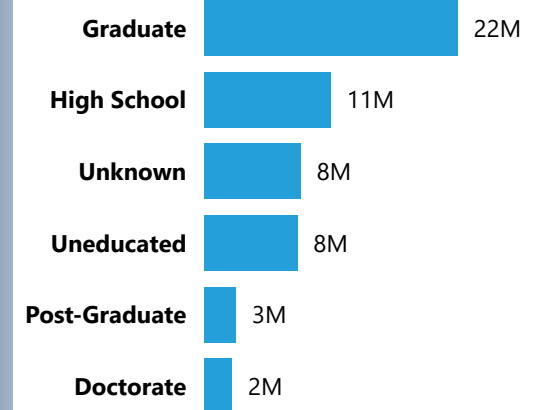
QTR Revenue and Total transaction count



Revenue by Expenditure type

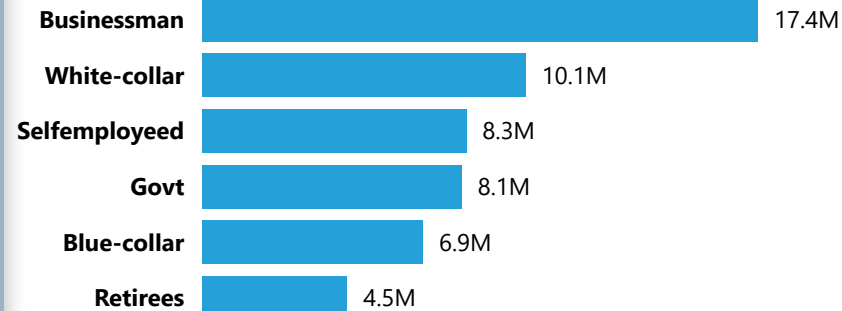


Revenue by Education Level

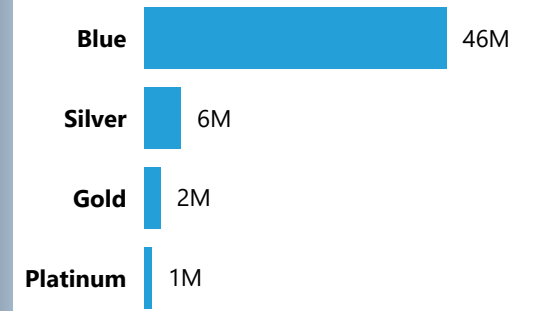


card_category	Sum of Revenue	Sum of total_trans_amt	Sum of interest_earned
Blue	46,139,397.74	36957875	6,495,887.74
Silver	5,586,332.28	4586746	812,081.28
Gold	2,454,072.16	2024078	373,784.16
Platinum	1,135,608.05	953314	161,629.05
Total	55,315,410.23	44522013	7,843,382.23

Revenue by Customer Job




Revenue by Card Category





S.N Bank Credit Card Customer Report

Revenue by gender



Revenue

55.3M

Total Interest

7.8M

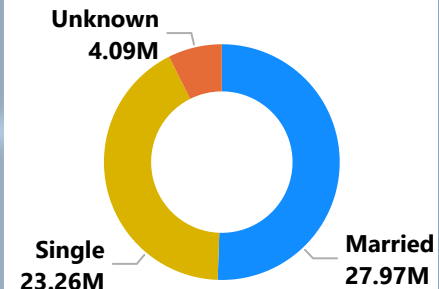
Total Income

575.9M

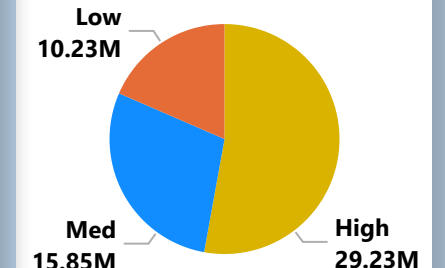
Customer Satesfaction Score

3.2

Revenue by Marital Status



Revenue by Income Group



Week Start Date

All

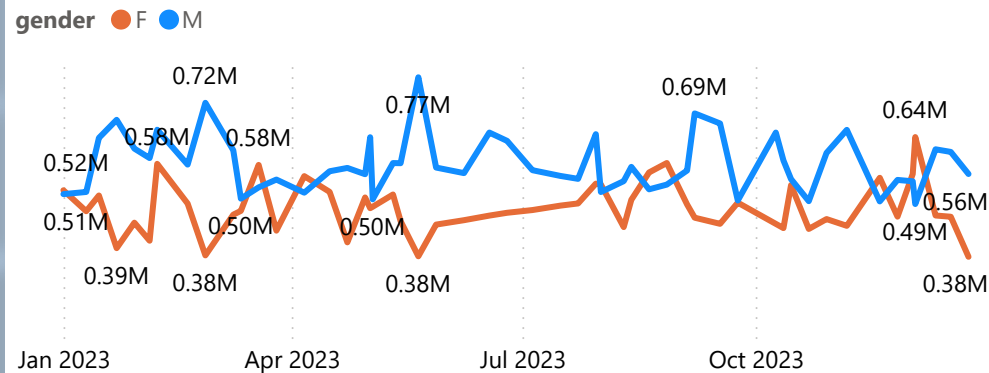
Card Category

All

Income Group

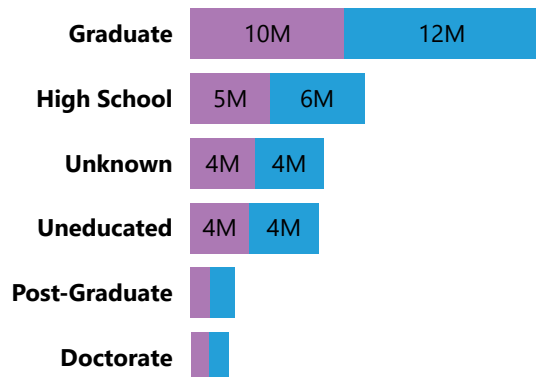
All

Sum of Revenue by Year, Month, Day and gender

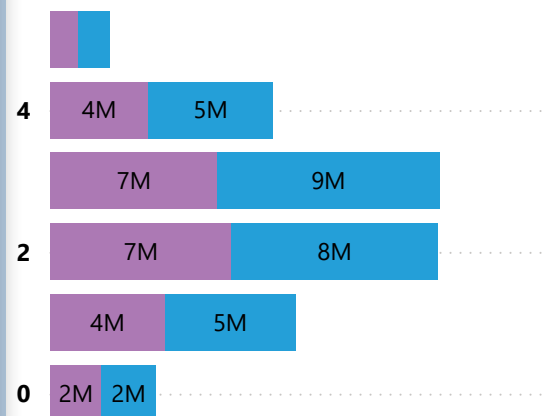


customer_job	Sum of Revenue	Sum of interest_earned	Sum of income
Blue-collar	6,904,278.57	952,800.57	72262158
Businessman	17,387,832.31	2,539,390.31	186959919
Govt	8,111,701.37	1,160,016.37	88773989
Retirees	4,535,184.24	630,359.24	48675030
Selfemployeed	8,261,757.81	1,119,741.81	75313288
White-collar	10,114,655.93	1,441,073.93	103930055
Total	55,315,410.23	7,843,382.23	575914439

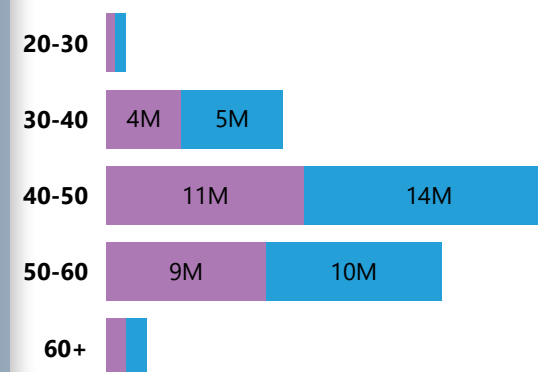
Revenue by Education Level



Revenue by Dependent



Revenue by Age Group



Top 5 State by Revenue

