

wholesaler Customer Analysis

Sheet 1

Milk
2,933,834

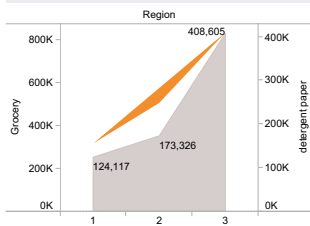
Sheet 2

Grocery
1,653,077

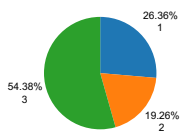
Sheet 3

Fresh
4,603,443

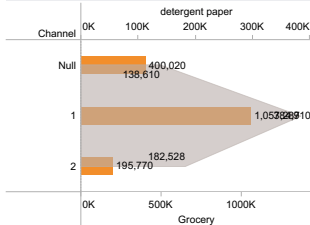
Sheet 4



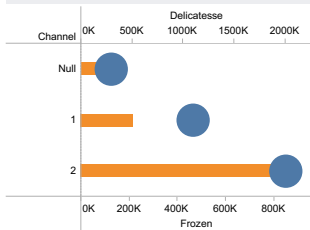
Sheet 6



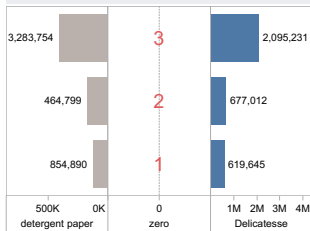
Sheet 5



Sheet 7



Sheet 9



Sheet 8

