









Customer Information

	Acclaimed Stores	Atlas Stores	Chiptec Stores	Coolblue	Elite Mart	Expert Mart	Expression Stores	Info Stores	Logic Stores	Lotus Mart	Propel Mart	Rel Fresh	Sorefoz Mart	Vijay Stores	Viveks Stores
OT%	29%	72%	72%	29%	72%	73%	70%	71%	71%	28%	74%	72%	73%	72%	71%
IF%	52%	60%	60%	45%	38%	60%	61%	41%	60%	53%	60%	59%	39%	45%	60%
OTIF%	15%	40%	39%	14%	24%	39%	38%	26%	39%	16%	41%	38%	26%	28%	39%

Product Information

Product Category	Total Quantity Ordered	Total Quantity Delivered	LIFR%	LIFR% by Month	VOFR%	VOFR% by Month
Dairy	10564711.00	10204241.00	66%		96.6%	
Food	1678481.00	1622094.00	66%		96.6%	
beverages	1183744.00	1142822.00	66%		96.5%	
Total	13426936.00	12969157.00	66%		96.6%	

Week wise Trends

