

English

COVID19INDIA



After 18 months of daily updates, we stopped our operations on 31st October, 2021. You can only view data from January 2020 to October 2021 on this website.

[Read more →](#)

Search your district or state



01 Nov, 11:22 AM IST

Confirmed

+ 12,907

3,42,85,61



Recovered

+ 13,152

3,36,61,339



Deceased

+ 251

4,58,470



1,06,31,24,205 vaccine doses administered






At least one dose




54.9%

Fully vaccinated [24.8%]



State/UT	Confirmed	Active	Recovered	Deceased	Tested	Vaccine Doses Administered
Maharashtra	↑1,172 66,11,078	16,658	↑1,399 64,50,585	↑20 1,40,216	↑1.1L 6.3Cr	↑85.1K 9.8Cr
Kerala	↑7,167 49,68,657	79,266	↑6,439 48,57,181	↑167 31,681	↑65.2K 3.8Cr	↑13.9K 3.9Cr
Karnataka	↑292 29.88.333	8.644	↑345 29.41.578	↑11 38.082	↑1.1L 5.1Cr	↑45.8K 6.5Cr

Tamil Nadu		↑1,009 27,02,623	11,492	↑1,183 26,55,015	↑19 36,116	↑1.2L 5.1Cr	↑1.8L 5.9Cr
Andhra Pradesh		↑385 20,66,450	4,355	↑675 20,47,722	↑4 14,373	↑39.8K 3Cr	↑44.6K 5.3Cr
Uttar Pradesh		↑6 17,10,158	107	↑6 16,87,151	↑15 22,900	↑1.6L 8.4Cr	↑1.1L 13.1Cr
West Bengal		↑914 15,92,908	8,296	↑913 15,65,471	↑15 19,141	↑47.4K 1.9Cr	↑2.7L 7.8Cr
Delhi		↑45 14,39,870	348	↑46 14,14,431	↑15 25,091	↑56.8K 2.9Cr	↑24.3K 2Cr
Odisha		↑488 10,41,457	3,924	↑450 10,29,147	↑4 8,386	↑69.7K 2.2Cr	↑47.1K 3.7Cr
Chhattisgarh		↑32 10,06,052	316	↑32 9,92,159	↑1 13,577	↑11.9K 1.4Cr	↑60.7K 2.2Cr
Rajasthan		↑2 9,54,429	32	↑2 9,45,443	↑1 8,954	↑13.5K 1.5Cr	↑39.1K 6.3Cr
Gujarat		↑20 8,26,577	205	↑23 8,16,283	↑1 10,089	↑34.3K 3.1Cr	↑76.8K 7.1Cr
Madhya Pradesh		↑16 7,92,854	115	↑8 7,82,215	↑1 10,524	↑55.4K 2Cr	↑82.8K 7.1Cr
Haryana		↑11 7,71,252	135	↑10 7,61,068	↑1 10,049	↑20.6K 1.3Cr	↑23.7K 2.6Cr
Bihar		↑8 7,26,098	46	↑9 7,16,390	↑1 9,661	↑2.3L 5.1Cr	↑2.6L 6.8Cr
Telangana		↑121 6,71,463	4,009	↑183 6,63,498	↑1 3,956	↑25K 2.8Cr	↑65.5K 3.2Cr
Assam		↑212 6,10,645	2,327	↑236 6,00,974	↑1 5,997	↑15.1K 2.5Cr	↑56.6K 2.8Cr
Punjab		↑26 6,02,401	251	↑25 5,85,591	↑1 16,559	↑34.2K 1.5Cr	↑7.7K 2.2Cr
Jharkhand		↑10 3,48,764	108	↑8 3,43,518	↑1 5,138	↑31.2K 1.6Cr	↑92.5K 2.1Cr
Uttarakhand		↑5 3,43,896	151	↑9 3,30,195	↑1 7,400	↑9.5K 77.8L	↑14K 1.1Cr
Jammu and Kashmir		↑95 3,32,249	902	↑79 3,26,915	↑1 4,432	↑38.9K 1.6Cr	↑46.8K 1.5Cr
Himachal Pradesh		↑85 2,24,106	1,942	↑198 2,18,410	↑1 3,738	↑3.6K 36.9L	↑8.6K 91.6L
Goa		↑23 1,78,108	352	↑53 1,74,392	↑1 3,364	↑2.4K 14.7L	↑15K 21.7L

Puducherry	↑38 1,28,013	430	↑45 1,25,726	1,857	↑2.7K 19.2L	↑703 11.4L
Manipur 	↑63 1,23,731	708	↑62 1,21,102	↑1 1,921	↑1.7K 13.7L	↑5K 19.7L
Mizoram	↑579 1,21,359	6,315	↑610 1,14,612	↑2 432	↑5.9K 13L	↑61 12.2L
Tripura 	↑12 84,468	126	↑2 83,466	813	↑3.5K 19.8L	↑653 41.3L
Meghalaya	↑22 83,627	431	↑51 81,746	↑1 1,450	↑1.6K 11.5L	↑241 17.5L
Chandigarh	↑5 65,351	36	↑3 64,495	820	↑1.4K 7.9L	↑1.5K 14.7L
Arunachal Pradesh 	↑1 55,155	101	↑9 54,774	280	↑334 11.9L	↑237 13.1L
Sikkim	↑21 31,979	195	↑8 31,063	↑1 396	↑389 2.6L	9.7L
Nagaland	↑11 31,842	210	↑21 29,904	↑1 685	↑468 4L	↑1K 12L
Ladakh	↑11 20,962	67	↑9 20,687	208	↑388 5.6L	↑2 3.6L
Dadra and Nagar Haveli and Daman and Diu	10,681	2	↑1 10,644	4	-	↑23 10.3L
Lakshadweep	10,365	0	10,270	51	↑31 2.6L	↑4 1L
Andaman and Nicobar Islands	7,651	4	7,518	129	↑1.4K 6L	↑16 4.9L
India	↑12,907 3,42,85,612	1,52,606	↑13,152 3,36,61,339	↑251 4,58,470	↑8.8L 60.9Cr	↑16.8L 106.3Cr

India

Last Updated on 01 Nov, 11:20 AM IST

Tested
60,92,01,294
As of 31 October
per source



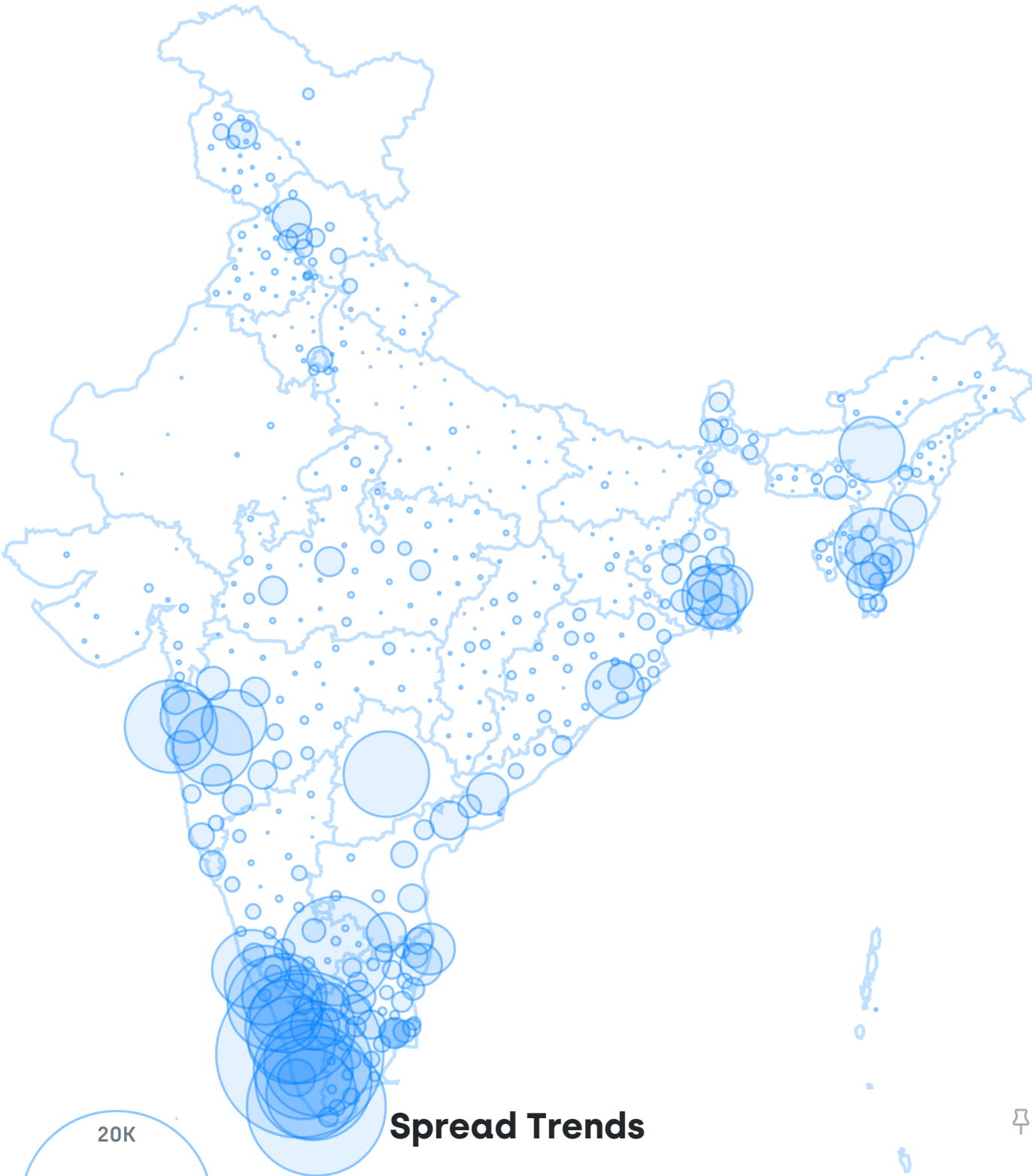
Thanjavur

506

► Active

7D 1L





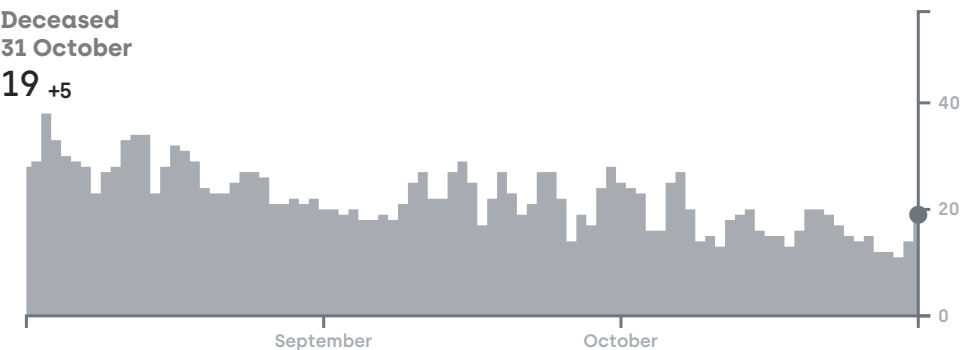
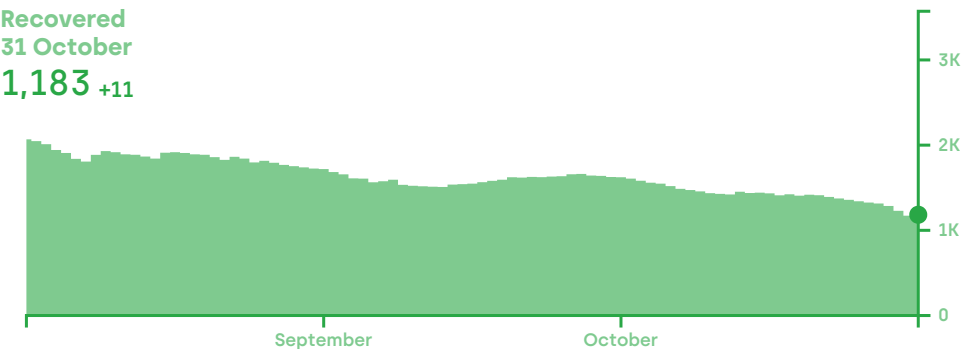
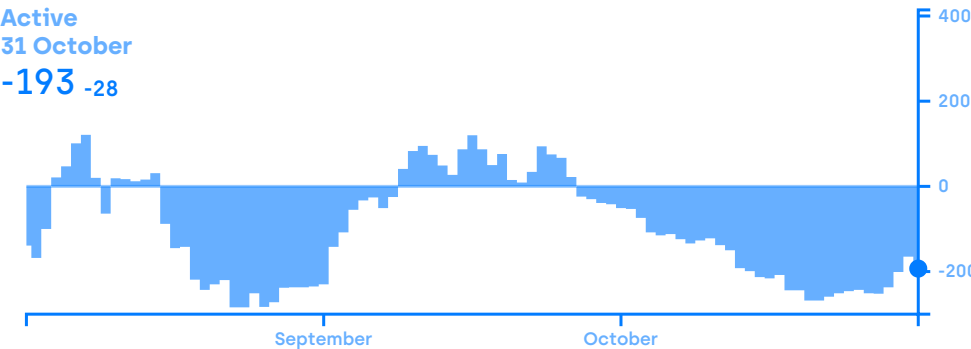
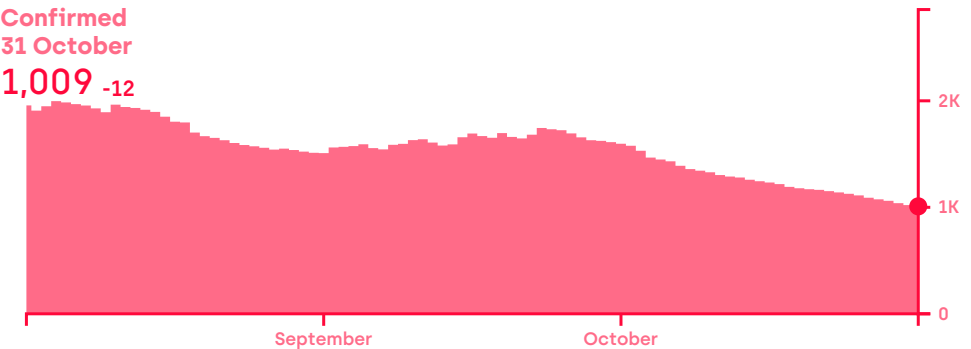
Daily

Spread Trends

Scale Modes: Uniform ☐ Logarithmic ☐

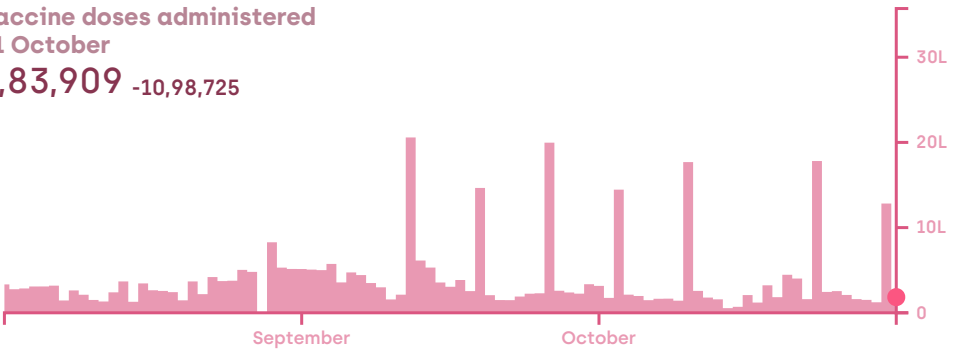
7 day Moving Average ☐

Tamil Nadu

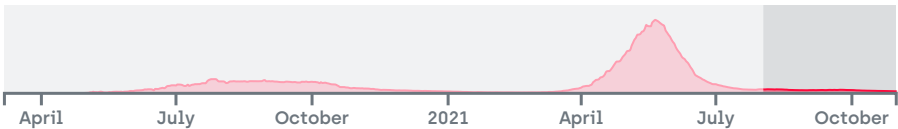
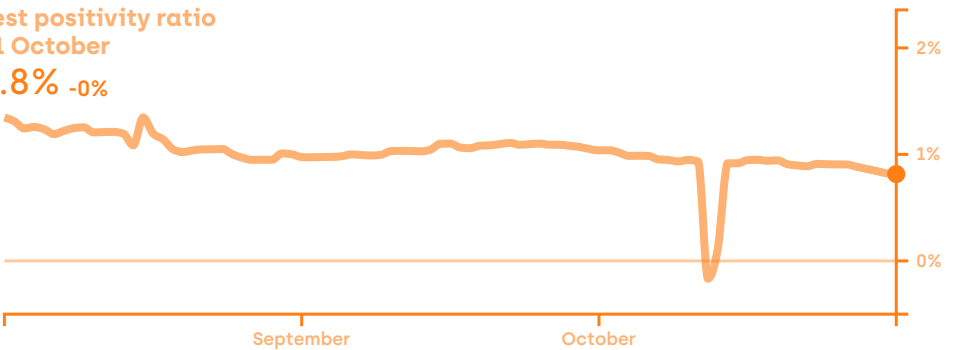




Vaccine doses administered
31 October
1,83,909 -10,98,725



Test positivity ratio
31 October
0.8% -0%



Beginning | 90 days | 30 days

COVID19INDIA

We stand with everyone fighting on the frontlines

