

Top 5 Products by sales



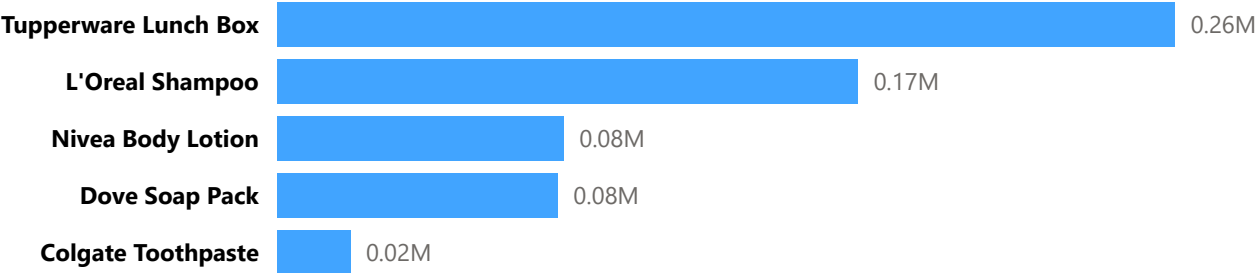
Top 5 Products by Quantity Sold



Top 5 Products by Profit



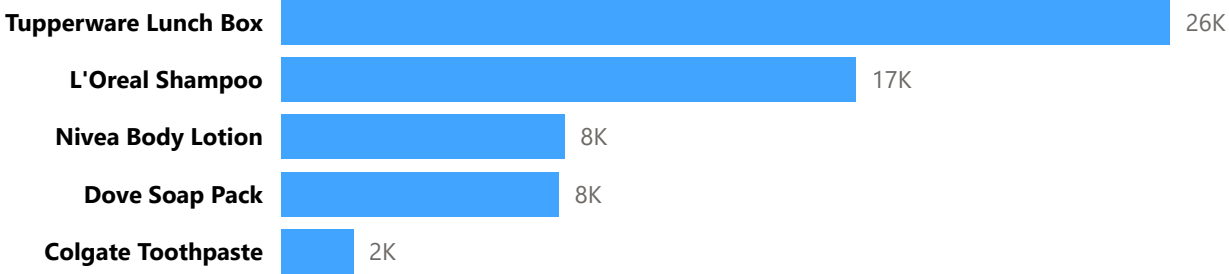
Bottom 5 Products by sales

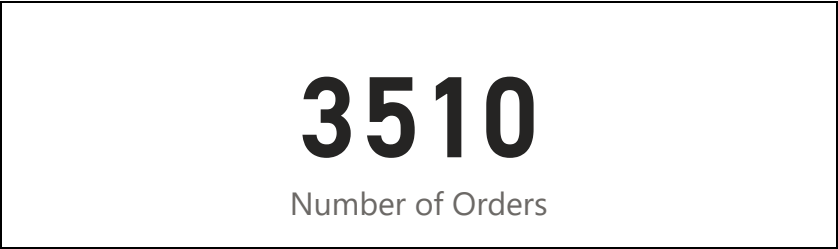


Bottom 5 Products by Quantity Sold

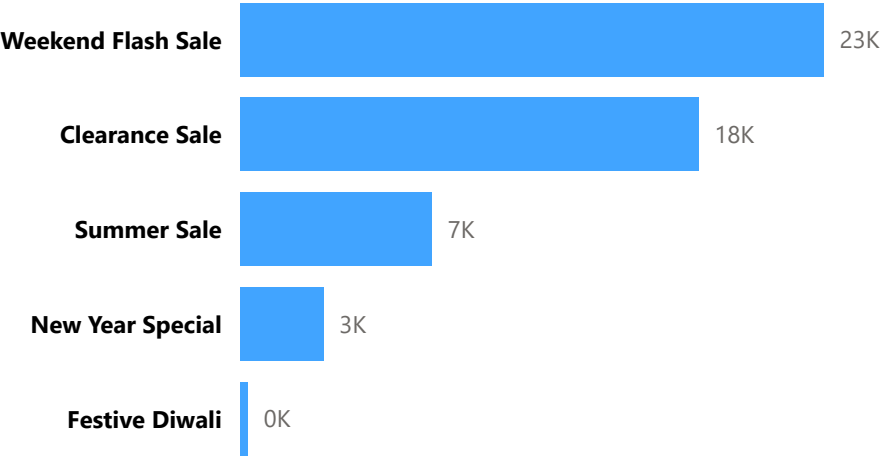


Bottom 5 Products by Profit

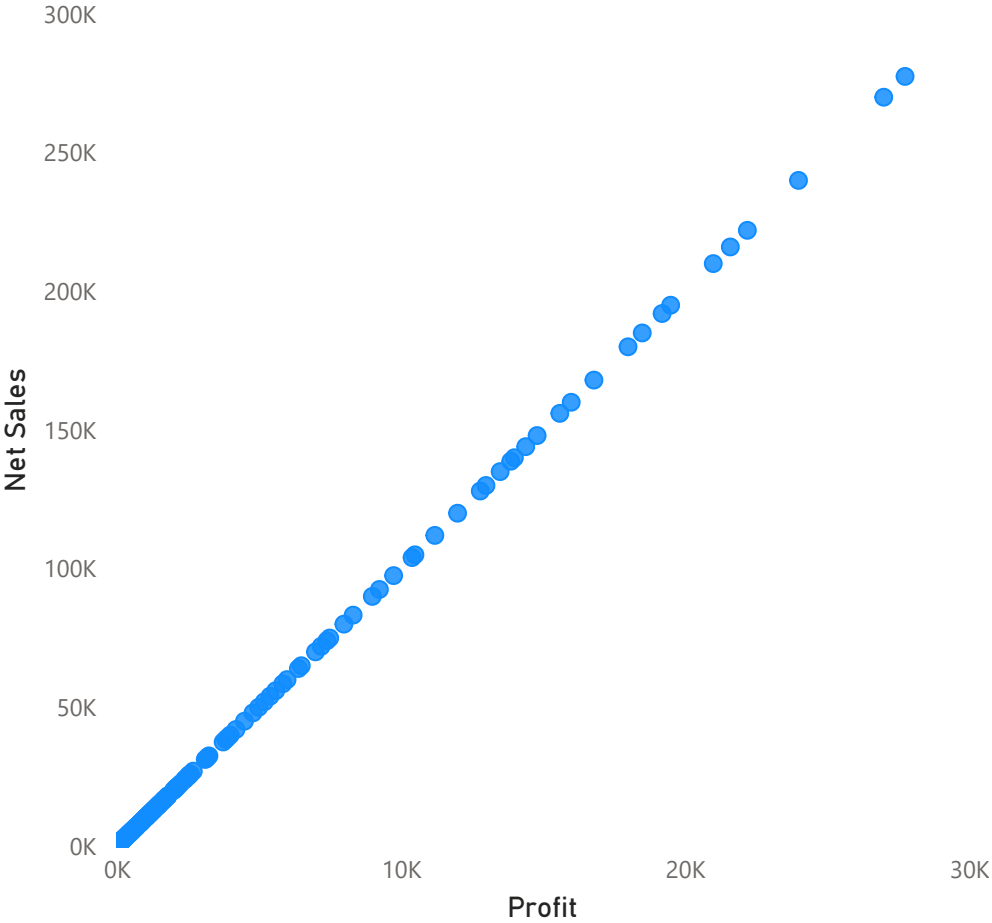




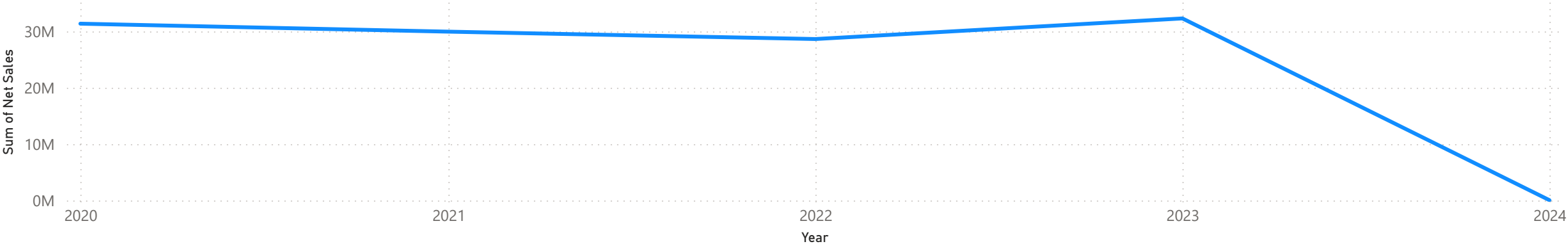
Average Discount by Promotion Category

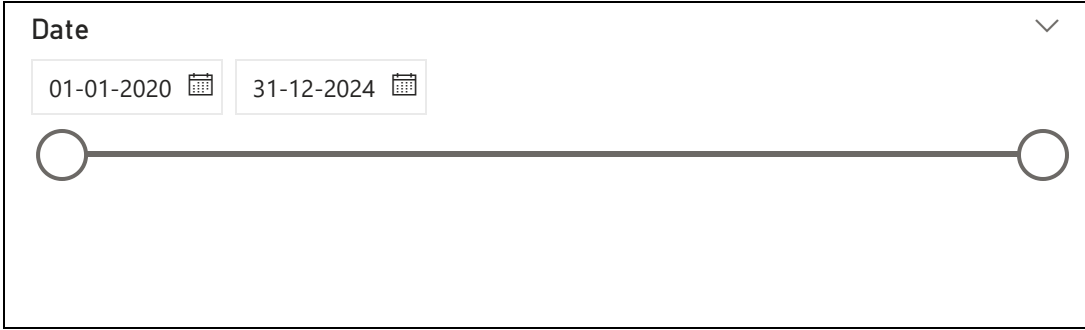
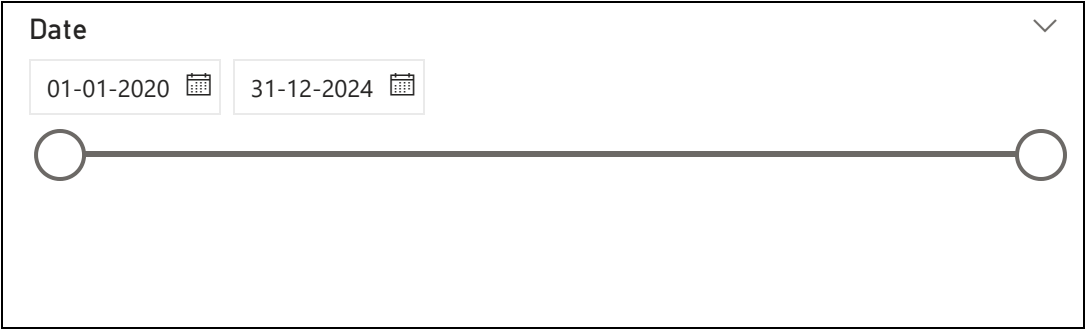


Profit v/s Net Sales




Sum of Net Sales by Year






Total Sales

● Sales 1 ● sales 2




Total Profit


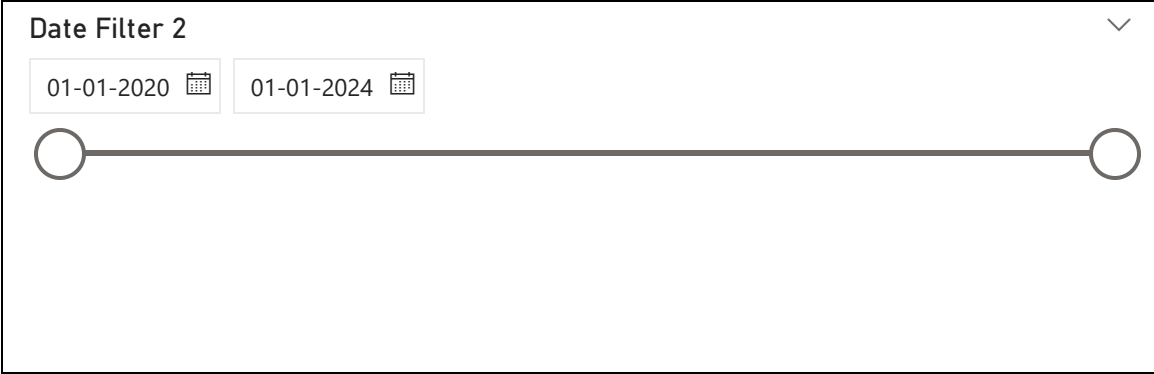



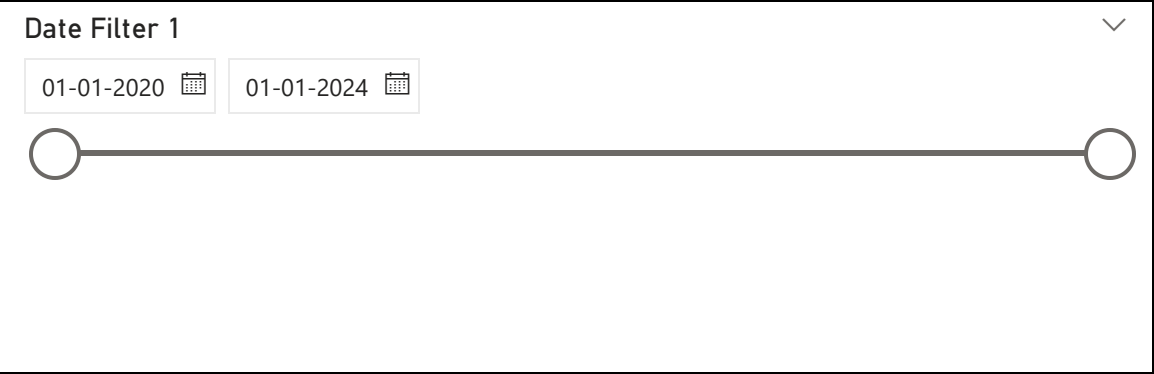
● Profit 1 ● Profit 2



Quantity Sold

● Quantity Sold 1 ● Quantity Sold 2





Date

All

Customer Name

All

Product Name

All

Promotion Name

All

CustomerID	Order Id	Product ID	PromotionID	Date (dd/mm/yyyy)	Discount Percentage	Discount Value	Net Sales	Price Per Unit	Profit	Units Sold	Total sales
1	28	P018	0	30 January 2020	0.00	0.00	2,299.00	2299	229.90	1	2,299.00
1	58	P011	0	11 February 2020	0.00	0.00	4,497.00	1499	449.70	3	4,497.00
1	86	P010	0	28 February 2020	0.00	0.00	4,398.00	2199	439.80	2	4,398.00
1	159	P017	0	07 March 2020	0.00	0.00	20,998.00	10499	2,099.80	2	20,998.00
1	206	P012	0	17 March 2020	0.00	0.00	5,998.00	2999	599.80	2	5,998.00
1	221	P002	PR001	20 April 2020	20.00	13,999.80	55,999.20	69999	5,599.92	1	69,999.00
1	267	P010	PR001	30 April 2020	20.00	879.60	3,518.40	2199	351.84	2	4,398.00
1	309	P020	PR001	02 May 2020	20.00	5,199.60	20,798.40	12999	2,079.84	2	25,998.00
1	423	P020	PR001	22 May 2020	20.00	2,599.80	10,399.20	12999	1,039.92	1	12,999.00
1	434	P003	0	01 June 2020	0.00	0.00	89,999.00	89999	8,999.90	1	89,999.00
1	495	P013	0	02 June 2020	0.00	0.00	47,997.00	15999	4,799.70	3	47,997.00
1	505	P011	0	15 June 2020	0.00	0.00	4,497.00	1499	449.70	3	4,497.00
1	552	P011	0	24 June 2020	0.00	0.00	4,497.00	1499	449.70	3	4,497.00
1	560	P009	0	28 June 2020	0.00	0.00	10,497.00	3499	1,049.70	3	10,497.00
1	751	P030	PR004	18 July 2020	50.00	199.50	199.50	399	19.95	1	399.00
1	787	P008	0	30 July 2020	0.00	0.00	10,998.00	5499	1,099.80	2	10,998.00
1	810	P020	0	01 September 2020	0.00	0.00	12,999.00	12999	1,299.90	1	12,999.00
1	819	P001	0	22 October 2020	0.00	0.00	79,999.00	79999	7,999.90	1	79,999.00
1	881	P016	0	07 November 2020	0.00	0.00	24,999.00	24999	2,499.90	1	24,999.00
1	893	P003	0	08 December 2020	0.00	0.00	89,999.00	89999	8,999.90	1	89,999.00
1	924	P022	0	16 December 2020	0.00	0.00	5,997.00	1999	599.70	3	5,997.00
1	955	P001	0	19 December 2020	0.00	0.00	79,999.00	79999	7,999.90	1	79,999.00