

# Credit Card Transaction Report

55M

Revenue

45M

Trans\_Amt

7.84M

Interest\_Earned

656K

Trans\_Vol

Card_Category	Sum of Revenue	Sum of Total_Trans_Amt	Sum of Interest_Earned
Blue	46139398	36957875	64,95,887.74
Gold	2454072	2024078	3,73,784.16
Platinum	1135608	953314	1,61,629.05
Silver	5586332	4586746	8,12,081.28
Total	55315410	44522013	78,43,382.23

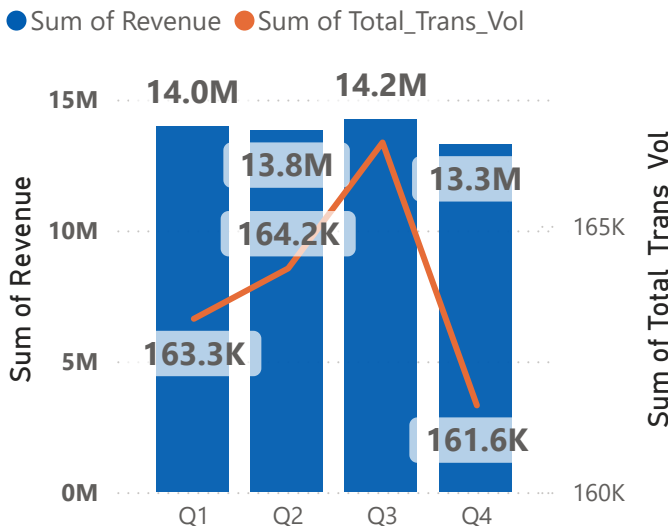
Q4

Q3

Q2

Q1

Qtr Revenue and Total\_Trans\_Vol



Week\_Start\_Date

All

F

M

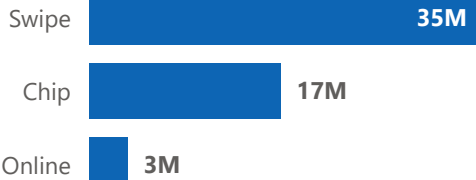
Silver

Blue

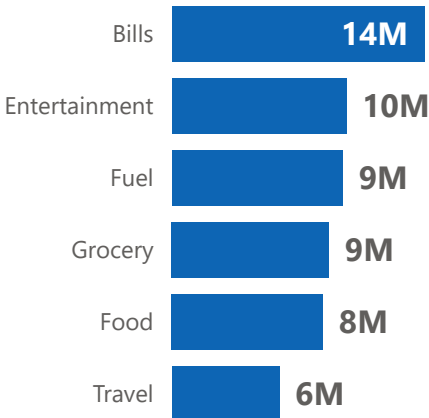
Gold

Platinum

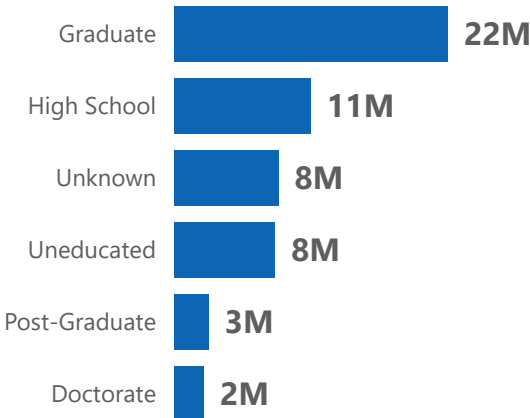
Revenue by Card Type



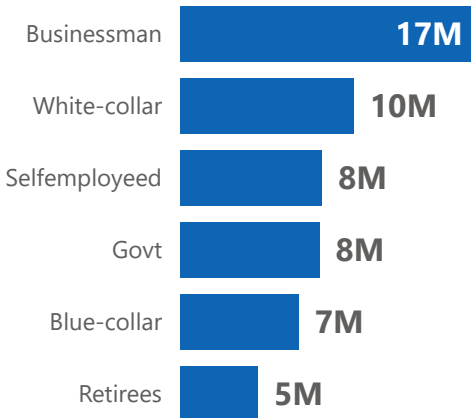
Revenue by Exp Type



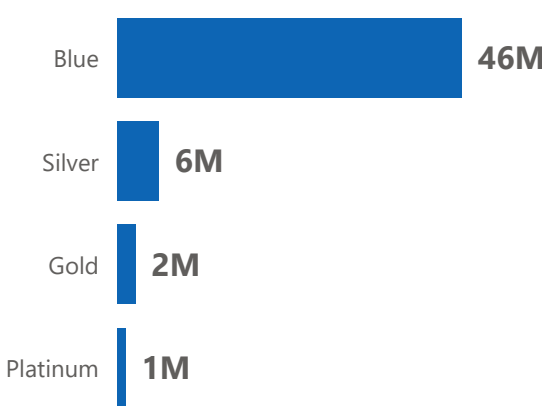
Revenue by Education



Revenue by Customer Job'



Revenue by Card Type



# Credit Card Transaction

55M

Revenue

8M

Sum of Inte...

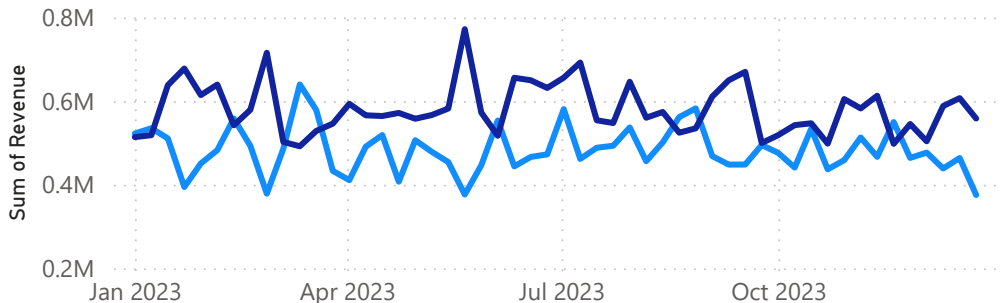
576M

Income

3.19

Cust\_Satis

Revenue by week



Q4

Q3

Q2

Q1

Week\_Start\_Date

All

Swipe

Online

Chip

Silver

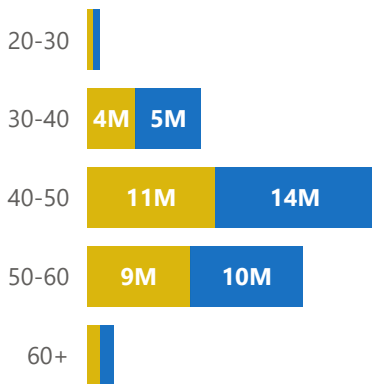
Blue

Gold

Platinum

Preparing Q&A

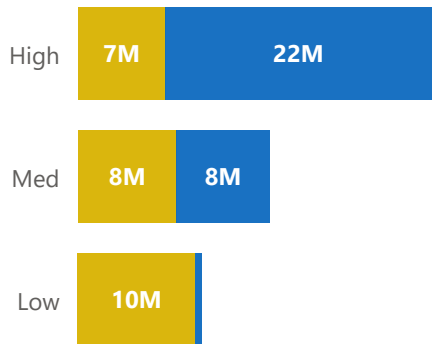
Revenue by Age Group



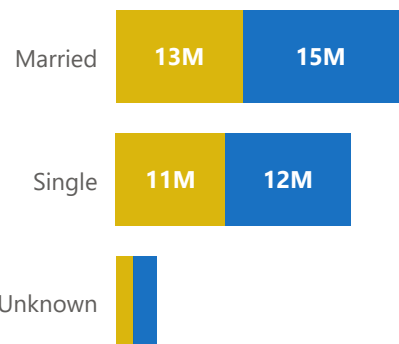
Sum of Revenue Sum of Interest\_Earned Su

Blue-collar	6904279	9,52,800.57
Businessman	17387832	25,39,390.31
Govt	8111701	11,60,016.37
Retirees	4535184	6,30,359.24
Sum of Revenue	8261750	11,10,711.91
Total	55315410	78,43,382.23

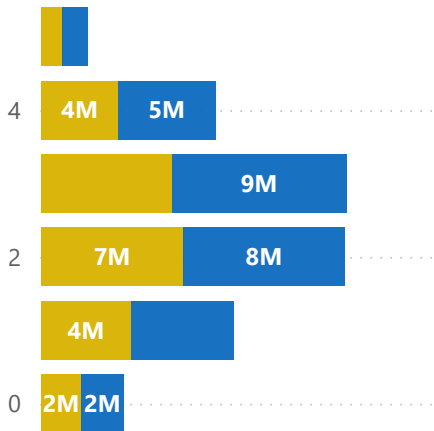
Revenue by Income Group



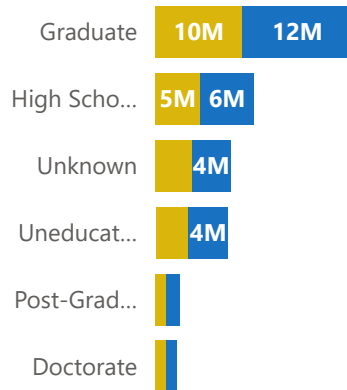
Revenue by Marital Status



Revenue by Dependent



Revenue by Education



Revenue by Top 5 States

