

Superstore Sales Dashboard

Sales Overview • Category Insights • Regional Performance • Customer Segmentation • KPIs

719.05K

Sum of Sales

3742

Total Orders

788

Total Customers

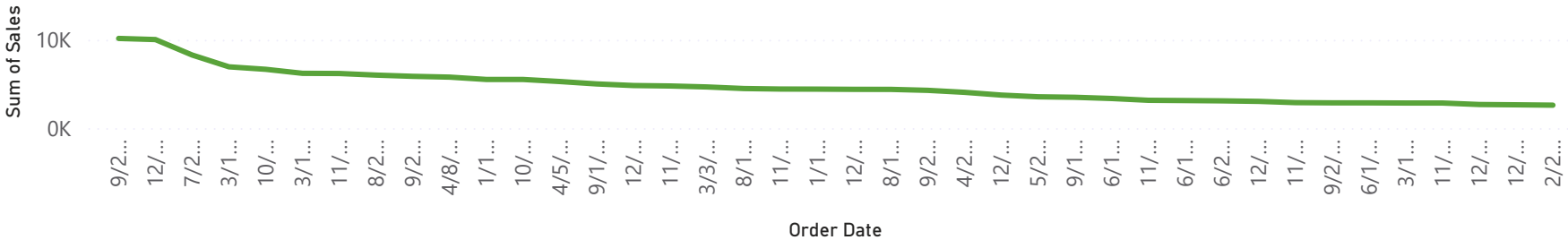
122.49K

Sum of Profit

192.16

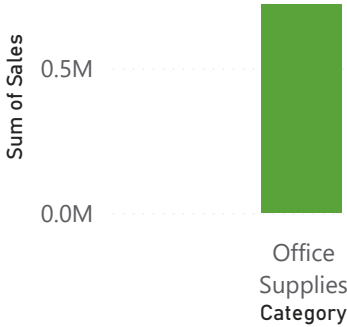
Avg Order Value

Sales Trend Overtime

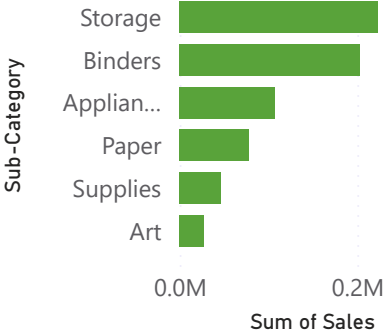


Apply Filters

Sum of Sales by Category



Sum of Sales by Sub-Category



State



Order Date

- ☐ 1/1/2017
- ☐ 1/10/2014
- ☐ 1/11/2016

Segment

- ☐ Consumer
- ☐ Corporate
- ☐ Home Office

Region

- ☐ Central
- ☐ East
- ☐ South

Category

- ☐ Furniture
- ☒ Office Sup...