



Digital Portfolio



STUDENT NAME: Aswini S
REGISTER NO AND NMID: astvu24924924u09002
DEPARTMENT: BCA
COLLEGE: SSS COLLEGE FOR WOMEN IN ARNI,
THIRUVALLUVAR UNIVERSITY



PROJECT TITLE

- *The student Digital Portfolio is a personal web-based platform created to showcase my **skills, achievements, and projects** . It is developed using basic web technologies: **HTML, CSS, and JavaScript**. The portfolio reflects my identity as a **Computer Science student**.*

AGEND

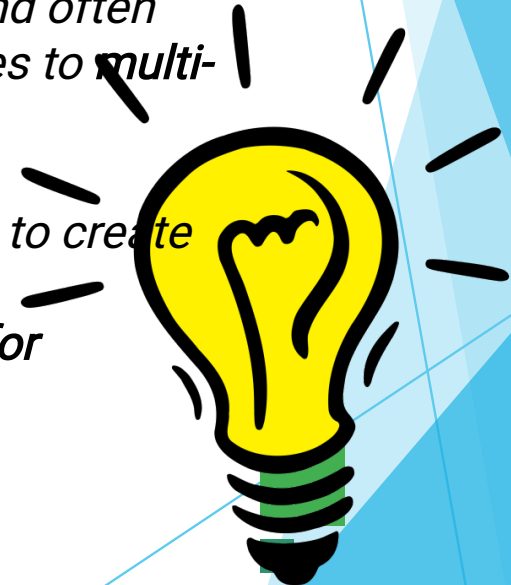
A

- 1.Problem Statement
- 2.Project Overview
- 3.End Users
- 4.Tools and Technologies
- 5.Portfolio design and Layout
- 6.Features and Functionality
- 7.Results and Screenshots
- 8.Conclusion
- 9.Github Link



PROBLEM STATEMENT

- ❖ *In today's digital age, individuals—especially students and athletes—often struggle to present their **skills, achievements, and career highlights** in a structured, accessible, and professional format. Traditional resumes or paper portfolios are **limited, static**, and often fail to showcase one's full potential, especially when it comes to **multi-disciplinary profiles**.*
- ❖ *There is a need for a digital platform that allows individuals to create a personal brand, highlight both **academic and extracurricular achievements**, and provide contact options for opportunities in employment, sports, or collaboration.*



PROJECT OVERVIEW

- **summary:**

The Online Quiz Application is a web-based platform built with HTML, CSS, and JavaScript. It allows users to take quizzes and receive instant feedback. The project demonstrates basic front-end skills like navigation, form handling, and interactive design.

- **What your portfolio contain(Home,About me,project,skills,contact).**

- **Main idea:**

showcase personal achievement,skills and project.



WHO ARE THE END USERS?

- ❑ **Recruiters and Employers:**

Why they use it: To assess your technical skills, personal qualities, and achievements before offering a job or internship.

What they look for: Skills section, education, personal introduction, and overall presentation

- ❑ **General Public / Online Visitors:**

Anyone curious to know more about my profile.

Can reach out through the contact form for queries or opportunities.

- ❑ **Students – Attempt quizzes, get scores**

Admins – Manage quiz content

Visitors (optional) – Preview or demo access

TOOLS AND TECHNIQUES



- ✓ **HTML (Hyper Text Markup Language):**
Used to structure the content of the webpage.
- ✓ **CSS (Cascading Style Sheets):**
Used to style the webpage (colors, layout, fonts, spacing, responsiveness).
- ✓ **JavaScript (Basic):**
.Used for:
 - .Navigation between sections*
 - .Handling form submission*
 - .Showing success messages*

POTFOLIO DESIGN AND LAYOUT

- **Header Section:**

- .Displays your name, profile photo, and professional tagline.*
- .Uses a center-aligned layout with a colored background for visual impact.*
- . Profile picture is styled to be circular using:*

- **Navigation Bar (Navbar):**

- .Horizontal menu with links: About Me, Projects, Contact.*
- .Implemented using Flexbox (`display: flex; justify-content: center;`) for alignment.*
- .Color-coded: dark background (#333) and hover effect (#990073).*

- **Main Content Area (Container):**

- .Uses `<section>` elements for different pages (Home ,About ,skills, Projects, Contact).*
- .Only one section is visible at a time, toggled by JavaScript function `show Section(id)` the using visual studio code.*

- **About Me Section**
Split into two subsections:
 - .Personal introduction*
 - .Skills listing (structured with <p> tags)*
- **Projects Section**
 - .Each project is placed inside a .project div:*
 - .Background: white Border & shadow: creates a card-like appearance*
 - .Rounded corners using:*
- **Contact Section**
Clean layout with:
 - .Input fields and text area stacked using flex-direction*
 - .column A submit button styled with hover effects*
- **Footer:**
 - .Simple, center-aligned footer with consistent brand color.*
- **Response layout is desktop view**

FEATURES AND FUNCTIONALITY

Features:

❖ ***Responsive Design:***

The portfolio is optimized for various devices and screen sizes.

❖ ***Project Showcase:***

I have a section to display your projects with descriptions.

❖ ***Skills Section:***

I listed your technical skills and proficiencies.

❖ ***About Me:***

A brief bio and introduction to who you are and what you do.

❖ ***Contact Form:***

A way for visitors to get in touch with you.

Functionality:

- ***Navigation Menu:***

A functional navigation menu to switch between sections.

- ***Section Display:***

Sections are displayed and hidden dynamically using JavaScript.

- ***Form Submission:***

The contact form submits successfully and displays a confirmation message.

- ***Smooth User Experience:***

The portfolio provides a smooth and engaging user experience.

Additional Features:

- ***Image Display:***

I included images in your portfolio.

- ***Footer:***

A footer with copyright information.

RESULTS AND SCREENSHOTS

Result:

Developed a responsive portfolio to showcase student skills and projects. Professional layout with easy navigation.



Supports resume download and contact options. Screenshots:
Home Page (Introduction)
About Me (Details & Background)
Skills Section
Projects Showcase
Achievements



CONCLUSION

- ✓ *My digital portfolio effectively showcases your skills and experience in web development, with a clean design and functional features. By highlighting your projects, skills, and contact information, you've created a valuable resource for potential employers or collaborators. With some minor enhancements, your portfolio can continue to grow and showcase your expertise in the field.*
- ✓ *This portfolio showcases my journey, achievements, and dedication in both sports and technology, reflecting my passion for growth and excellence.*