



Match Statistics

試合のスタッツ / Statistiques du match

Match 11

JPN vs CAN
3 1

Match Duration: 2h 17min


| Team | Sets | 1 | 2 | 3 | 4 | Total |
|------|--------------|-------|-------|-------|-------|---------|
| JPN | 3 | 23 | 25 | 25 | 25 | 98 |
| CAN | 1 | 25 | 23 | 23 | 20 | 91 |
| | Playing Time | 29min | 32min | 32min | 35min | 2h 8min |


1st Referee: RAPISARDA Daniele (ITA)


2nd Referee: ROLF Pati (USA)

Challenge Referee: BOUDAYA Taoufik (TUN)

JPN - Japan

| Scoring Attack | Rk | No. | Name | Points | Errors | In-Play | Total Attempts | Eff. % |
|--|-------------|-----|-------------------|--------|--------|---------|----------------|--------|
|  | 1 | 11 | NISHIDA Yuji | 21 | 3 | 10 | 34 | 52.94 |
| | 2 | 14 | ISHIKAWA Yuki | 22 | 4 | 14 | 40 | 45.00 |
| | 3 | 21 | TAKAHASHI Ran | 10 | 6 | 7 | 23 | 17.39 |
| | | 6 | YAMAUCHI Akihiro | 5 | - | 5 | 10 | |
| | | 2 | ONODERA Taishi | 6 | 1 | 2 | 9 | |
| | | 12 | SEKITA Masahiro | 2 | - | 1 | 3 | |
| | | 17 | TAKANASHI Kenta | 1 | 1 | - | 2 | |
| | | 1 | SHIMIZU Kunihiro | - | - | - | - | |
| | | 3 | FUJII Naonobu | - | - | - | - | |
| | | 15 | RI Haku | - | - | - | - | |
| | | 19 | OTSUKA Tatsunori | - | - | - | - | |
| | | 20 | YAMAMOTO Tomohiro | - | - | - | - | |
| Limit 15.00% | Team Totals | | | 67 | 15 | 39 | 121 | 42.98 |

| Scoring Block | Rk | No. | Name | Points | Errors | In-Play | Total Attempts | Avg. by Set |
|--|-------------|-----|-------------------|--------|--------|---------|----------------|-------------|
|  | 1 | 2 | ONODERA Taishi | 3 | 7 | 7 | 17 | 0.75 |
| | 2 | 14 | ISHIKAWA Yuki | - | 3 | 5 | 8 | 0.00 |
| | 2 | 6 | YAMAUCHI Akihiro | - | 4 | 4 | 8 | 0.00 |
| | 2 | 12 | SEKITA Masahiro | - | 1 | 6 | 7 | 0.00 |
| | 2 | 11 | NISHIDA Yuji | - | 4 | 2 | 6 | 0.00 |
| | 2 | 21 | TAKAHASHI Ran | - | 4 | 1 | 5 | 0.00 |
| | | 1 | SHIMIZU Kunihiro | - | - | - | - | |
| | | 3 | FUJII Naonobu | - | - | - | - | |
| | | 15 | RI Haku | - | - | - | - | |
| | | 17 | TAKANASHI Kenta | - | - | - | - | |
| | | 19 | OTSUKA Tatsunori | - | - | - | - | |
| | | 20 | YAMAMOTO Tomohiro | - | - | - | - | |
| | Team Totals | | | 3 | 23 | 25 | 51 | 0.75 |

| Scoring Service | Rk | No. | Name | Points | Errors | In-Play | Total Attempts | Avg. by Set |
|--|-------------|-----|-------------------|--------|--------|---------|----------------|-------------|
|  | 1 | 11 | NISHIDA Yuji | 2 | 5 | 10 | 17 | 0.50 |
| | 2 | 6 | YAMAUCHI Akihiro | 1 | 2 | 20 | 23 | 0.25 |
| | 3 | 21 | TAKAHASHI Ran | - | 3 | 16 | 19 | 0.00 |
| | 3 | 2 | ONODERA Taishi | - | 5 | 8 | 13 | 0.00 |
| | 3 | 12 | SEKITA Masahiro | - | 3 | 9 | 12 | 0.00 |
| | 3 | 14 | ISHIKAWA Yuki | - | 4 | 8 | 12 | 0.00 |
| | 3 | 15 | RI Haku | - | - | 1 | 1 | 0.00 |
| | | 1 | SHIMIZU Kunihiro | - | - | - | - | |
| | | 3 | FUJII Naonobu | - | - | - | - | |
| | | 17 | TAKANASHI Kenta | - | - | - | - | |
| | | 19 | OTSUKA Tatsunori | - | - | - | - | |
| | | 20 | YAMAMOTO Tomohiro | - | - | - | - | |
| | Team Totals | | | 3 | 22 | 72 | 97 | 0.75 |

| Team | Opponent Errors & Team Errors | 25 |
|------|-------------------------------|----|
|------|-------------------------------|----|



Match Statistics

試合のスタッツ / Statistiques du match

Match 11

JPN vs CAN
3 1

Match Duration: 2h 17min

| Team | Sets | 1 | 2 | 3 | 4 | Total |
|--------------|------|-------|-------|-------|-------|---------|
| JPN | 3 | 23 | 25 | 25 | 25 | 98 |
| CAN | 1 | 25 | 23 | 23 | 20 | 91 |
| Playing Time | | 29min | 32min | 32min | 35min | 2h 8min |

1st Referee: RAPISARDA Daniele (ITA)

2nd Referee: ROLF Pati (USA)

Challenge Referee: BOUDAYA Taoufik (TUN)

JPN - Japan

| Non-Scoring Dig |
|--|
|  |

| Rk | No. | Name | Excellents | Errors | In-Play | Total Attempts | Avg. by Set |
|-------------|-----|-------------------|------------|--------|---------|----------------|-------------|
| 1 | 20 | YAMAMOTO Tomohiro | 10 | 8 | 4 | 22 | 2.50 |
| 2 | 21 | TAKAHASHI Ran | 9 | 7 | - | 16 | 2.25 |
| 3 | 11 | NISHIDA Yuji | 4 | 1 | 2 | 7 | 1.00 |
| 4 | 14 | ISHIKAWA Yuki | 3 | 6 | 2 | 11 | 0.75 |
| 5 | 12 | SEKITA Masahiro | 1 | 4 | 4 | 9 | 0.25 |
| 5 | 2 | ONODERA Taishi | 1 | 2 | 1 | 4 | 0.25 |
| 5 | 6 | YAMAUCHI Akihiro | 1 | 1 | 1 | 3 | 0.25 |
| 8 | 15 | RI Haku | - | 1 | - | 1 | 0.00 |
| | 1 | SHIMIZU Kunihiro | - | - | - | - | - |
| | 3 | FUJII Naonobu | - | - | - | - | - |
| | 17 | TAKANASHI Kenta | - | - | - | - | - |
| | 19 | OTSUKA Tatsunori | - | - | - | - | - |
| Team Totals | | | 29 | 30 | 14 | 73 | 7.25 |

| Non-Scoring Set |
|--|
|  |

| Rk | No. | Name | Excellents | Errors | In-Play | Total Attempts | Avg. by Set |
|-------------|-----|-------------------|------------|--------|---------|----------------|-------------|
| 1 | 12 | SEKITA Masahiro | 55 | 1 | 39 | 95 | 13.75 |
| 2 | 14 | ISHIKAWA Yuki | 7 | - | 3 | 10 | 1.75 |
| 3 | 21 | TAKAHASHI Ran | 2 | - | 1 | 3 | 0.50 |
| 4 | 20 | YAMAMOTO Tomohiro | - | - | 2 | 2 | 0.00 |
| 4 | 11 | NISHIDA Yuji | - | - | 1 | 1 | 0.00 |
| | 1 | SHIMIZU Kunihiro | - | - | - | - | - |
| | 2 | ONODERA Taishi | - | - | - | - | - |
| | 3 | FUJII Naonobu | - | - | - | - | - |
| | 6 | YAMAUCHI Akihiro | - | - | - | - | - |
| | 15 | RI Haku | - | - | - | - | - |
| | 17 | TAKANASHI Kenta | - | - | - | - | - |
| | 19 | OTSUKA Tatsunori | - | - | - | - | - |
| Team Totals | | | 64 | 1 | 46 | 111 | 16.00 |

| Non-Scoring Reception |
|--|
|  |
| Limit 25.00% |

| Rk | No. | Name | Excellents | Errors | In-Play | Total Attempts | Succ. % |
|-------------|-----|-------------------|------------|--------|---------|----------------|---------|
| 1 | 21 | TAKAHASHI Ran | 13 | - | 11 | 24 | 54.17 |
| 2 | 14 | ISHIKAWA Yuki | 11 | 1 | 13 | 25 | 44.00 |
| | 20 | YAMAMOTO Tomohiro | 14 | - | 4 | 18 | - |
| | 2 | ONODERA Taishi | 1 | 1 | 2 | 4 | - |
| | 11 | NISHIDA Yuji | 2 | - | 1 | 3 | - |
| | 12 | SEKITA Masahiro | - | - | 1 | 1 | - |
| | 17 | TAKANASHI Kenta | 1 | - | - | 1 | - |
| | 1 | SHIMIZU Kunihiro | - | - | - | - | - |
| | 3 | FUJII Naonobu | - | - | - | - | - |
| | 6 | YAMAUCHI Akihiro | - | - | - | - | - |
| | 15 | RI Haku | - | - | - | - | - |
| | 19 | OTSUKA Tatsunori | - | - | - | - | - |
| Team Totals | | | 42 | 2 | 32 | 76 | 55.26 |



Match Statistics

試合のスタッツ / Statistiques du match

Match 11

JPN vs CAN
3 1

Match Duration: 2h 17min


| Team | Sets | 1 | 2 | 3 | 4 | Total |
|--------------|------|-------|-------|-------|-------|---------|
| JPN | 3 | 23 | 25 | 25 | 25 | 98 |
| CAN | 1 | 25 | 23 | 23 | 20 | 91 |
| Playing Time | | 29min | 32min | 32min | 35min | 2h 8min |

1st Referee: RAPISARDA Daniele (ITA)

2nd Referee: ROLF Pati (USA)

Challenge Referee: BOUDAYA Taoufik (TUN)


CAN - Canada

| Scoring Attack |
|--|
|  |
| Limit 15.00% |

| Rk | No. | Name | Points | Errors | In-Play | Total Attempts | Eff. % |
|-------------|-----|----------------------|--------|--------|---------|----------------|--------|
| 1 | 2 | PERRIN John Gordon | 20 | 2 | 9 | 31 | 58.06 |
| 2 | 4 | HOAG Nicholas | 7 | 3 | 7 | 17 | 23.53 |
| 3 | 13 | VERNON-EVANS Sharone | 10 | 5 | 7 | 22 | 22.73 |
| 4 | 7 | MAAR Stephen Timothy | 6 | 5 | 7 | 18 | 5.56 |
| | 12 | van BERKEL Lucas | 6 | 1 | 2 | 9 | |
| | 17 | VIGRASS Graham | 3 | - | 1 | 4 | |
| | 20 | SZWARC Arthur | - | 1 | 3 | 4 | |
| | 9 | BLANKENAU Jay | 1 | - | - | 1 | |
| | 1 | SANDERS Tyler | - | - | - | - | |
| | 3 | MARSHALL Steven | - | - | - | - | |
| | 10 | SCLATER Ryan Joseph | - | - | - | - | |
| | 19 | BANN Blair Cameron | - | - | - | - | |
| Team Totals | | | 53 | 17 | 36 | 106 | 33.96 |

| Scoring Block |
|--|
|  |

| Rk | No. | Name | Points | Errors | In-Play | Total Attempts | Avg. by Set |
|-------------|-----|----------------------|--------|--------|---------|----------------|-------------|
| 1 | 13 | VERNON-EVANS Sharone | 2 | 5 | 3 | 10 | 0.50 |
| 1 | 9 | BLANKENAU Jay | 2 | 4 | - | 6 | 0.50 |
| 3 | 12 | van BERKEL Lucas | 1 | 6 | 8 | 15 | 0.25 |
| 3 | 2 | PERRIN John Gordon | 1 | 6 | 2 | 9 | 0.25 |
| 5 | 17 | VIGRASS Graham | - | 4 | 2 | 6 | 0.00 |
| 5 | 4 | HOAG Nicholas | - | 2 | 3 | 5 | 0.00 |
| 5 | 20 | SZWARC Arthur | - | 3 | 2 | 5 | 0.00 |
| 5 | 7 | MAAR Stephen Timothy | - | 1 | 1 | 2 | 0.00 |
| | 1 | SANDERS Tyler | - | - | - | - | |
| | 3 | MARSHALL Steven | - | - | - | - | |
| | 10 | SCLATER Ryan Joseph | - | - | - | - | |
| | 19 | BANN Blair Cameron | - | - | - | - | |
| Team Totals | | | 6 | 31 | 21 | 58 | 1.50 |

| Scoring Service |
|--|
|  |

| Rk | No. | Name | Points | Errors | In-Play | Total Attempts | Avg. by Set |
|-------------|-----|----------------------|--------|--------|---------|----------------|-------------|
| 1 | 2 | PERRIN John Gordon | 1 | - | 16 | 17 | 0.25 |
| 1 | 1 | SANDERS Tyler | 1 | - | 9 | 10 | 0.25 |
| 3 | 13 | VERNON-EVANS Sharone | - | 4 | 10 | 14 | 0.00 |
| 3 | 4 | HOAG Nicholas | - | 2 | 8 | 10 | 0.00 |
| 3 | 17 | VIGRASS Graham | - | 2 | 7 | 9 | 0.00 |
| 3 | 12 | van BERKEL Lucas | - | 1 | 7 | 8 | 0.00 |
| 3 | 20 | SZWARC Arthur | - | 3 | 5 | 8 | 0.00 |
| 3 | 7 | MAAR Stephen Timothy | - | 2 | 5 | 7 | 0.00 |
| 3 | 9 | BLANKENAU Jay | - | - | 6 | 6 | 0.00 |
| 3 | 10 | SCLATER Ryan Joseph | - | 1 | 2 | 3 | 0.00 |
| | 3 | MARSHALL Steven | - | - | - | - | |
| | 19 | BANN Blair Cameron | - | - | - | - | |
| Team Totals | | | 2 | 15 | 75 | 92 | 0.50 |

| Team |
|------|
|------|

| Opponent Errors & Team Errors | 30 |
|-------------------------------|----|
|-------------------------------|----|



Match Statistics

試合のスタッツ / Statistiques du match

Match 11

JPN vs CAN
3 1

Match Duration: 2h 17min


| Team | Sets | 1 | 2 | 3 | 4 | Total |
|------|--------------|-------|-------|-------|-------|---------|
| JPN | 3 | 23 | 25 | 25 | 25 | 98 |
| CAN | 1 | 25 | 23 | 23 | 20 | 91 |
| | Playing Time | 29min | 32min | 32min | 35min | 2h 8min |

1st Referee: RAPISARDA Daniele (ITA)


2nd Referee: ROLF Pati (USA)

Challenge Referee: BOUDAYA Taoufik (TUN)


CAN - Canada

| Non-Scoring Dig |
|--|
|  |

| Rk | No. | Name | Excellents | Errors | In-Play | Total Attempts | Avg. by Set |
|-------------|-----|----------------------|------------|--------|---------|----------------|-------------|
| 1 | 19 | BANN Blair Cameron | 10 | 14 | 4 | 28 | 2.50 |
| 2 | 4 | HOAG Nicholas | 7 | 3 | - | 10 | 1.75 |
| 3 | 9 | BLANKENAU Jay | 4 | 2 | - | 6 | 1.00 |
| 4 | 13 | VERNON-EVANS Sharone | 2 | 4 | 2 | 8 | 0.50 |
| 4 | 2 | PERRIN John Gordon | 2 | 4 | 1 | 7 | 0.50 |
| 6 | 7 | MAAR Stephen Timothy | 1 | 5 | - | 6 | 0.25 |
| 6 | 1 | SANDERS Tyler | 1 | 2 | 2 | 5 | 0.25 |
| 6 | 12 | van BERKEL Lucas | 1 | 1 | - | 2 | 0.25 |
| 6 | 10 | SCLATER Ryan Joseph | 1 | - | - | 1 | 0.25 |
| 10 | 20 | SZWARC Arthur | - | 1 | - | 1 | 0.00 |
| | 3 | MARSHALL Steven | - | - | - | - | - |
| | 17 | VIGRASS Graham | - | - | - | - | - |
| Team Totals | | | 29 | 36 | 9 | 74 | 7.25 |

| Non-Scoring Set |
|--|
|  |

| Rk | No. | Name | Excellents | Errors | In-Play | Total Attempts | Avg. by Set |
|-------------|-----|----------------------|------------|--------|---------|----------------|-------------|
| 1 | 1 | SANDERS Tyler | 25 | - | 21 | 46 | 6.25 |
| 2 | 9 | BLANKENAU Jay | 18 | 1 | 19 | 38 | 4.50 |
| 3 | 19 | BANN Blair Cameron | 4 | - | 4 | 8 | 1.00 |
| 4 | 2 | PERRIN John Gordon | 1 | - | 3 | 4 | 0.25 |
| 4 | 7 | MAAR Stephen Timothy | 1 | - | 2 | 3 | 0.25 |
| 4 | 13 | VERNON-EVANS Sharone | 1 | - | 1 | 2 | 0.25 |
| 4 | 20 | SZWARC Arthur | 1 | - | 1 | 2 | 0.25 |
| 4 | 4 | HOAG Nicholas | 1 | - | - | 1 | 0.25 |
| 4 | 17 | VIGRASS Graham | 1 | - | - | 1 | 0.25 |
| 10 | 12 | van BERKEL Lucas | - | - | 1 | 1 | 0.00 |
| | 3 | MARSHALL Steven | - | - | - | - | - |
| | 10 | SCLATER Ryan Joseph | - | - | - | - | - |
| Team Totals | | | 53 | 1 | 52 | 106 | 13.25 |

| Non-Scoring Reception |
|--|
|  |
| Limit 25.00% |

| Rk | No. | Name | Excellents | Errors | In-Play | Total Attempts | Succ. % |
|-------------|-----|----------------------|------------|--------|---------|----------------|---------|
| 1 | 2 | PERRIN John Gordon | 12 | 2 | 11 | 25 | 48.00 |
| | 7 | MAAR Stephen Timothy | 14 | - | 3 | 17 | |
| | 19 | BANN Blair Cameron | 9 | 1 | 5 | 15 | |
| | 4 | HOAG Nicholas | 7 | - | 7 | 14 | |
| | 9 | BLANKENAU Jay | 1 | - | - | 1 | |
| | 12 | van BERKEL Lucas | 1 | - | - | 1 | |
| | 17 | VIGRASS Graham | 1 | - | - | 1 | |
| | 1 | SANDERS Tyler | - | - | - | - | |
| | 3 | MARSHALL Steven | - | - | - | - | |
| | 10 | SCLATER Ryan Joseph | - | - | - | - | |
| | 13 | VERNON-EVANS Sharone | - | - | - | - | |
| | 20 | SZWARC Arthur | - | - | - | - | |
| Team Totals | | | 45 | 3 | 26 | 74 | 60.81 |