

Credit Card Transaction Report

Q4

Q3

Q2

Q1

Week_Start_Date

All

Revenue

55M

Interest

7.84M

Tran Amount

45M

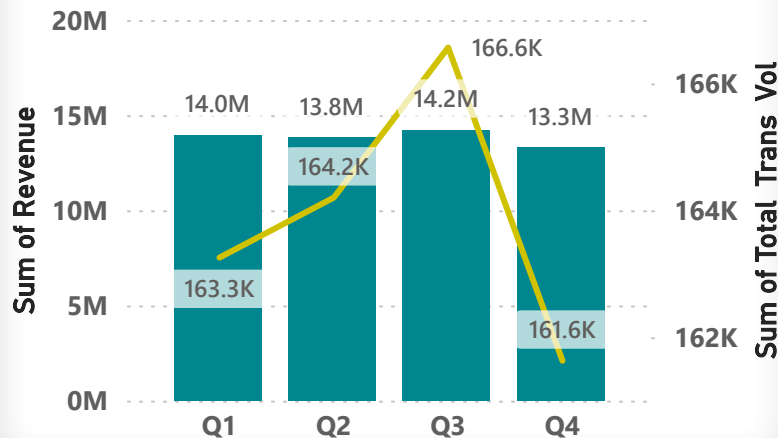
Tran Count

656K

Card_Category	Sum of Revenue	Sum of Total_Trans_Amt	Sum of Interest_Earned
Blue	4,61,39,398	36957875	64,95,888
Gold	24,54,072	2024078	3,73,784
Platinum	11,35,608	953314	1,61,629
Silver	55,86,332	4586746	8,12,081
Total	5,53,15,410	44522013	78,43,382

Revenue and Total Trans Count

Sum of Revenue Sum of Total_Trans_Vol



F

M

Silver

Gold

Blue

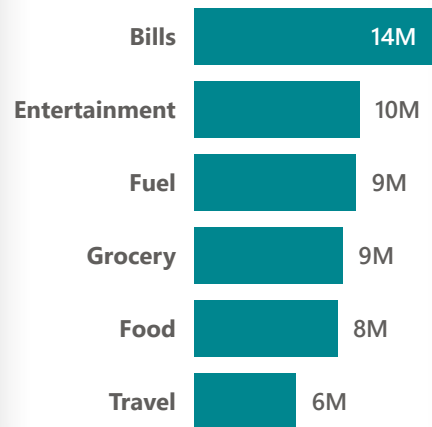
Platinum

Medium

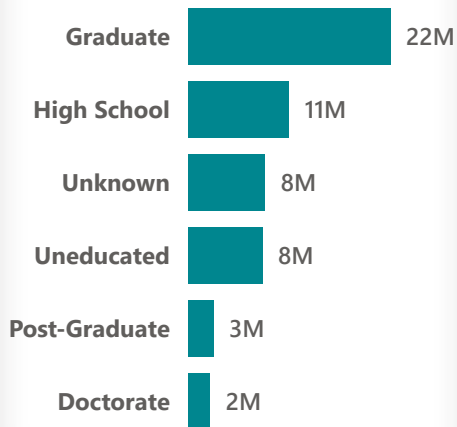
Low

High

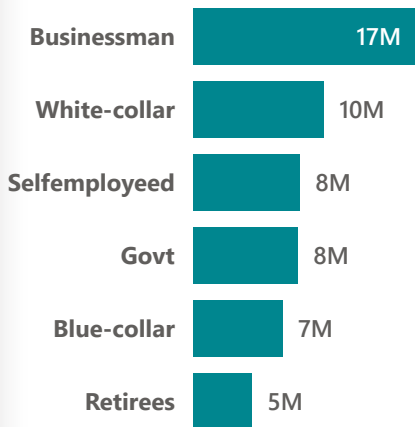
Revenue by Expenditure Type



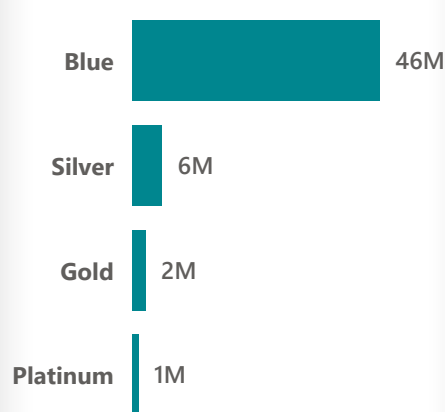
Revenue by Education Level



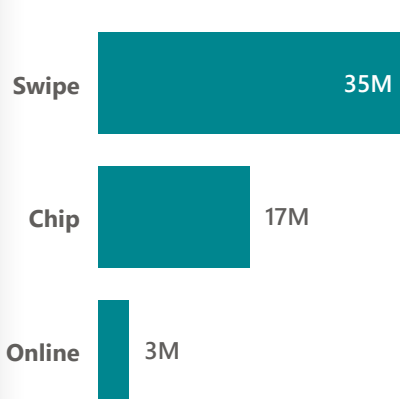
Revenue by Job



Revenue by Card Category



Revenue by Use Chip



Credit Card Customer Report

Q4

Q3

Q2

Q1

Week_Start_Date

All

Revenue

55M

Total Interest

7.84M

Income

576M

CSS

3.19

Silver

Blue

Gold

Platinum

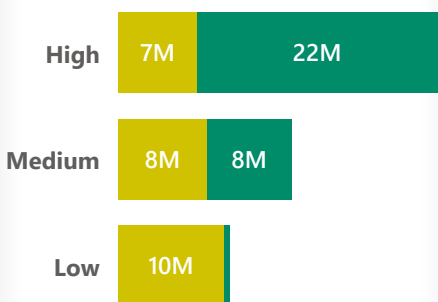
M

30.22M

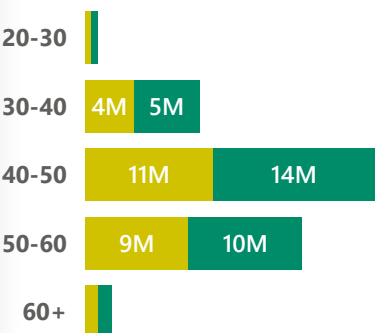
F

25.09M

Revenue by Income Group

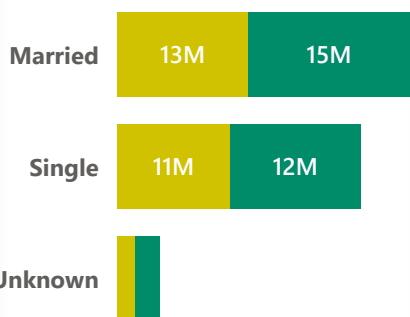


Revenue by Age Group

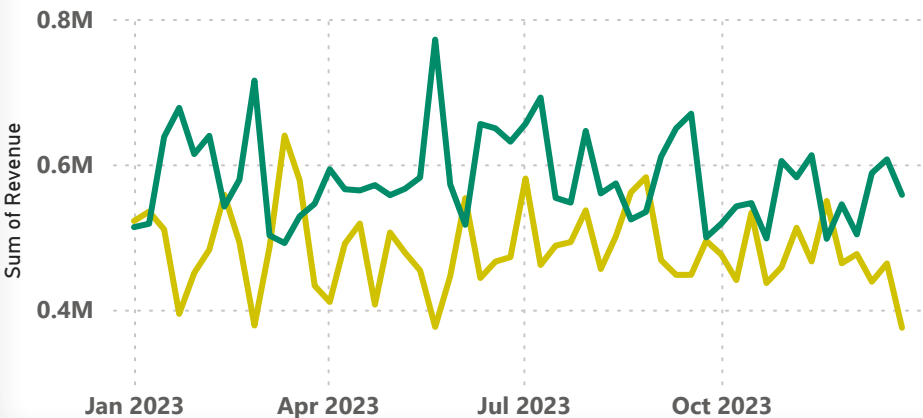


Customer_Job	Sum of Revenue	Sum of Interest_Earned	Sum of Income
Retirees	45,35,184	6,30,359	48675030
Blue-collar	69,04,279	9,52,801	72262158
Selfemployeed	82,61,758	11,19,742	75313288
Govt	81,11,701	11,60,016	88773989
White-collar	1,01,14,656	14,41,074	103930055
Businessman	1,73,87,832	25,39,390	186959919
Total	5,53,15,410	78,43,382	575914439

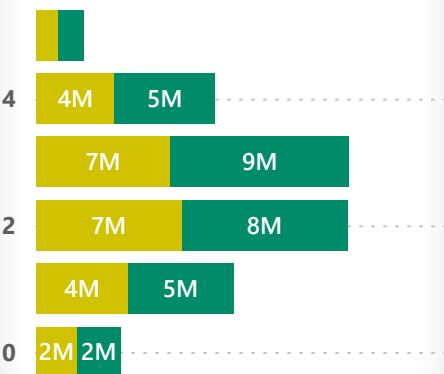
Revenue by Marital Status



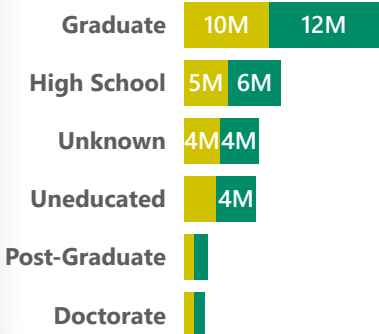
Revenue by Week



Revenue by Dependent Count



Revenue by Education Level



Revenue by State

