

Cucumber Report

06-Jul-2022, 12:19:00 pm

Start : Jul 06, 12:17:16.548 pm

End : Jul 06, 12:18:50.373 pm

Duration : 1 m 33.825 s

Features

Scenarios

Steps

PASSED - 0

FAILED - 1

SKIPPED - 0

PASSED - 0

FAILED - 1

SKIPPED - 0

PASSED - 0

FAILED - 1

SKIPPED - 6







#	Feature Name	T	P	F	S	Duration
1	<u>This feature is to test Radpowerflow</u>	1	0	1	0	1 m 33.825 s

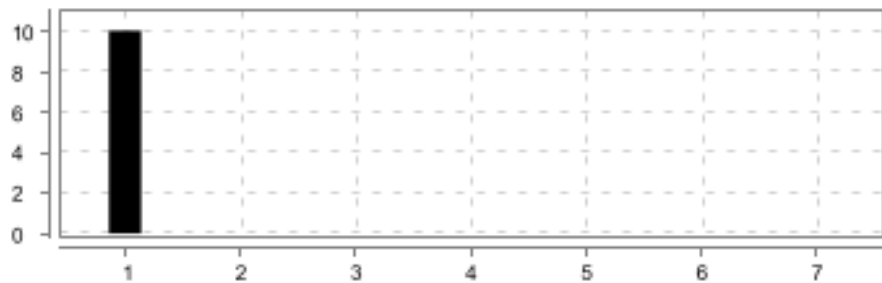



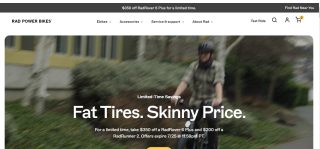
#	Feature Name	Scenario Name	T	P	F	S	Duration
1	<u>This feature is to test Radpowerflow</u>	<u>Star with base model added with accessories</u>	7	0	1	6	1 m 33.800 s

This feature is to test Radpowerflow

FAILED	DURATION - 1 m 33.825 s	Scenarios		Steps	
/ 12:17:16.548 pm // 12:18:50.373 pm /		Total - 1		Total - 7	
		Pass - 0		Pass - 0	
		Fail - 1		Fail - 1	
		Skip - 0		Skip - 6	

Star with base model added with accessories

<div>FAILED</div> <div>DURATION - 1 m 33.800 s</div>			Steps		
/ 12:17:16.573 pm // 12:18:50.373 pm /			Total - 7		
This feature is to test Radpowerflow			Pass - 0		
@StartbaseWithAccessory @Radpowerbike			Fail - 1		
			Skip - 6		

#	Step / Hook Details	Status	Duration
1	When user clicking on Ebikelink and selecting on anybike java.lang.NullPointerException: Cannot invoke "org.openqa.selenium.WebElement.click()" because "this.EbikeLink" is null at pageObject.baseWithAccessoryPageObject.Ebikelinkclick(baseWithAccessoryPageObject.java:109) at stepDefinitions.starBaseWithAccessory.user_clicking_on_ebikelink_and_selecting_on_anybike(starBaseWithAccessory.java:23) at ?user clicking on Ebikelink and selecting on anybike(file:///C:/Users/User/eclipse-workspace/RPB/src/test/resources/Features/RadpowerbikeFlow.feature:17) * Not displayable characters are replaced by '?'.	FAILED	10.038 s
	AFTER_STEP - stepDefinitions.commonStepDef.attachScreenshot(io.cucumber.java.Scenario) error screen 	PASSED	3.820 s
2	And Clicking on Shopnow and CustomizerMyOwn and Clicking on StarwithBase model	SKIPPED	0.004 s
3	Then Clicking on NextStep and select accessories and clicking on Additems	SKIPPED	0.001 s
4	And Clicking on Finshbutton and selectDeliveryOptions	SKIPPED	0.007 s
5	Then Entering postal code and clicks on viewOption	SKIPPED	0.001 s

#	Step / Hook Details	Status	Duration
6	And Select delivery options and clicks on AddToCart button	SKIPPED	0.001 s
7	And clicks on checkout and Enter information and clicks on countine shipping	SKIPPED	0.005 s