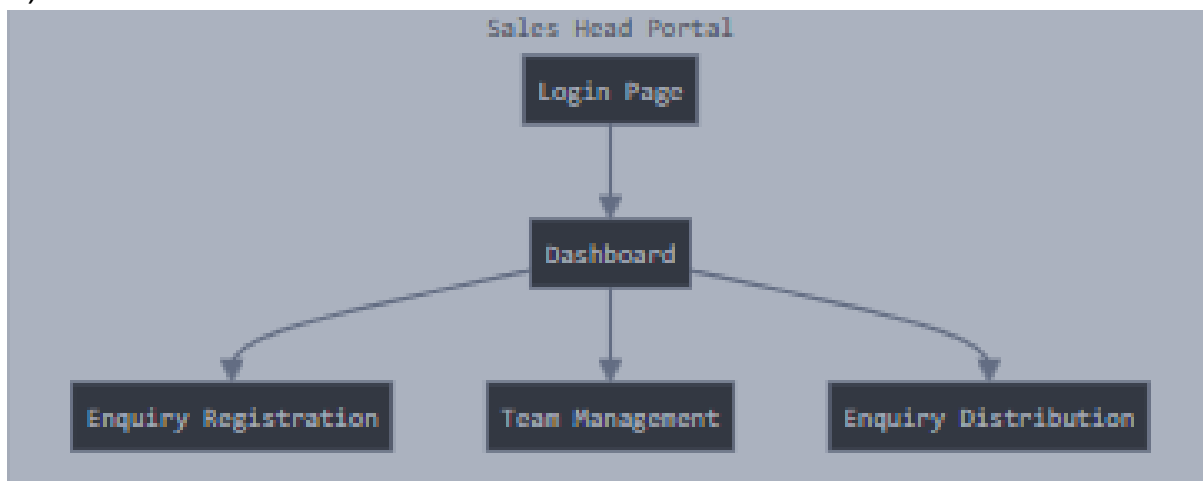


Outline for Automation Software Using MERN

1) Common Pages:

- Landing Page
- Login Page
- Password Reset Page
- Profile Management Page

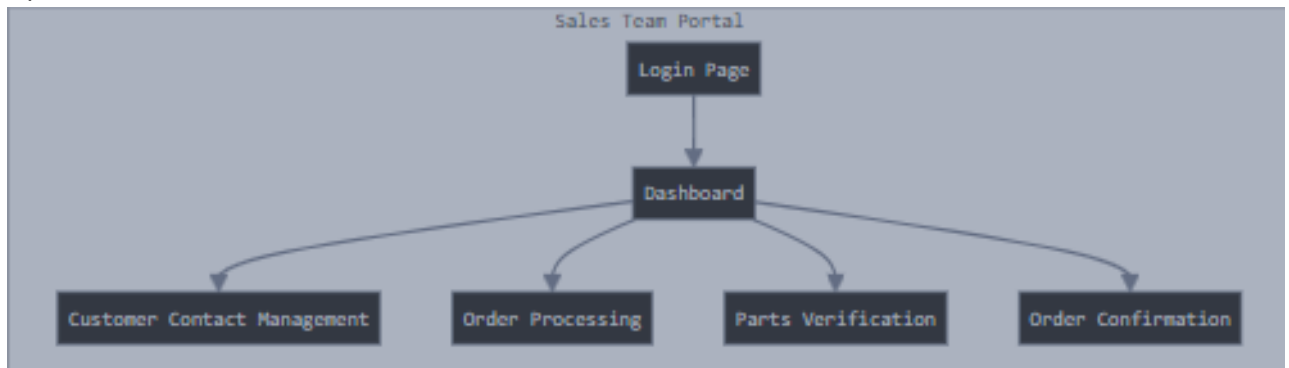
2) Sales Head Portal:



- Dashboard
 - Overview of all enquiries
 - Team performance metrics
- Team Management Page
 - Add/Edit/Delete sales team members
 - Assign roles and permissions
- Enquiry Registration Page
 - New customer enquiry form
 - Enquiry status tracking
- Enquiry Distribution Page

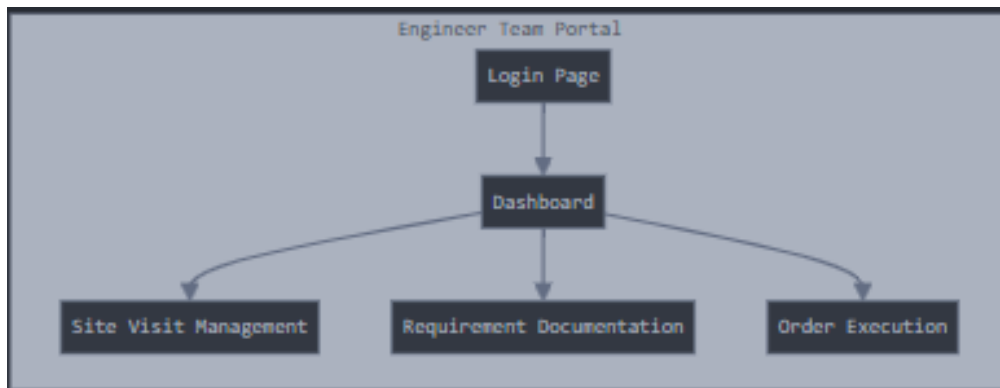
- Assign enquiries to team members
- View team workload

3) Sales Team Portal:



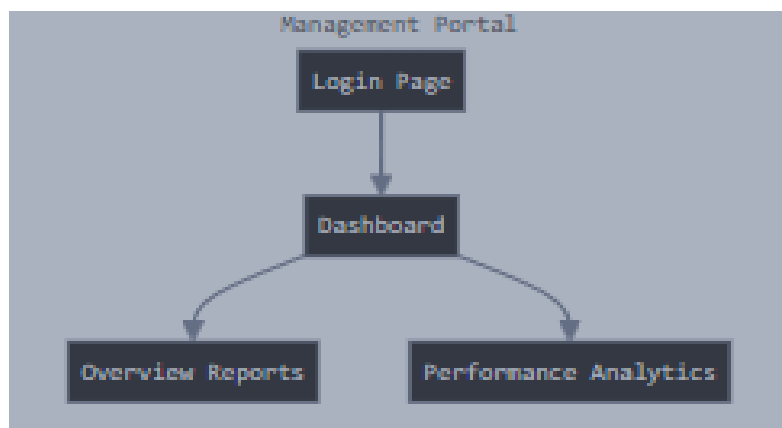
- Dashboard
 - Assigned enquiries
 - Follow-up reminders
- Customer Contact Management Page
 - Customer details
 - Communication history
- Order Processing Page
 - Convert enquiry to order
 - Parts requirement list
- Order Status Page
 - Track order progress
 - Engineer assignment status
- Order Confirmation Page
 - Generate confirmation documents
 - Send to customer

4) Engineer Team Portal:



- Dashboard
 - Assigned site visits
 - Pending requirements
- Site Visit Management Page
 - Schedule visits
 - Upload site photos/documents
- Requirements Documentation Page
 - Technical specifications
 - Parts list
- Order Execution Page
 - Installation/Service checklist
 - Progress updates

5) Management Portal:



- Executive Dashboard
 - Overall business metrics
 - Team performance
- Reports Page
 - Sales analytics

- Service metrics
 - Team efficiency reports
- Order Overview Page
 - All orders status
 - Financial summary

6) Additional Utility Pages:

- Notification Center
- Message/Communication Center
- Document Management System
- Settings Page