

VisionIQ Analysis Report

Master Image: e785f391-726a-42c2-8b44-341e1bf568be_flower1.jpeg



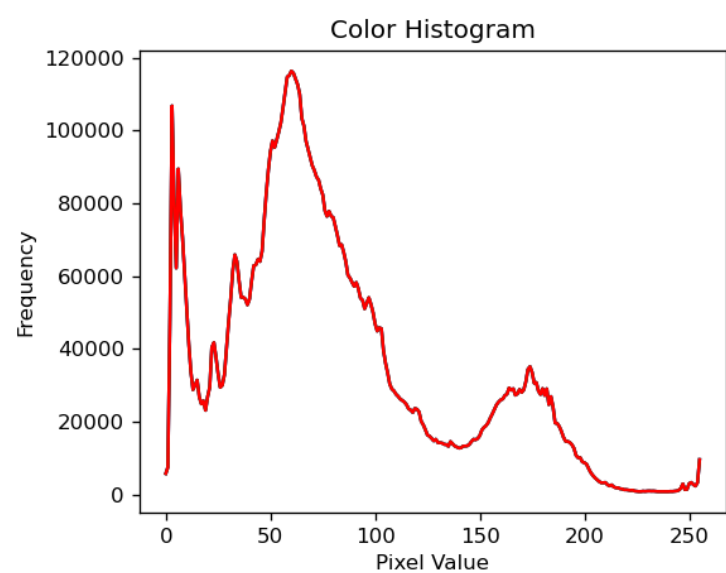
Filename	Similarity %	# Differences
Greyscale1_converted.jpeg	64.99	0
flower2.jpeg	74.84	29

Comparison Images with Differences Highlighted and Unique Visuals:


Greyscale1_converted.jpeg - Differences Highlighted



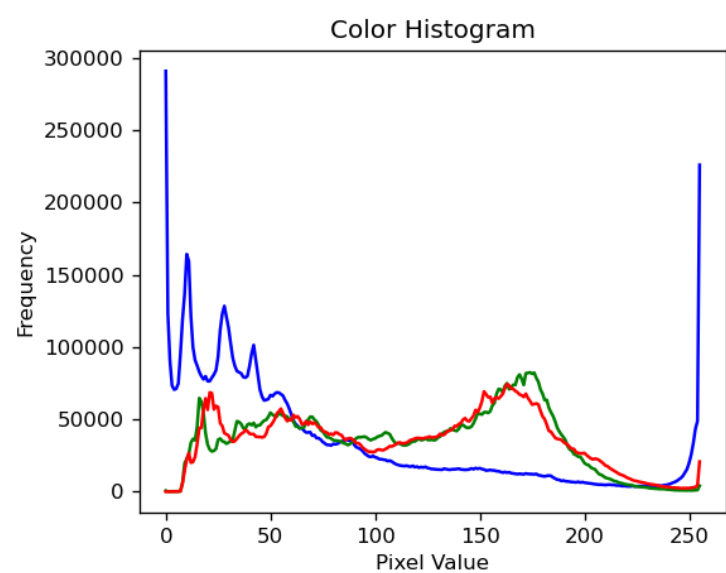
Color Histogram



flower2.jpeg - Differences Highlighted



Color Histogram



Overall Similarity: 69.91%