

# Blinkit

India's Last Minute App

## Filter Panel

Outlet Location Type

All

Outlet Size

All

Item Type

All

\$1.20M

TOTAL SALES



8,523

NO OF ITEMS



3.9

AVERAGE RATINGS



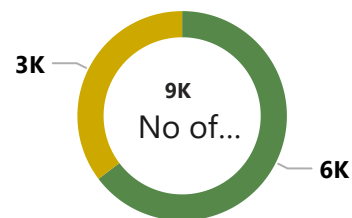
\$141

AVERAGE SALES



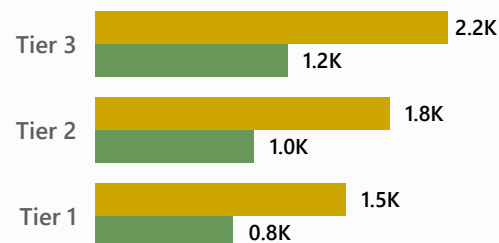
## FAT CONTENT

Low Fat Regular

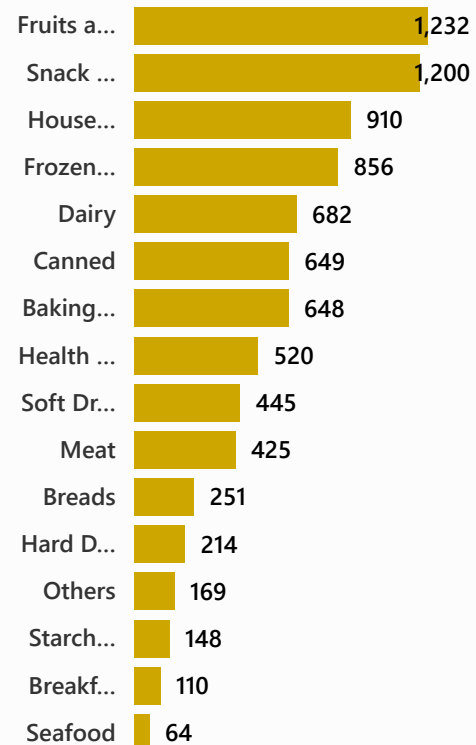


## FAT BY OUTLET

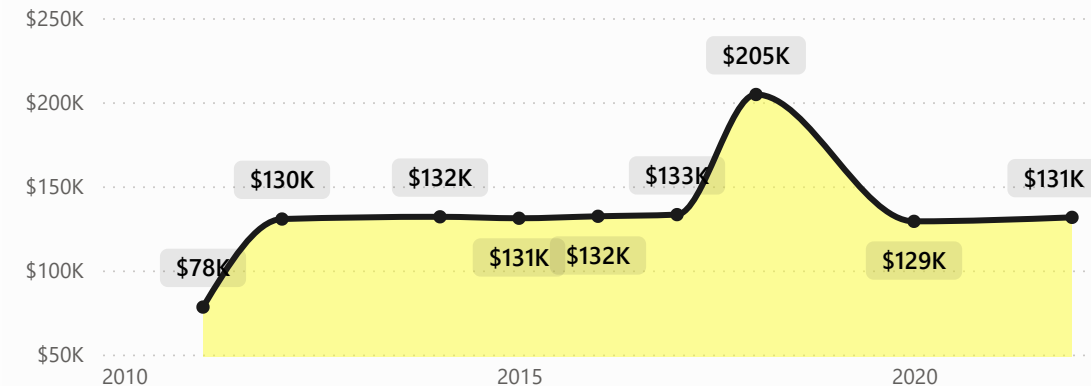
Item Fa... Low Fat Regular



## ITEM TYPE

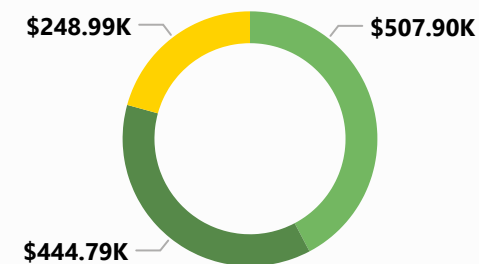


## OUTLET ESTABLISHMENT

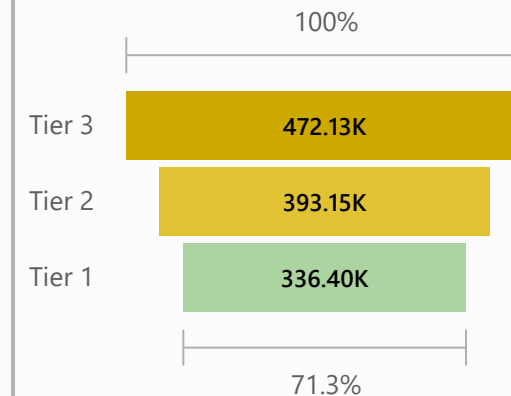


## OUTLET SIZE

Medium Small High



## OUTLET LOCATION



## OUTLET TYPE

Outlet Type	No of Items	Item Visibility	Avg Rating	Avg Sales	Total sales
Supermarket Type1	5,577	338.65	4	\$141.2	\$787.55K
Grocery Store	1,083	113.57	4	\$140.3	\$151.94K
Supermarket Type2	928	56.62	4	\$141.7	\$131.48K
Supermarket Type3	935	54.80	4	\$139.8	\$130.71K