



Total Order

5009

Count of Order ID

Total Product

1862

Count of Product ID

Total Cities

531

Total Quantity

38K

Total Profit

286.40K

Total Sales

2.30M

Date

- ☐ 2014
- ☐ 2015
- ☐ 2016

Region

- ☐ Central
- ☐ East
- ☐ South
- ☐ West

Segment

- ☐ Consumer
- ☐ Corporate
- ☐ Home Office

Ship mode

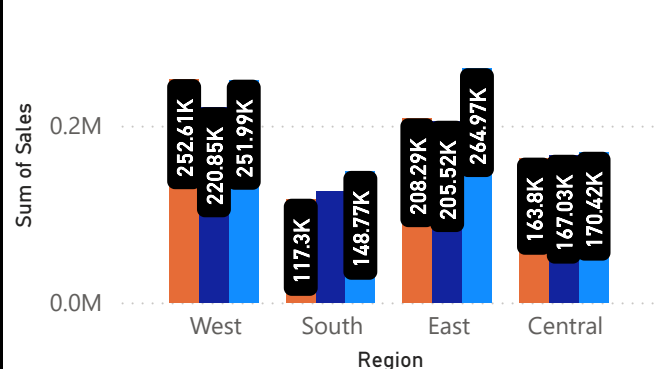
- ☐ First Class
- ☐ Same Day
- ☐ Second Class

Category

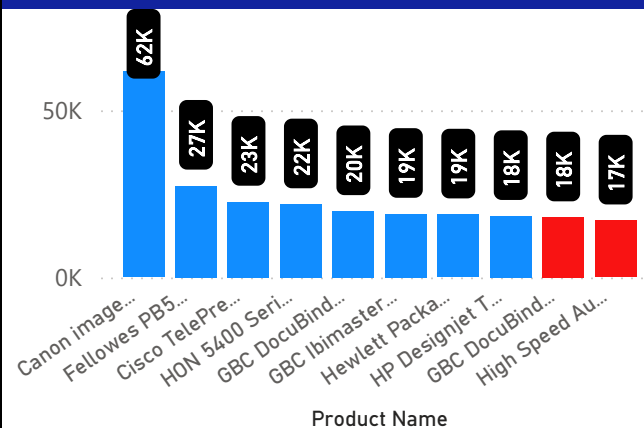
- ☐ Furniture
- ☐ Office Supplies
- ☐ Technology

Sales by Region and Category

Category ● Furniture ● Office Supplies ● Technology

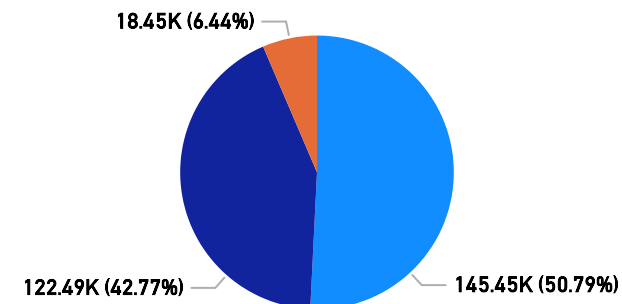


Top 10 Product Sales

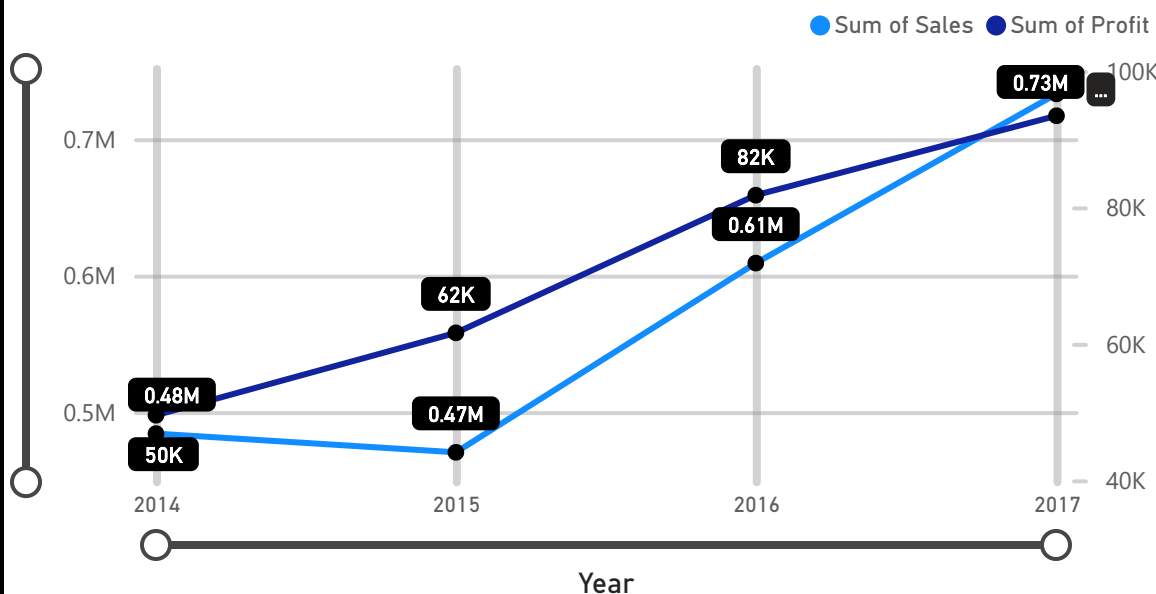


Profit by Category

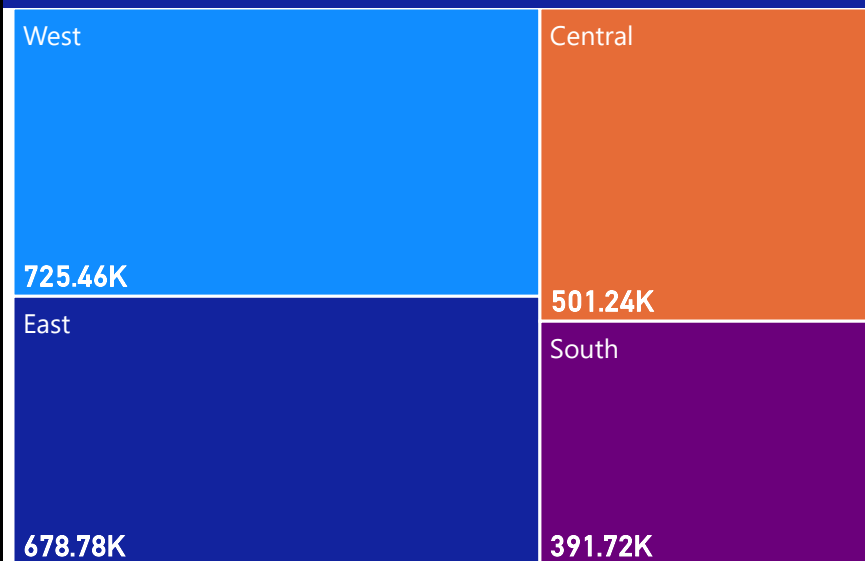
Category ● Technology ● Office Suppli... ● Furniture



Sales and Profit by Date



Sum of Sales by Country and Region



Furniture

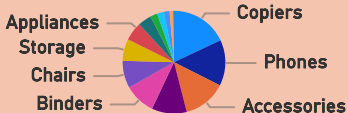
Total Sales

2.30M


Total Profit

286.40K

Profit by Sub-Category



Total Sales by Year



Category	SumSales	TotOrdrs	TotFinOrdrs	Avg	Ratio	Divide	Sum of Quantity	Mult	Sum of Discount	Salesaftrdis
Office Suppl...	7,19,047.03	6026	3742	119.32	192.16	One of the value is Zero	22906	16,47,04,91,314.99	947.80	7,18,099.23
Furniture	7,41,999.80	2121	1764	349.83	420.63	One of the value is Zero	8028	5,95,67,74,356.67	368.89	7,41,630.91
Technology	8,36,154.03	1847	1544	452.71	541.55	One of the value is Zero	6939	5,80,20,72,834.99	244.40	8,35,909.63
Total	22,97,200.86	9994	5009	229.86	458.61	One of the value is Zero	37873	87,00,18,88,182.14	1,561.09	22,95,639.77

Category	SumSales	FurnSales	Furn2k14	Furn2k15	Growth	YOY
Furniture	7,41,999.80	7,41,999.80	1,57,192.85	1,70,518.24	13,325.38	8.48%
Office Suppl...	7,19,047.03					
Technology	8,36,154.03					
Total	22,97,200.86	7,41,999.80	1,57,192.85	1,70,518.24	13,325.38	8.48%