

# Laporan Tugas Besar UTS Pemograman Perangkat Bergerak

Nama Kelompok : FIRESTONE

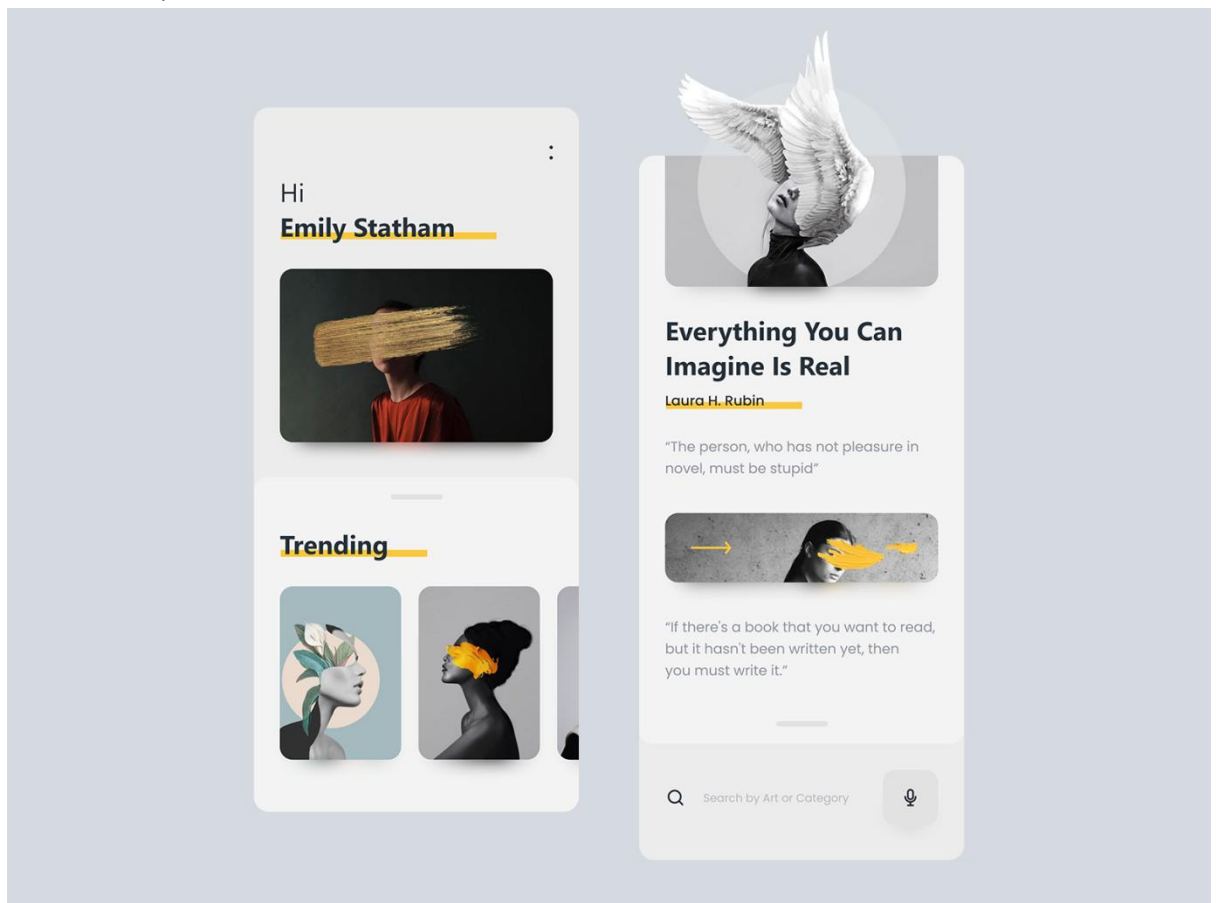
Nama Anggota Kelompok : Satria Wahyu Prayoga – 4311811009

Tania Ngesti Carottama – 4311811005

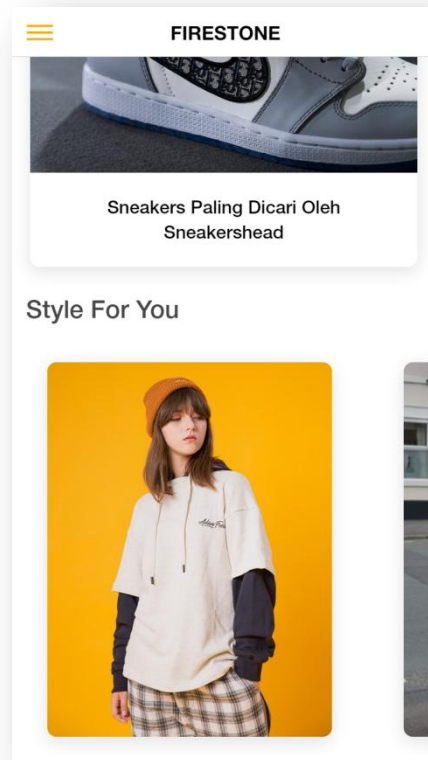
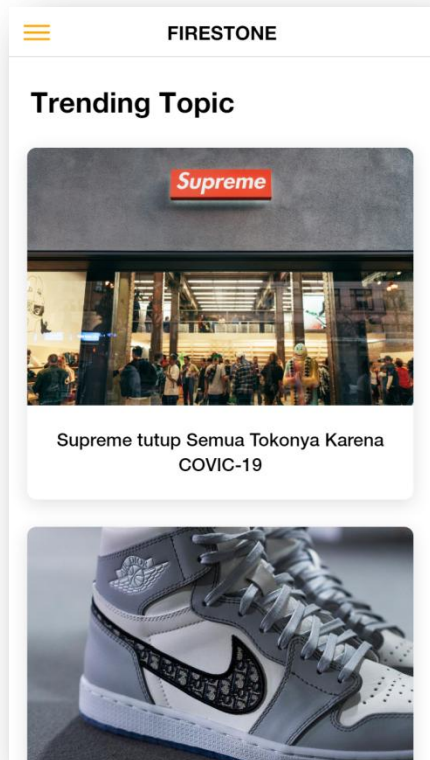
Rizki Triadityo – 4311811022

Kelas : MJ4A Karyawan

- Link Acuan Desain  
<https://dribbble.com/shots/7199250-Everything-is-Real>
- Screenshot Aplikasi Acuan



- Screenshot Aplikasi Hasil Implementasi



Sourcecode Home Page

```
<ion-header>
  <ion-toolbar>
    <ion-buttons slot="start">
      <ion-menu-button></ion-menu-button>
    </ion-buttons>
    <ion-title>
      FIRESTONE
    </ion-title>
  </ion-toolbar>
</ion-header>

<ion-content>
  <ion-text>
    <p class="text-top">Trending Topic</p>
  </ion-text>

  <ion-card class="welcome-card" href="/streetwearp2">
    
    <ion-card-content>
```

```

        Supreme tutup Semua Tokonya Karena COVIC-19
    </ion-card-content>
</ion-card>

<ion-card class="welcome-card" href="/content">
    
    <ion-card-content>
        Sneakers Paling Dicari Oleh Sneakershead
    </ion-card-content>
</ion-card>

    <ion-text>
    <h3>&nbsp;&nbsp; Style For You</h3>
    </ion-text>

<ion-slides [options]='slidedepan'>
    <ion-slide>
        <ion-card class="slide-card">
            <img src = "/assets/home2.png"/>
        </ion-card>
    </ion-slide>
    <ion-slide>
        <ion-card class="slide-card">
            <img src = "/assets/home3.png"/>
        </ion-card>
    </ion-slide>
    <ion-slide>
        <ion-card class="slide-card">
            <img src = "/assets/home4.png"/>
        </ion-card>
    </ion-slide>
    <ion-slide>
        <ion-card class="slide-card">
            <img src = "/assets/home5.png"/>
        </ion-card>
    </ion-slide>
    <ion-slide>
        <ion-card class="slide-card">
            <img src = "/assets/home6.png"/>
        </ion-card>
    </ion-slide>
</ion-slides>
</ion-content>

```

```
ion-menu-button {
  color: rgb(255, 166, 0);
}

#container {
  text-align: center;
  position: absolute;
  left: 0;
  right: 0;
  top: 50%;
  transform: translateY(-50%);
}

#container strong {
  font-size: 20px;
  line-height: 26px;
}

#container p {
  font-size: 16px;
  line-height: 22px;
  color: #8c8c8c;
  margin: 0;
}

#container a {
  text-decoration: none;
}

ion-content ion-toolbar {
  --background: transparent;
}

ion-card {
  position: relative;
  text-align: center;
}

.welcome-card {
  color: black;
```

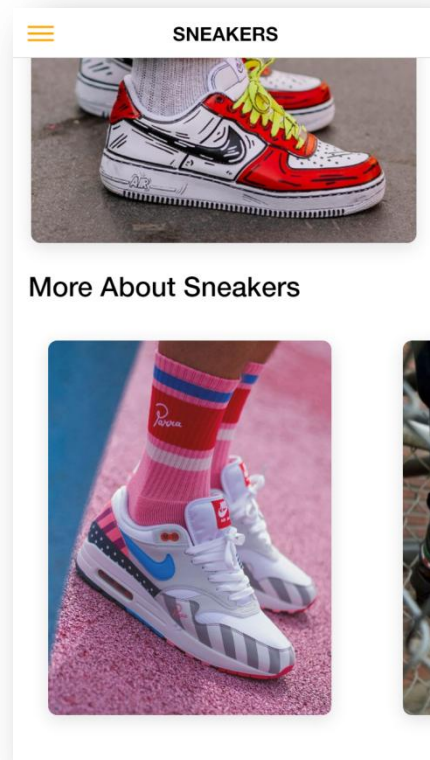

```
width: 340px;
height: 310px;
}

.slide-card {
  color: black;
  width: 250px;
  height: 330px;
}

.slides-title {
  position: absolute;
  left: 55%;
  color: rgb(51, 51, 51);
  font-size: 60px;
  font-weight: bold;
}

h3 {
  color: rgb(71, 71, 71);
}

.text-top{
  font-size: 25px;
  padding-left: 19px;
  font-weight: bolder;
}
```



Sourcecode Sneakers Page

```
<ion-header>
  <ion-toolbar>
    <ion-buttons slot="start">
      <ion-menu-button></ion-menu-button>
    </ion-buttons>
    <ion-title>
      SNEAKERS
    </ion-title>
  </ion-toolbar>
</ion-header>

<ion-content>
  <ion-text>
    <h2>&nbsp;&nbsp;&nbsp;Most Hyped</h2>
  </ion-text>
  <ion-card class="welcome-card" href="/content">
    
  </ion-card>

  <ion-card class="welcome-card" href="/sneakersp2">
    
  </ion-card>
```

```
<ion-card class="welcome-card" href="/sneakersp3">
  
</ion-card>
```

```
<ion-text>
```

```
</ion-text>
```

```
  <ion-text>
```

```
  <h2>&nbsp;&nbsp; More About Sneakers</h2>
```

```
  </ion-text>
```

```
<ion-slides [options]='slidesnkrs'>
```

```
  <ion-slide>
```

```
    <ion-card class="slide-card">
```

```
      <img src = "/assets/SNKRS6.png"/>
```

```
    </ion-card>
```

```
  </ion-slide>
```

```
  <ion-slide>
```

```
    <ion-card class="slide-card">
```

```
      <img src = "/assets/SNKRS3.png"/>
```

```
    </ion-card>
```

```
  </ion-slide>
```

```
  <ion-slide>
```

```
    <ion-card class="slide-card">
```

```
      <img src = "/assets/SNKRS4.png"/>
```

```
    </ion-card>
```

```
  </ion-slide>
```

```
  <ion-slide>
```

```
    <ion-card class="slide-card">
```

```
      <img src = "/assets/SNKRS5.png"/>
```

```
    </ion-card>
```

```
  </ion-slide>
```

```
  <ion-slide>
```

```
    <ion-card class="slide-card">
```

```
      <img src = "/assets/SNKRS2.png"/>
```

```
    </ion-card>
```

```
  </ion-slide>
```

```
</ion-slides>
```

```
<ion-icon name="sneakers-outline"></ion-icon>
```

```
</ion-content>
```

```
ion-menu-button {
  color: rgb(255, 166, 0);
}

#container {
  text-align: center;
  position: absolute;
  left: 0;
  right: 0;
  top: 50%;
  transform: translateY(-50%);
}

#container strong {
  font-size: 20px;
  line-height: 26px;
}

#container p {
  font-size: 16px;
  line-height: 22px;
  color: #8c8c8c;
  margin: 0;
}

#container a {
  text-decoration: none;
}

ion-content ion-toolbar {
  --background: transparent;
}

ion-card {
  position: relative;
  text-align: center;
}

.welcome-card {
  color: black;
  width: 340px;
}
```



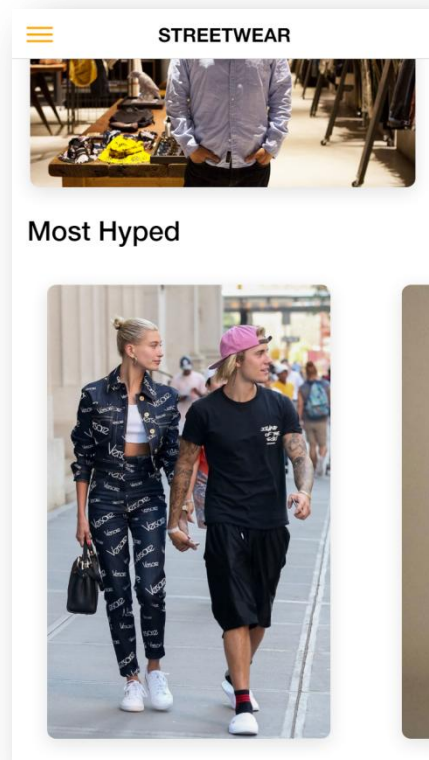

```

    height: 220px;
  }

  .slide-card {
    color: black;
    width: 250px;
    height: 330px;
  }

  .slides-title {
    position: absolute;
    left: 55%;
    color: rgb(51, 51, 51);
    font-size: 60px;
    font-weight: bold;
  }
}
h3 {
  color: rgb(71, 71, 71);
}

```





```

    <ion-card class="slide-card">
      <img src = "/assets/strtwear3.png"/>
    </ion-card>
  </ion-slide>
  <ion-slide>
    <ion-card class="slide-card">
      <img src = "/assets/strtwear4.png"/>
    </ion-card>
  </ion-slide>
  <ion-slide>
    <ion-card class="slide-card">
      <img src = "/assets/strtwear5.png"/>
    </ion-card>
  </ion-slide>
</ion-slides>
</ion-content>

```

Sourcecode Streetwear Page scss

```

ion-menu-button {
  color: rgb(255, 166, 0);
}

#container {
  text-align: center;
  position: absolute;
  left: 0;
  right: 0;
  top: 50%;
  transform: translateY(-50%);
}

#container strong {
  font-size: 20px;
  line-height: 26px;
}

#container p {
  font-size: 16px;
  line-height: 22px;
}

```

```
    color: #8c8c8c;
    margin: 0;
}

#container a {
    text-decoration: none;
}

ion-content ion-toolbar {
    --background: transparent;
}

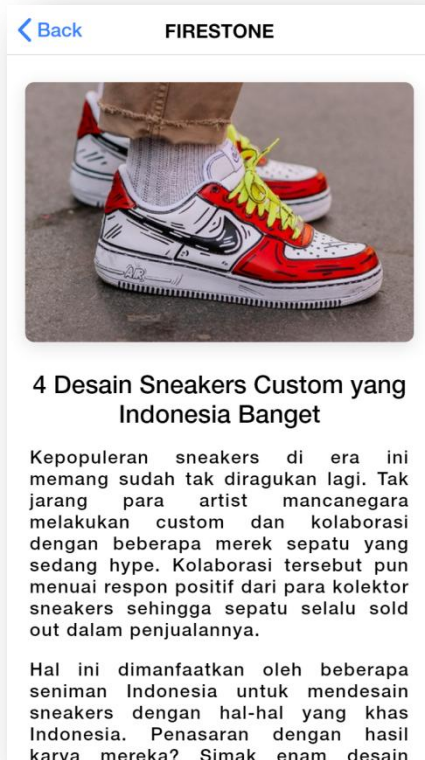
ion-card {
    position: relative;
    text-align: center;
}

.welcome-card {
    color: black;
    width: 340px;
    height: 210px;
}

.slide-card {
    color: black;
    width: 250px;
    height: 400px;
}

.slides-title {
    position: absolute;
    left: 55%;
    color: rgb(51, 51, 51);
    font-size: 60px;
    font-weight: bold;
}

h3 {
    color: rgb(71, 71, 71);
}
```



Sourcecode Content Sneakers Page

```
<ion-header>
  <ion-toolbar>
    <ion-buttons slot="start">
      <ion-back-button defaultHref="/sneakers"></ion-back-button>
    </ion-buttons>
    <ion-title>FIRESTONE</ion-title>
  </ion-toolbar>
</ion-header>

<ion-content>
  <ion-card class="welcome-card">
    
  </ion-card>

  <ion-text>
    <h3 class="title-
justify">4 Desain Sneakers Custom yang Indonesia Banget</h3>
    <p class="text-justify">
      Kepopuleran sneakers di era ini memang sudah tak diragukan lagi.
      Tak jarang para artist mancanegara melakukan
        custom dan kolaborasi dengan beberapa merek sepatu yang sedang hy
pe. Kolaborasi tersebut pun menuai respon
```

positif dari para kolektor sneakers sehingga sepatu selalu sold out dalam penjualannya.

</p>

<p class="text-justify">

Hal ini dimanfaatkan oleh beberapa seniman Indonesia untuk mendesain sneakers dengan hal-hal yang khas Indonesia.

Penasaran dengan hasil karya mereka? Simak enam desain sneakers di bawah ini.

</p>



<p class="text-justify">

Konsep sneakers ini didapat dari karya-karya netizen yang digabung menjadi 1 oleh tim Go-Jek. Tulisan

"sesuai aplikasi", logo gojek, serta knalpot dan lampu membuat sepatu ini terlihat sangat unik.

Bayangkan jika driver gojek memakai sepatu ini, pasti keren!

</p>



<p class="text-justify">

Sneakers dengan tema mi instan terpopuler, Indomie yang satu ini didesain oleh seorang illustrator asal

Cirebon yang bernama Arif Wahyudi. Respon positif dari netizen membuat mbanjiri foto sneakers yang diunggah

melalui akun Instagramnya tersebut.

</p>



<p class="text-justify">

Superhero asal Indonesia ini juga gak kalah hype lho. Konsep karya Arif Wahyudi ini paling

cocok kalau digunakan saat menonton film Gundala yang akan rilis Agustus nanti.

Semoga konsepnya bisa direalisasikan!

</p>



<p class="text-justify">

Compass adalah brand lokal yang ikut meramaikan kolaborasi khas Indonesia ini.

Dengan warna merahnya, sepatu ini jadi semakin khas dengan merek rokok Djarum Super.

Konsep sepatu ini didesain oleh pemilik akun Instagram @nggambars sepatu

</p>

<p class="text-justify">

```
      Keren-  
      keren kan desainnya? Sebagai rakyat Indonesia kita harus mendukung seni  
      man-seniman  
      kreatif seperti mereka. Style Hype boleh, lupakan Indonesia janga  
      n! Jadi, yang mana favorit kamu?  
    </p>  
  </ion-text>  
</ion-content>
```

Sourcecode Content Sneakers Page scss

```
.text-justify{  
  text-align: justify;  
  padding-left: 20px;  
  padding-right: 20px;  
  letter-spacing: 1px;  
}  
.title-justify{  
  text-align: center;  
}  
  
.img-padding{  
  padding-left: 20px;  
  padding-right: 20px;  
}
```