


Jaya Jaya Maju

Department

JobRole


EducationField

OverTime




1.058

Total Karyawan



37

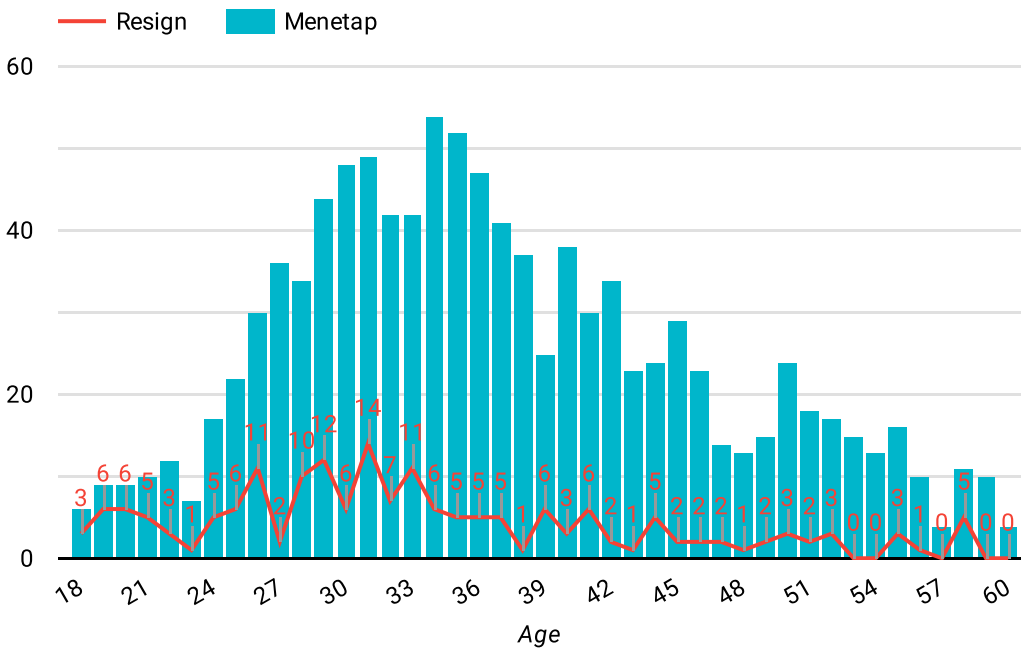
Rata-Rata Usia



6.625,95

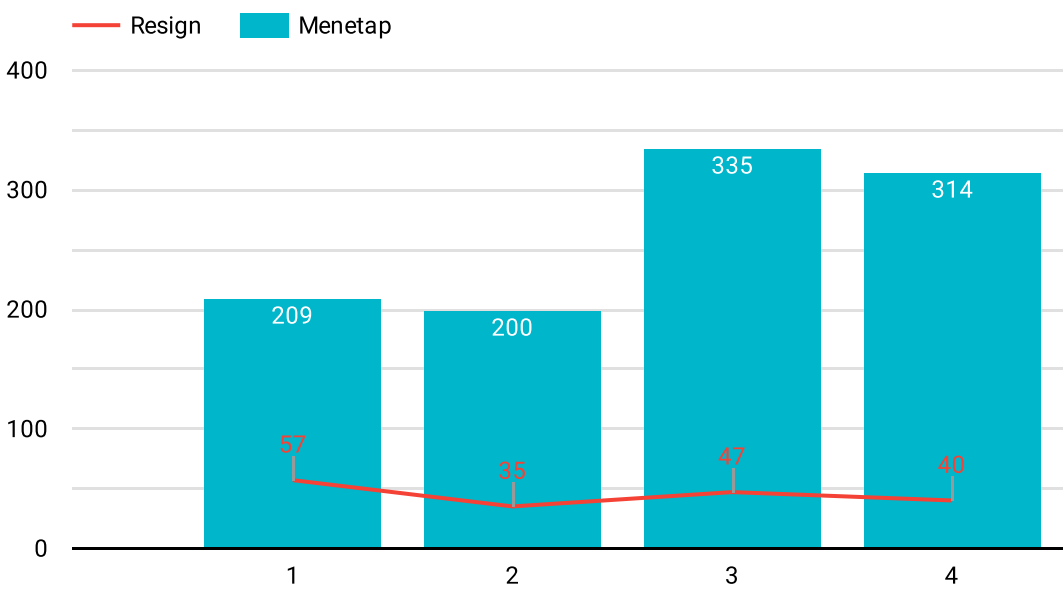
AVG Income

Age vs Attrition



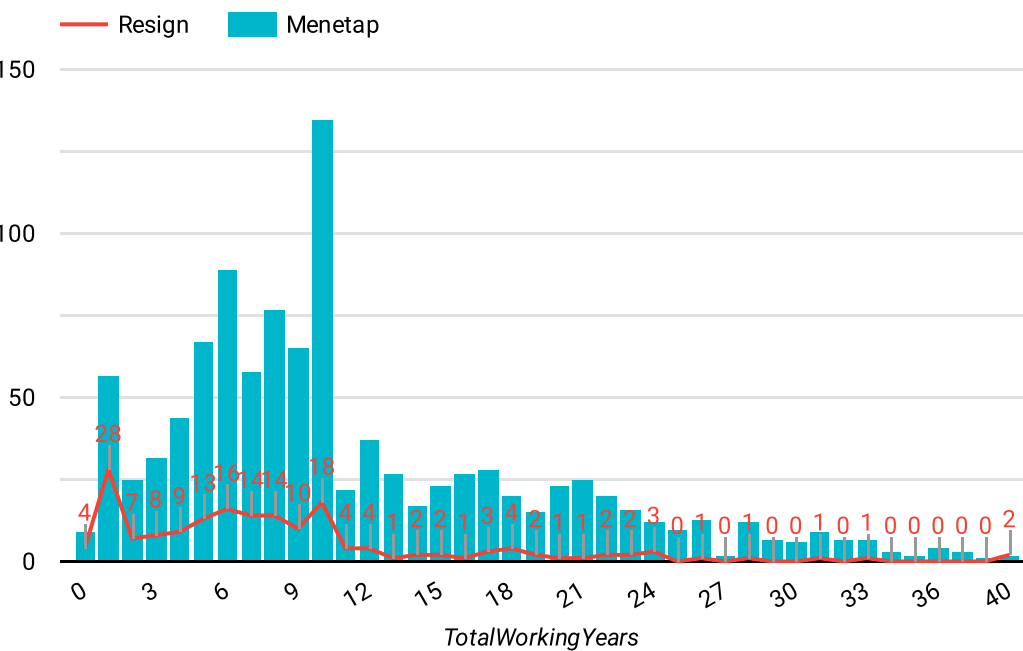
Age	Menetap	Resign
18	3	6
21	6	6
24	6	6
27	11	11
30	44	10
33	48	14
36	53	11
39	41	5
42	38	3
45	24	2
48	14	1
51	24	1
54	14	1
57	10	1
60	10	0

Environment Satisfaction VS Attrition



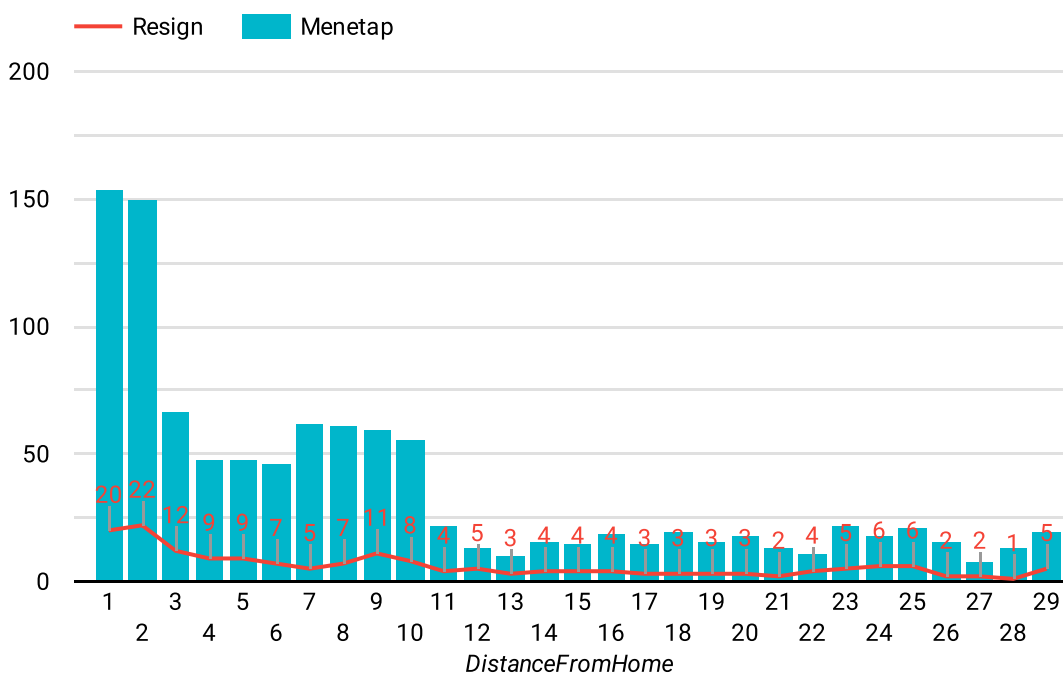
Environment Satisfaction	Menetap	Resign
1	209	57
2	200	35
3	335	47
4	314	40

Total Working Years vs Attrition



Total Working Years	Menetap	Resign
0	4	25
3	3	15
6	9	15
9	77	15
12	133	15
15	25	10
18	25	10
21	25	10
24	25	10
27	10	10
30	10	10
33	10	10
36	10	10
40	2	2

Distance From Home VS Attrition



Distance From Home	Menetap	Resign
1	154	20
2	150	22
3	65	15
4	45	10
5	45	10
6	45	10
7	60	10
8	60	10
9	58	10
10	55	10
11	20	10
12	10	5
13	10	3
14	15	4
15	15	4
16	15	4
17	15	3
18	15	3
19	15	3
20	15	2
21	15	2
22	15	4
23	15	6
24	15	6
25	15	6
26	15	2
27	15	2
28	15	1
29	15	5

Prediction Attrition

	EmployeeID	MonthlyIncome	Age	EnvironmentSati...	TotalWorkingYears	DistanceFrom...	Attrition (...	Predicted...	Risk (Probability)
1.	836	6261	38	4	9	29	0	0	0,14
2.	706	4115	30	3	8	29	0	0	0,5
3.	988	4508	33	1	14	29	1	0	0,42
4.	506	5429	34	2	10	29	0	0	0,29
5.	78	4523	42	4	7	28	0	0	0,22
6.	582	3221	50	4	20	28	0	0	0,13
7.	1456	6569	41	2	13	28	1	1	0,76
8.	426	10266	60	3	22	28	0	0	0,23
9.	351	6272	26	1	6	28	0	0	0,45
10.	289	7639	29	2	10	27	1	1	0,57
11.	394	4724	28	3	5	26	0	1	0,57
12.	1745	6465	43	2	8	26	1	1	0,79
13.	1252	6463	43	2	8	26	1	1	0,79
14.	813	18061	45	2	22	25	0	0	0,12
15.	425	2022	35	4	10	25	1	0	0,26
16.	482	2546	29	3	6	25	1	1	0,64

1-100 / 353