

blinkit

India's last minute app



Filter Panel

Outlet Location

All

Outlet Size

All

Item Type

All

\$1.20M

TOTAL SALES



\$141

AVG SALES



8523

NO OF ITEMS



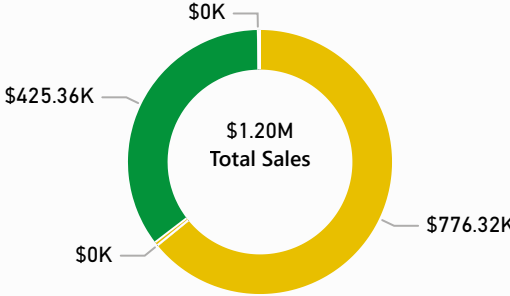
3.9

AVG RATING



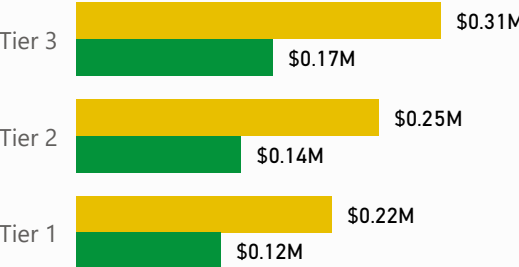
Fat Content

Low Fat Regular

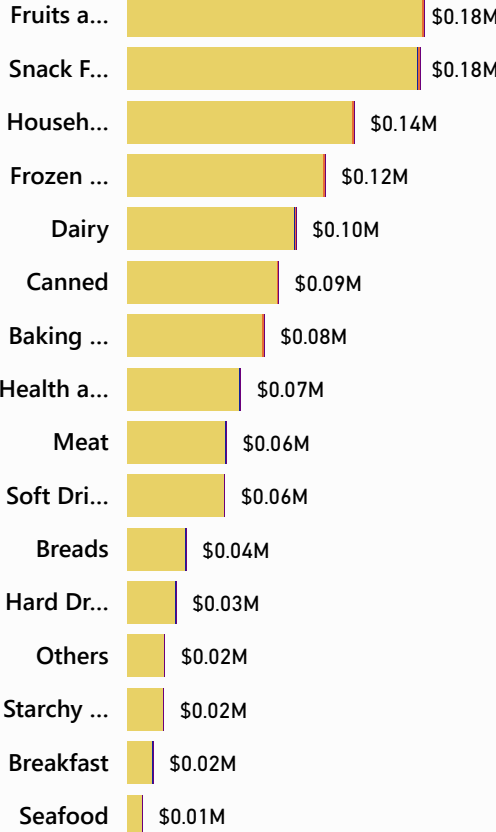


Fat By Outlet

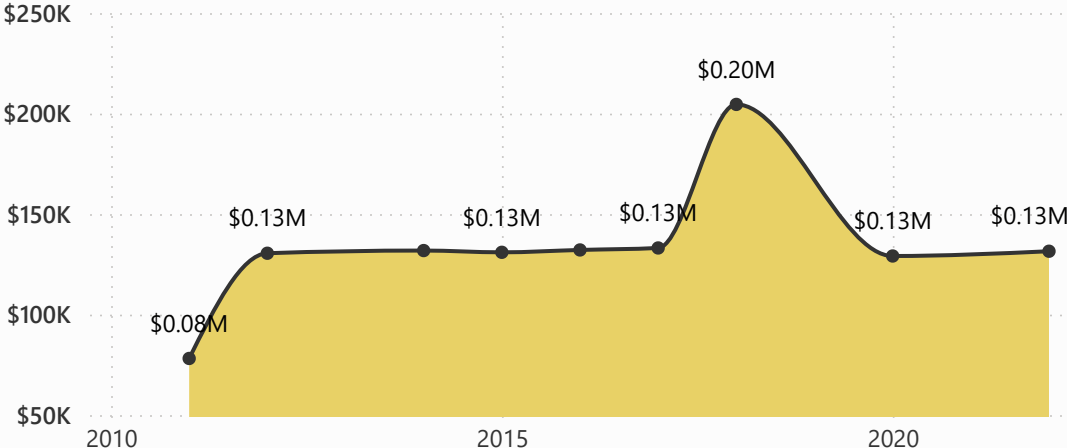
Low Fat Regular



Item Type

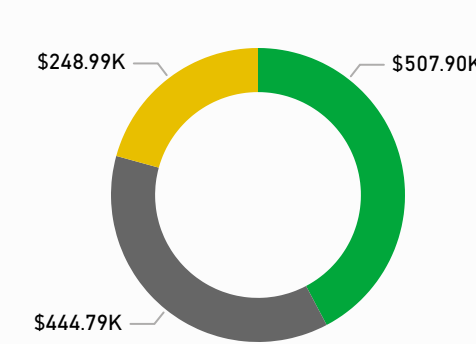


Outlet Estalishment

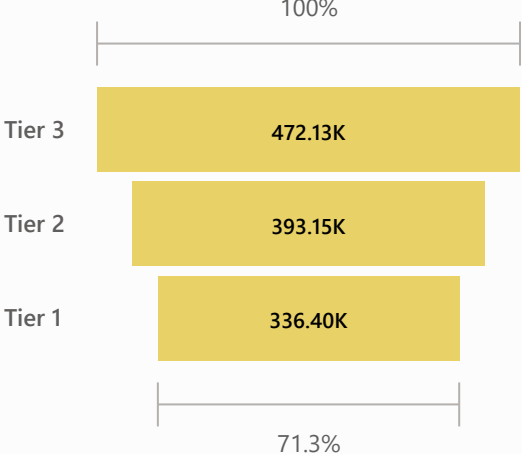


Outlet Size

Medium Small High



Outlet Location



Outlet Type	Total Sales	No of Items	Avg Sales	Avg Rating	Item Visibility
Grocery Store	\$151.94K	1083	\$140	4	0.10
Supermarket Type1	\$787.55K	5577	\$141	4	0.06
Supermarket Type2	\$131.48K	928	\$142	4	0.06
Supermarket Type3	\$130.71K	935	\$140	4	0.06