



Overall



Vehicle Type



Revenue



Cancellation



Ratings

Date

7/1/2024



7/12/2024



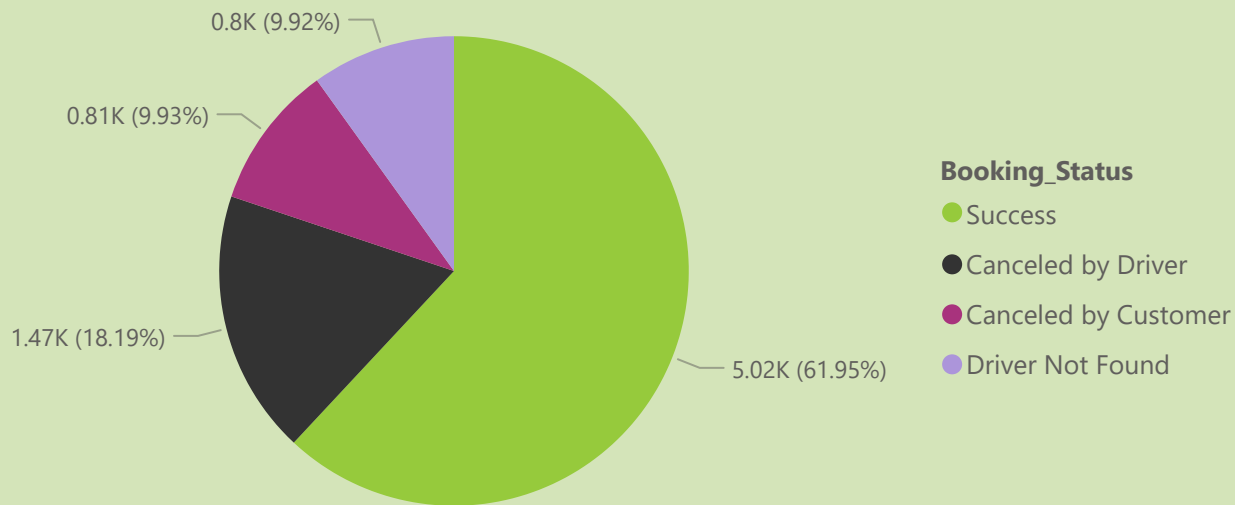
Total Booking Values

3M

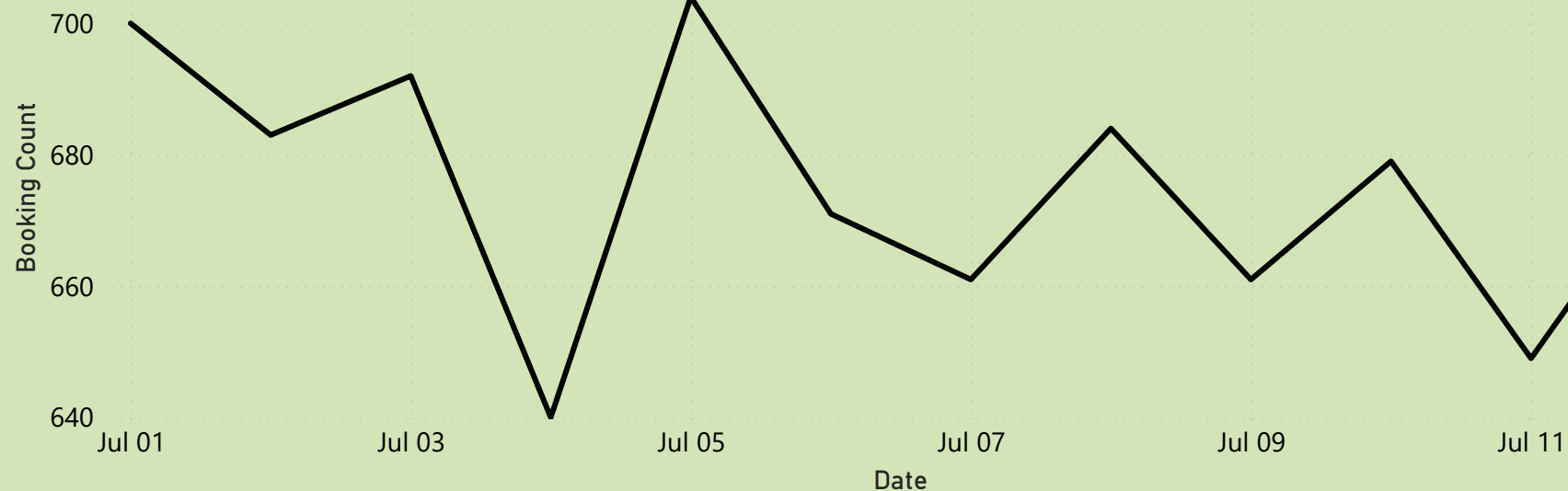
Total Booking

8103

Booking Status Breakdown



Ride Volume Over Time





Overall



Vehicle Type



Revenue



Cancellation









Ratings

7/1/2024



7/12/2024



Vehicle Type	Total Booking Value	Success Booking Value	Avg. Distance Travelled	Total Distance Travelled
 Prime Sedan	620.09K	397.40K	24.01	17K
 Prime SUV	623.12K	378.79K	25.00	18K
 Prime Plus	612.40K	367.13K	24.41	16K
 Mini	635.94K	409.76K	25.19	19K
 Auto	611.26K	383.08K	10.15	7118
 Bike	676.39K	403.58K	25.06	19K
 E-Bike	641.55K	391.29K	24.85	18K



Overall



Vehicle Type



Revenue

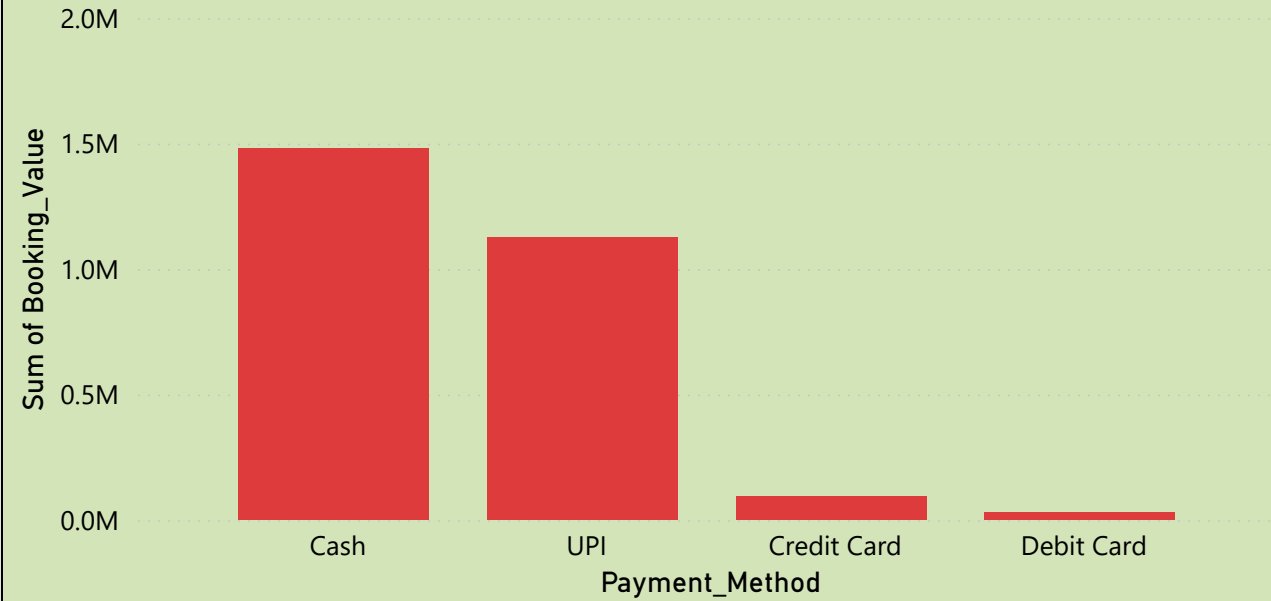


Cancellation



Ratings

Revenue by Payment Methode



Date

7/1/2024



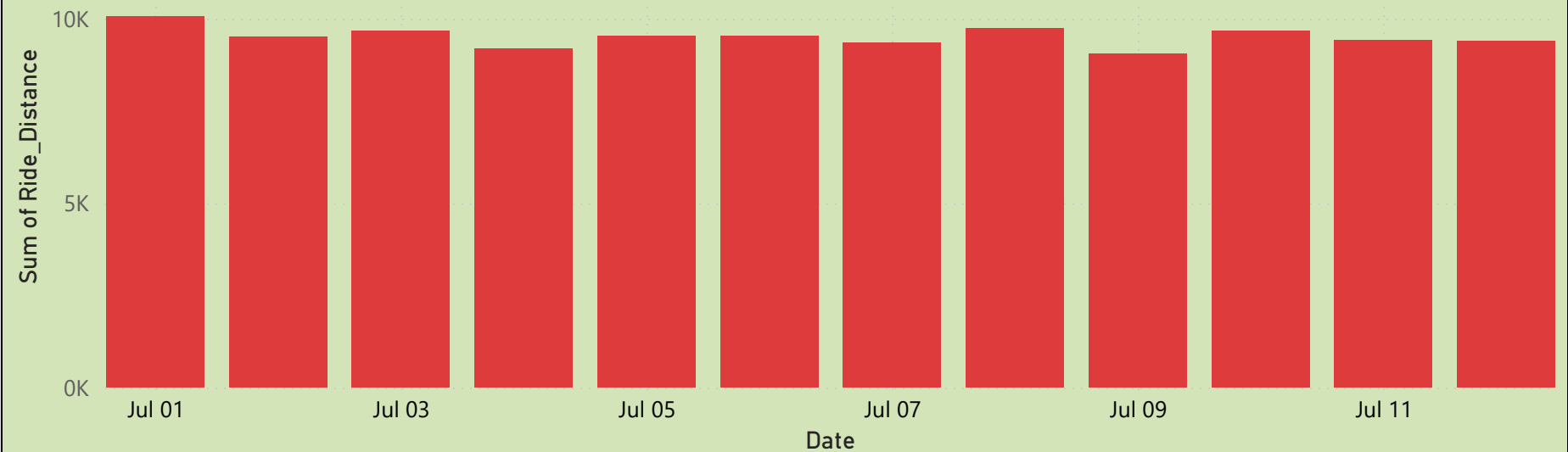
7/12/2024



Top 5 Customer

Customer_ID	Sum of Booking_Value
CID150442	2993
CID307511	3242
CID449284	2999
CID692096	2990
CID695232	2981
Total	15205

Revenue by Payment Methode





Overall



Vehicle Type



Revenue



Cancellation



Ratings

Date

7/1/2024



7/12/2024



Total Bookings

8103

Succeeded Bookings

5020

Cancelled Bookings

2279

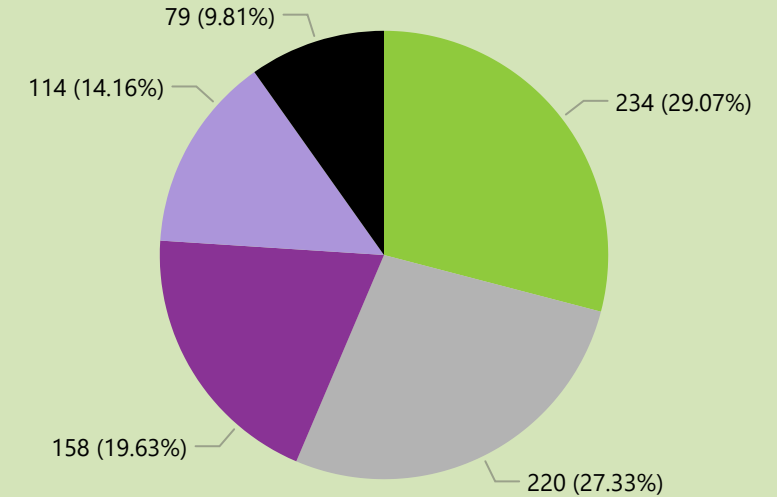
Cancellation Rate

28.13

Cancelled Rides by Customers

Booking_Status

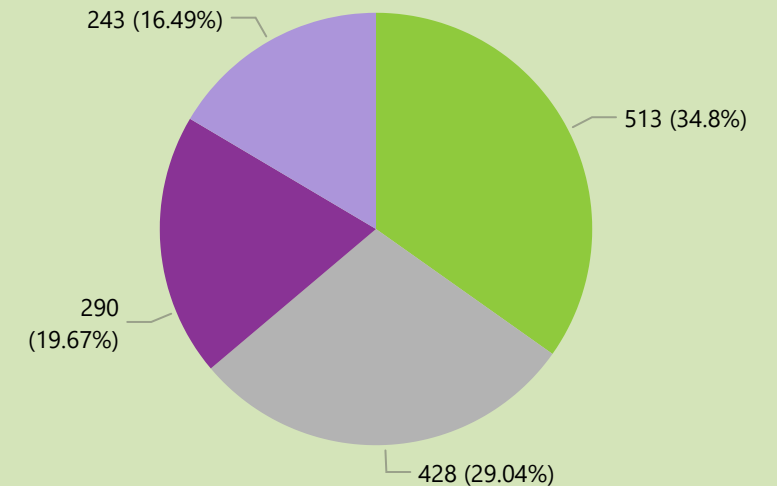
- Driver is not moving towa...
- Driver asked to cancel
- Change of plans
- AC is Not working
- Wrong Address



Cancelled Rides by Drivers

Booking_Status

- Personal & Car related issue
- Customer related issue
- Customer was coughing/s...
- More than permitted peo...





Overall



Vehicle Type



Revenue



Cancellation



Ratings

Date

7/1/2024



7/12/2024



Driver Ratings :

Prime Sedan	Prime SUV	Prime Plus	Mini	Auto	Bike	E-Bike
3.99	4.01	4.00	3.99	3.98	4.00	4.01

Customer Ratings :

Prime Sedan	Prime SUV	Prime Plus	Mini	Auto	Bike	E-Bike
3.97	3.99	4.00	4.03	4.00	3.97	3.99