

How to Use this Template

1. Make a copy [File → Make a copy...]
2. Rename this file: **“Capstone_Stage1”**
3. Replace the text in green

Submission Instructions

1. After you’ve completed all the sections, download this document as a PDF [File → Download as PDF]
2. Create a new GitHub repo for the capstone. Name it **“Capstone Project”**
3. Add this document to your repo. Make sure it’s named **“Capstone_Stage1.pdf”**

[Description](#)

[Intended User](#)

[Features](#)

[User Interface Mocks](#)

[Screen 1](#)

[Screen 2](#)

[Key Considerations](#)

[How will your app handle data persistence?](#)

[Describe any corner cases in the UX.](#)

[Describe any libraries you’ll be using and share your reasoning for including them.](#)

[Describe how you will implement Google Play Services.](#)

[Next Steps: Required Tasks](#)

[Task 1: Project Setup](#)

[Task 2: Implement UI for Each Activity and Fragment](#)

[Task 3: Your Next Task](#)

[Task 4: Your Next Task](#)

[Task 5: Your Next Task](#)

GitHub Username: satyaattili

News Headlines

Description

News paper / Technology articles from the top sources. By using this application, user will get all latest headlines/updates. User can share articles.

Intended User

Intended users of the application are News paper readers and tech enthusiasts


Features

- Latest Headlines from the top sources
- Sharing the news articles
- Technically, using firebase features like app indexing, dynamic links...etc

User Interface Mocks

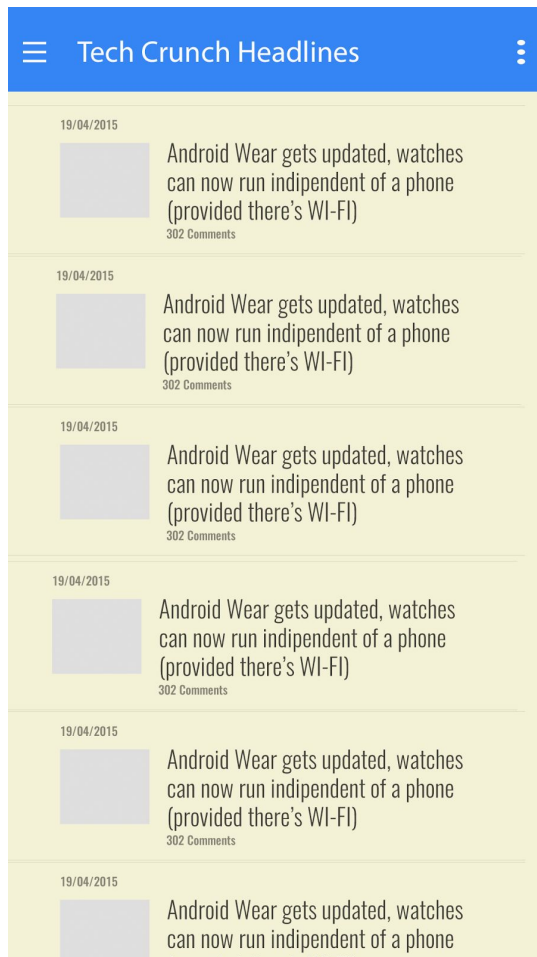
These can be created by hand (take a photo of your drawings and insert them in this flow), or using a program like Photoshop or Balsamiq.

Screen 1



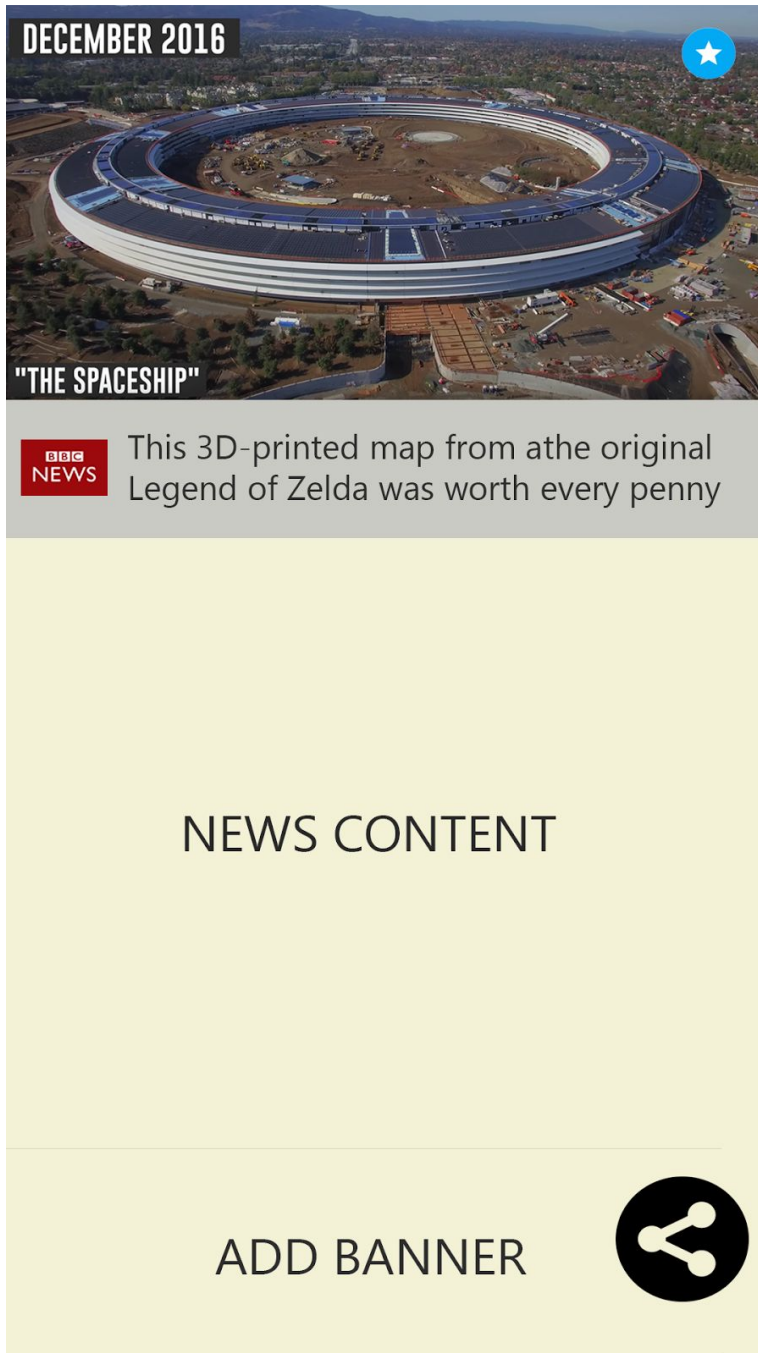
Dashboard screen, shows all the available newspaper sources in the grid view

Screen 2



News Articles list, this screen contains the headlines fetched from the api based on the source selected in dashboard.

Screen 3



This screen displays the news article description.
It has features like favorite, share article.

Key Considerations

How will your app handle data persistence?

Shared preferences to store basic user preferences like, country, language.
Sql Database to store notifications

Describe any corner cases in the UX.

NewsDetail screen will be swipeable . swipe right to read next article and left to previous article.

Describe any libraries you'll be using and share your reasoning for including them.

Glide - loading and caching of images
RxJava - Asynchronous programming
Retrofit - Network api calls

Describe how you will implement Google Play Services.

Planning to use below firebase concepts

- Authentication
- Dynamic links
- Crash Reporting
- Analytics
- Notifications
- App Indexing
- Adwords

So, i need to use play services to integrate above features

Next Steps: Required Tasks

Using open source platform <https://newsapi.org/> for fetching sources and their headlines.

Task 1: Project Setup

Create Android Studio Project with Mobile and Wear Modules

Task 2: Implement UI for Each Activity and Fragment

- Build UI for Splash Screen
- Build UI for Intro Screen
- Build UI for Welcome screen and Login
- Build UI for Home Screen that shows all the Sources
- Build UI for the screen to display news articles/headlines for particular source selected in Home screen
- Build UI for News Detail screen that display article and share UI
- Build UI for Settings screen
- Build UI for About us to describe the libraries usage, copyright and content related info

Task 3: Implementing Network Api, Service, Models

Using Retrofit and RxJava going to be fetching data from Newspaper Api and presenting to the client

- Create Retrofit service and client classes
- Creating necessary model (Pojo) classes
- Implement needed methods to fetch sources, news articles..etc
- Integrating with UI

Task 4: Integrating firebase for DEVELOP

Build better apps and Save crucial development time and ship a high-quality, bug-free app.

- Integrating Google login using firebase Authentication
- Integrating Crash reporting to make app stable

Task 5: Integrating firebase for GROW & EARN

Acquire and engage the right users at the right time. Take the guesswork out of growth.

- Remote Config to enable some features needed or not
- Implement App Indexing to make news search more flexible (Once visited news article will be indexed and later search will show the article in app Google search)
- Implementing Dynamic links and Deep links (Navigating user to specific article)
- Integrating AdMob to get revenue

Task 6: Diff Flavours of the app

Configure gradle flavours for free/paid versions (with Ads and without ads)

Task 7: Integrating firebase for DEVELOP

- Writing Unit test cases
- Writing functions test cases using Espresso (Automation)

Task 4: Publishing to Google Play store

Finally, publish the app to playstore

Submission Instructions

1. After you've completed all the sections, download this document as a PDF [File → Download as PDF]
2. Create a new GitHub repo for the capstone. Name it "**Capstone Project**"
3. Add this document to your repo. Make sure it's named "**Capstone_Stage1.pdf**"