


# Uber



Overall



Vehicle Type



Revenue



Cancellation



Ratings

01-03-2024 20-09-2024



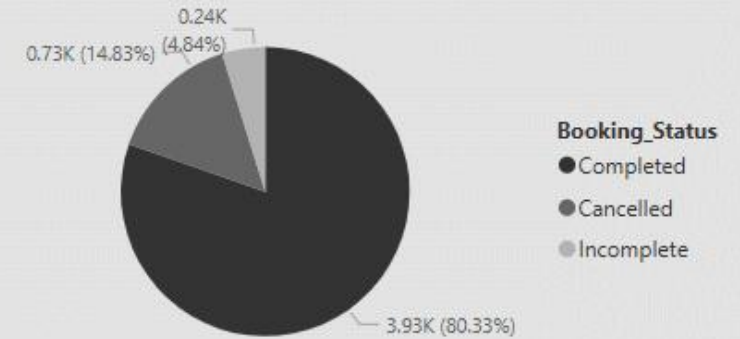
4896

Total\_Booking\_ID

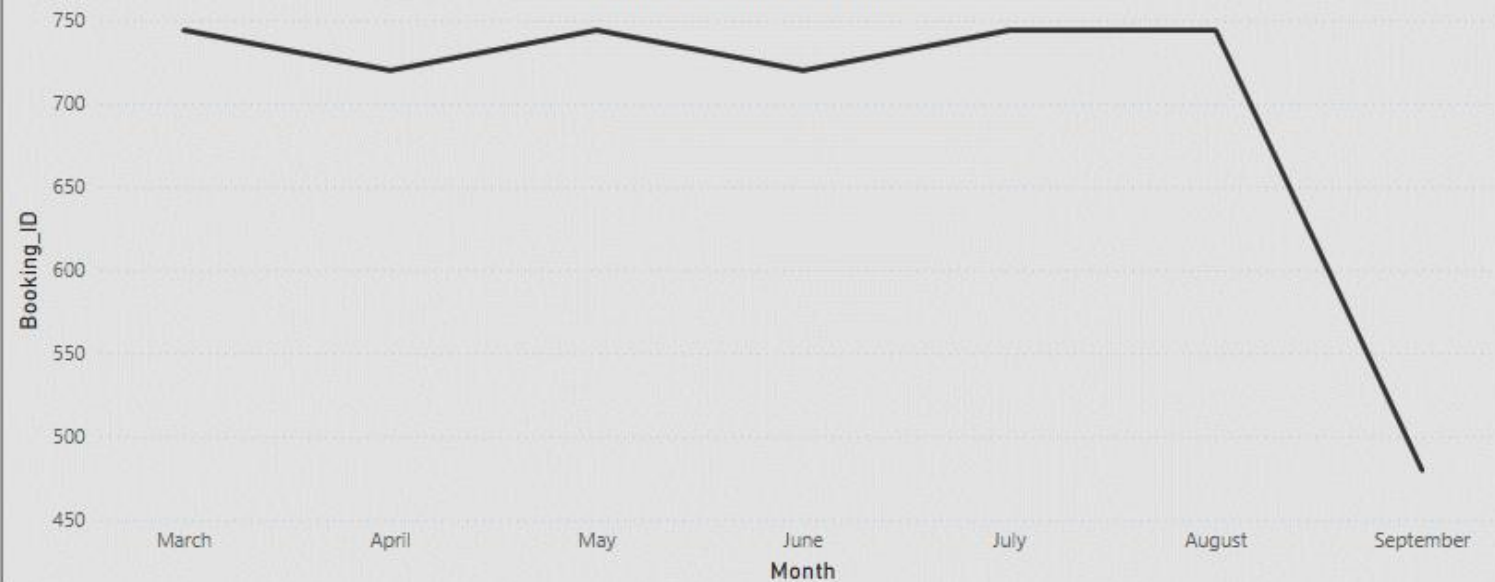
3.03M

Total\_Booking\_Value

Booking\_Status Breakdown



Ride Volume Over Time





# Uber



Overall



Vehicle Type



Revenue



Cancellation



Ratings

Vehicle Type	Total Booking Value	Success Booking Value	Avg. Distance Travelled	Total Distance Travelled
 Prime Sedan	540.3K	429.7K	20.3	10.8K
 Prime SUV	552.5K	437.1K	20.4	11.3K
 Prime Plus	541.2K	421.1K	21.4	11.5K
 Mini	556.6K	452.8K	20.3	11.9K
 Auto	579.5K	458.7K	19.9	11.9K
 Bike	554.5K	458.6K	20.8	13.0K
 E-Bike	542.4K	430.0K	20.7	11.9K

# Uber



Overall



Vehicle Type



Revenue

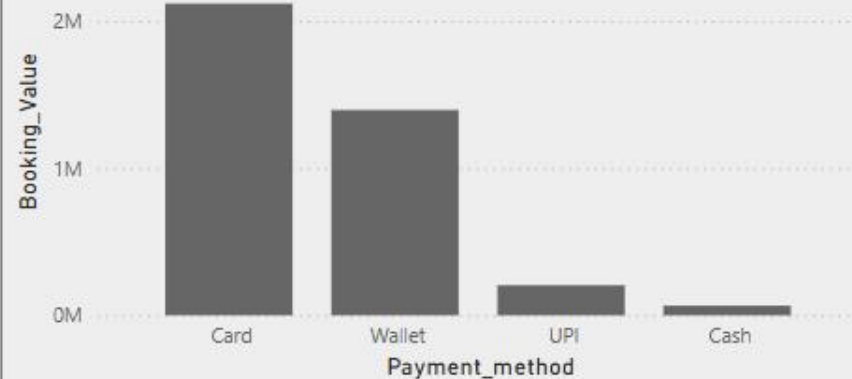


Cancellation



Ratings

Revenue by Payment\_method



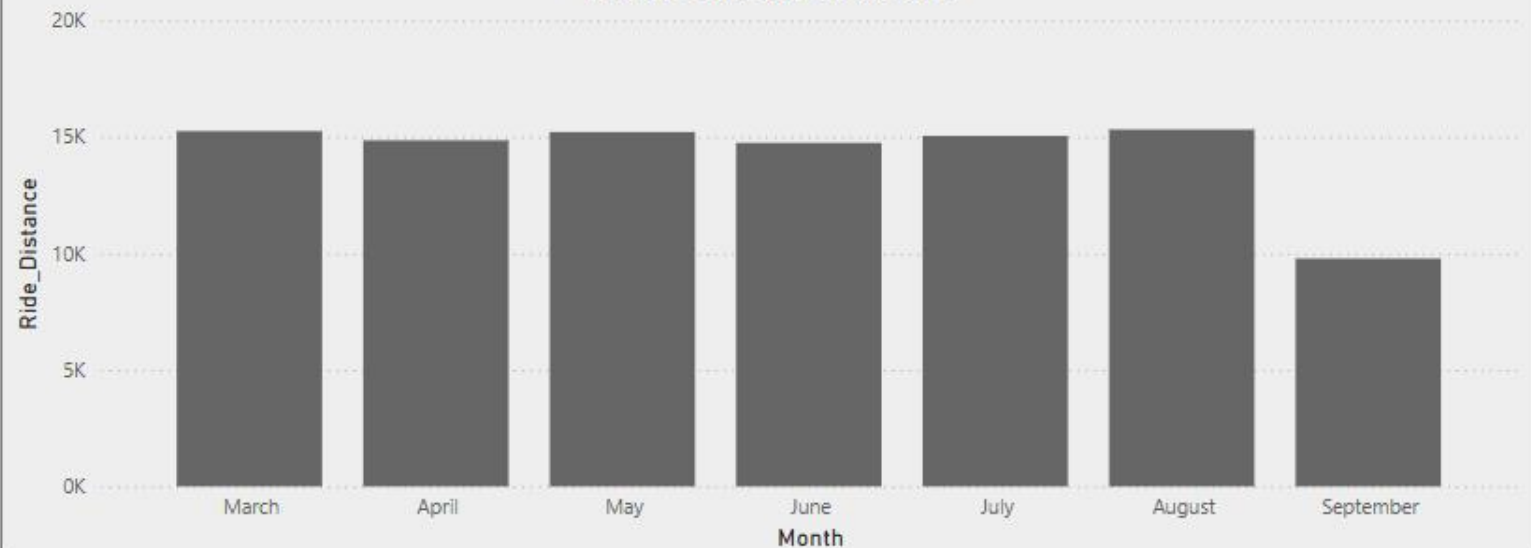
01-03-2024 20-09-2024



Customer\_ID Booking\_Value

3739	4,377.28
5915	4,261.24
9160	6,311.22
9560	4,845.82
9676	4,855.89
<b>Total</b>	<b>24,651.45</b>

Revenue by Payment\_method



# Uber



Overall



Vehicle Type



Revenue



Cancellation



Ratings

01-03-2024 20-09-2024



Total Booking

4896

Succeeded Booking

3933

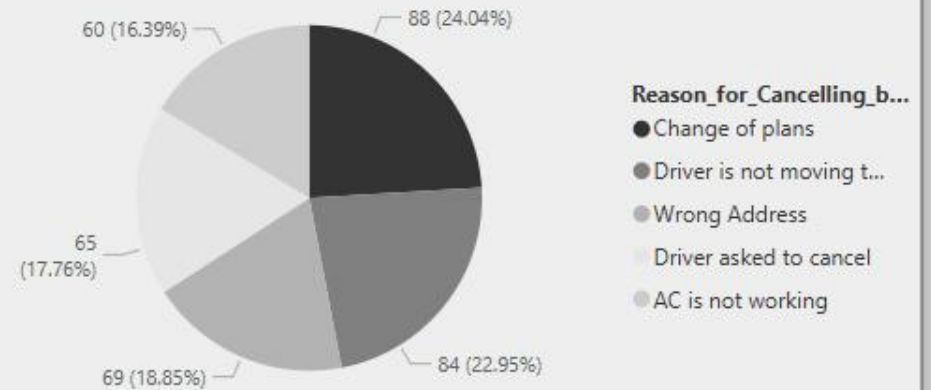
Cancelled Booking

726

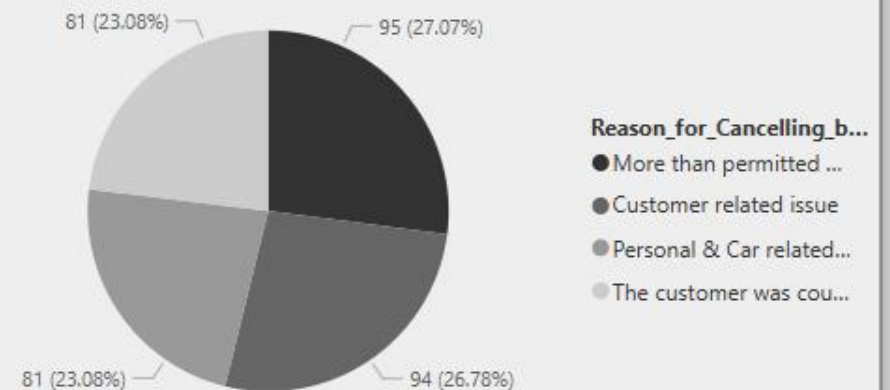
Incomplete Booking

237

Cancelled Rides By Customers



Cancelled Rides By Drivers



# Uber



Overall



Vehicle Type



Revenue










Cancellation










Ratings

## Driver Ratings

 Prime Sedan	 Prime SUV	 Prime Plus	 Mini	 Auto	 Bike	 E-Bike
4.02	4.01	3.98	4.00	4.01	4.00	3.99

## Customer Ratings

 Prime Sedan	 Prime SUV	 Prime Plus	 Mini	 Auto	 Bike	 E-Bike
3.98	4.01	4.03	3.96	4.01	3.98	4.01