

---

# STUDENT MANAGEMENT SYSTEM

---

Core Java and Mysql Project



**NAME:Satyam Prakash**

**GUIDED BY: INDRAKKA MALI**

**Batch code:9100**

**Date:15-06-2023**

# CORE JAVA PROJECT

PROJECT TITLE:     **STUDENT MANAGEMENT SYSTEM**

## AIM:

- To achieve the Student Management Process without any interruptions.

## LANGUAGES:

- JAVA and SQL

## SOFTWARE REQUIREMENTS:

- Eclipse for java.
- Mysql for sql.

## SYNOPSIS:

In this STUDENT MANAGEMENT SYSTEM there are some main operations .

MAIN OPERATIONS are:

- ✧ REGISTRATION → Student can perform this operation.
- ✧ LOGIN → Both Admin and Student can perform this operation .
- ✧ ADD COURSE → Admin can perform this operation.
- ✧ UPDATE AND DELETE COURSE → Admin can perform that operation
- ✧ DISPLAY STUDENT RECORDS → Both Admin and Student can perform this operation .
- ✧ VIEW COURSE → Both Admin and Student can perform
- ✧ UPDATE PROFILE → Student can perform this operation.

The control is given for both the admin and the Student. before perform any operation first admin must be login the system. Admin can perform six operations one is the fetching information about the registered student. Admin Can delete the registered student. Admin can add the new course for students. Admin can view course and delete course. admin can update the course. In that student side there is four main operations are given. The first one is registration operation it will make permanent account creation. Second one is login when ever you need to visit your page for that security purpose this module will help. Third one is student details this will take personal information's about that student. Student can Enroll for the new course which is added by the Admin. Student can view the enroll course and student can update the his/her profile.

### **INITIAL SETUP:**

#### **(IN JAVA):**

**Maven Project Name:** StudentManagementSystemProject.

**Package Name :** com.student.

**Class Name :**

1. MainJdbcApp
2. DatabaseConnection
2. AdminOperation
3. StudentOperation

#### **(IN DATABASE):**

Creating database in sql (query)

```
Mysql > create database Student;
```

```
Query OK, 1 row affected (0.31 sec)
```

Use Database in

sql(query)

```
mysql>use student;
```

```
Database changed
```

## **Tables Creation:**

```
mysql> use student
Database changed
mysql> show tables;
+-----+
| Tables_in_student |
+-----+
| adminlogin         |
| course             |
| enrollcourse       |
| student_registration |
+-----+
4 rows in set (0.07 sec)
```

## **Database table creation:**

### **Admin Login table structure:**

```
mysql> desc adminlogin;
+-----+-----+-----+-----+-----+-----+
| Field      | Type          | Null | Key | Default | Extra           |
+-----+-----+-----+-----+-----+-----+
| Aid        | int           | NO   | PRI | NULL    | auto_increment |
| Email_id   | varchar(50)   | NO   | UNI | NULL    |                 |
| Password   | varchar(50)   | YES  |     | NULL    |                 |
+-----+-----+-----+-----+-----+-----+
3 rows in set (0.02 sec)
```

### Student Registration table structure:

```
mysql> desc student_registration;
```

Field	Type	Null	Key	Default	Extra
Stud_id	int	NO	PRI	NULL	auto_increment
Email_id	varchar(50)	NO	UNI	NULL	
Password	varchar(50)	NO		NULL	
Full_Name	varchar(100)	NO		NULL	
Mobile_No	varchar(50)	NO	UNI	NULL	
age	int	YES		NULL	
Address	varchar(100)	YES		NULL	
Date_Of_Birth	date	YES		NULL	
Gender	varchar(50)	YES		NULL	

9 rows in set (0.00 sec)

### Course table structure:

```
mysql> desc course;
```

Field	Type	Null	Key	Default	Extra
Cid	int	NO	PRI	NULL	
course_name	varchar(100)	NO		NULL	
Duration	time	YES		NULL	
course_fee	float	YES		NULL	

4 rows in set (0.00 sec)

### Enroll Course table structure:

```
mysql> desc enrollcourse;
+-----+-----+-----+-----+-----+-----+
| Field | Type | Null | Key | Default | Extra |
+-----+-----+-----+-----+-----+-----+
| ceID  | int  | NO   | PRI | NULL    | auto_increment |
| Stud_id | int  | YES  | MUL | NULL    |                |
| Cid   | int  | YES  | MUL | NULL    |                |
| fees  | float | YES  |     | NULL    |                |
+-----+-----+-----+-----+-----+-----+
4 rows in set (0.00 sec)

mysql> _
```

## Database Connection Code:

```
package com.student;

import java.sql.Connection;
import java.sql.DriverManager;

public class DatabaseConnection {
    //load the driver
    //make the connection
    //create a statement object
    //exeute sql commands

    public static String driver="com.mysql.cj.jdbc.Driver";
    public static String url="jdbc:mysql://localhost:3306/Student";
    public static String un="root";
    public static String up="root";
    public static Connection conn;

    public static Connection getConnection() throws Exception {

        Class.forName(driver);
        conn=DriverManager.getConnection(url, un, up);
        if(conn==null) {
            System.out.println("Error in getting connection");
        }
        return conn;

    }
}
```

## MainApp.Java Code:

Here I have created Switch case To Perform operation.

There is three option one is Admin Login ,Student Registration ,student Login

By choosing this option Admin And student Can perform the operation.

Here is code Of MainApp.Java.

```
package com.student;
```

```
import java.util.Scanner;
```

```
public class MainJDBCApp
```

```
{
```

```
public static void main(String[] args) throws Exception
```

```
{
```

```
int ch,ch1;
```

```
Scanner sc=new Scanner(System.in);
```

```
System.out.println();
```

```
System.out.println("<<<<<<<<<WELCOME          TO          STUDENT  
MANAGEMENT SYSTEM>>>>>>>>>");
```

```
System.out.println();
```

```
while(true) {
```

```
System.out.println("Admin Login Or Student Login");
```

```
System.out.println();
```

```
System.out.println("1.ADMIN    LOGIN    \n2.STUDENT    REGISTRATION  
\n3.STUDENT LOGIN");
```

```
System.out.println("=====");
```

```
ch=sc.nextInt();
```

```
switch(ch){
```

```
case 1:if(AdminOperation.AdminLogin())
```

```
{
```

```
System.out.println("Login Successfully..!!");
```

```
System.out.println();
```

```
System.out.println("*****Welcome To Admin Dashboard*****");
```

```
System.out.println();
```

```
while(true)
```

```
{
```



```

System.out.println("1.VIEW STUDENT \n2.DELETE STUDENT \n3.VIEW
COURSE \n4.ADD COURSE \n5.DELETE COURSE \n6.UPDATE
COURSE");
System.out.println("=====");
ch1=sc.nextInt();
switch(ch1)
{
case 1:AdminOperation.viewStudents();
break;
case 2:AdminOperation.deleteStudent();
break;
case 3:AdminOperation.viewCourse();
break;
case 4:AdminOperation.addCourse();
break;
case 5:AdminOperation.deleteCourse();
break;
case 6:AdminOperation.updateCourse();
break;
}
System.out.println();
System.out.println("'Admin' Do you want to Perform Other Operation Press 'y'
for Yess AND Press 'N' for No");
char choice=sc.next().charAt(0);
if(choice=='n')
{
break;
}

} //while
}
else
{
System.out.println("Incorrct Login ");
}

break;
case 2:if(StudentOperations.StudRegistration())
{
System.out.println("Successfully Registered..Please login");
}
else
{

```

```

System.out.println("Student Already Registered...Please Login");
}

break;

case 3:if(StudentOperations.Studlogin())
{

System.out.println("Login Successfully..!!");
System.out.println();
System.out.println("*****Welcome To Student Dashboard*****");
System.out.println();
while(true)
{
System.out.println("1.VIEW PROFILE \n2.UPDATE PROFILE \n3.ENROLL
COURSE \n4.VIEW ENROLL COURSE");
System.out.println("=====");
ch1=sc.nextInt();
switch(ch1)
{
case 1:StudentOperations.ViewProfile();
break;
case 2:StudentOperations.UpdateProfile();
break;
case 3:StudentOperations.CourseEnroll();
break;
case 4:StudentOperations.ViewEnrolledCourse();
break;
}
System.out.println();
System.out.println("'Student' Do you want to Perform Other Opearion Press 'y'
for continue AND 'n' for stop");
char choice=sc.next().charAt(0);
if(choice=='n')
{
break;
}
}
}
else
{

```

```

System.out.println("Incorrect Credentials..!! Or first Registered your self");
    }
    break;

    }//switch
//      System.out.println("Do you Want To Login...Press 'y' for Yess AND
Press 'N' for No");
//      char choice=sc.next().charAt(0);
//      if(choice=='n') {
//          break;
//      }
    }//while

}//main
}

```

## Output :-

```
workspace - Java - Core_JavaJDBC_Mysql_Student_Management_System/src/mai
File Edit Refactor Source Navigate Search Project Run Window
Problems Javadoc Declaration Console
MainJdbcApp [Java Application] C:\Program Files\Java\jre1.8.0_202\bin\javaw.

<<<<<<<<<<WELCOME TO STUDENT MANAGEMENT SYSTEM>>>>>>>>>>>>

Admin Login Or Student Login

1.ADMIN LOGIN
2.STUDENT REGISTRATION
3.STUDENT LOGIN
=====
1
Enter Email Id:
Admin@gmail.com
Enter the Password:
Admin@123
Login Successfully..!!

*****Welcome To Admin Dashboard*****

1.VIEW STUDENT
2.DELETE STUDENT
3.VIEW COURSE
4.ADD COURSE
5.DELETE COURSE
6.UPDATE COURSE
=====
```

```
workspace - Java - Core_JavaJDBC_Mysql_Student_Management_Syst
File Edit Refactor Source Navigate Search Project Run
Problems Javadoc Declaration Console
MainJdbcApp [Java Application] C:\Program Files\Java\jre1.8.0_202

<<<<<<<<<<WELCOME TO STUDENT MANAGEMENT SYSTEM>>>>>>>>>>>>

Admin Login Or Student Login

1.ADMIN LOGIN
2.STUDENT REGISTRATION
3.STUDENT LOGIN
=====
2
Enter Email Id:
Pooja@gmail.com
Enter the Password:
Pooja@123
Enter the Name:
Pooja
Enter the Mobile Number:
8788965432
Enter the Age:
22
Enter the Address:
Newasa
Enter the Date Of Birth:
2003-03-05
Enter the Gender:
Female
Successfully Registrated..Please login
Admin Login Or Student Login

1.ADMIN LOGIN
2.STUDENT REGISTRATION
3.STUDENT LOGIN
=====
```



## Admin Operation :-

In this File I have added All the Methods Of Admin.first admin Login the system. Admin can view the Profile of student, admin can delete this student . admin can add some courses ,admin can delete course etc.

```
package com.student;

import java.sql.Connection;
import java.sql.PreparedStatement;
import java.sql.ResultSet;
import java.util.Scanner;

public class AdminOperation
{
    static Connection con;
    static String course_name;
    static String Duration;
    static float course_fee;
    static String Email_id,Password;
    public static boolean AdminLogin() throws Exception {

        con=DatabaseConnection.getConnection();
        PreparedStatement pst;
        Scanner sc=new Scanner(System.in);
        System.out.println("Enter Email Id:");
        Email_id=sc.next();
        pst=con.prepareStatement("select * from AdminLogin where Email_id=?");
        pst.setString(1,Email_id );
        ResultSet rs=pst.executeQuery();

        if(rs.next())
        {
            System.out.println("Enter the Password:");
            Password=sc.next();

            if(rs.getString(2).contentEquals(Email_id)                &&
            rs.getString(3).contentEquals(Password))
            {
                return true;
            }
        }
    }
}
```

```

//                                System.out.println("Login succefully");
}
else
{
return false;
//System.out.println("Password Wrong...!!");

}
}
else

//System.out.println("Email Id not present Wrong...!!");
return false;
}
public static void viewStudents() throws Exception
{
con=DatabaseConnection.getConnection();
PreparedStatement pst=con.prepareStatement("select      *      from
Student_Registration");
ResultSet rs=pst.executeQuery();
System.out.println("STUD_ID\t\tEMAIL
ID\t\tPASSWORD\t\tNAME\t\tMOBILE\t\tAGE\t\tADDRESS\t\tDOB\t\t
GENDER");
System.out.println(" .....
.....");
while(rs.next())
{

System.out.println(rs.getInt(1)+"\t\t"+rs.getString(2)+"\t"+rs.getString(3)+"\t"+r
s.getString(4)+"\t"+rs.getString(5)+"\t"+rs.getInt(6)
+"\t"+rs.getString(7)+"\t"+rs.getString(8)+"\t"+rs.getString(9));
}

}

public static void viewCourse() throws Exception
{
con=DatabaseConnection.getConnection();
PreparedStatement pst=con.prepareStatement("select * from course");
ResultSet rs=pst.executeQuery();

```

```

System.out.println("CID\tCOURSE NAME\tDuration\tFee");
System.out.println(".....");
while(rs.next())
{

System.out.println(rs.getInt(1)+"\t"+rs.getString(2)+"\t"+rs.getString(3)+"\t"+r
s.getFloat(4));
}
}

public static void addCourse() throws Exception
{
con=DatabaseConnection.getConnection();
PreparedStatement pst;
Scanner sc=new Scanner(System.in);
System.out.print("Enter the course ID:");
int cid=sc.nextInt();
pst=con.prepareStatement("select * from course where cid=?");
pst.setInt(1, cid);
ResultSet rs=pst.executeQuery();
if(!rs.next())
{

System.out.println("Enter the Course Name:");
course_name=sc.next();
System.out.println("Enter the Course Duration:");
Duration=sc.next();
System.out.println("Enter the Course fee:");
course_fee=sc.nextFloat();

pst=con.prepareStatement("insert into course values(?,?,?,?)");
pst.setInt(1, cid);
pst.setString(2, course_name);
pst.setString(3, Duration);
pst.setFloat(4, course_fee);
int k=pst.executeUpdate();
if(k>0)
{
System.out.println("Course Inserted Successfully!!");
}

}
}

```



```

else
{
System.out.println("Course ID already Presents");
}
}
public static void deleteCourse() throws Exception
{
con=DatabaseConnection.getConnection();
PreparedStatement pst;
Scanner sc=new Scanner(System.in);
System.out.println("Enter Course Id To delete the Course:");
int cid=sc.nextInt();
pst=con.prepareStatement("select * from course where cid=?");
pst.setInt(1, cid);
ResultSet rs=pst.executeQuery();
if(rs.next())
{
pst=con.prepareStatement("delete from course where cid=?");
pst.setInt(1, cid);
int k=pst.executeUpdate();
if(k>0)
{
System.out.println("Course Deleted Successfully...!!");
}

}
else
{
System.out.println("Course Not Present");
}
}
public static void deleteStudent() throws Exception
{
con=DatabaseConnection.getConnection();
PreparedStatement pst;
Scanner sc=new Scanner(System.in);
System.out.println("Enter Student Id To delete the Student:");
int Stud_id=sc.nextInt();
pst=con.prepareStatement("select      *      from      Student_Registration      where
Stud_id=?");
pst.setInt(1, Stud_id);

```

```

ResultSet rs=pst.executeQuery();
if(rs.next())
{
pst=con.prepareStatement("delete      from      Student_Registration      where
Stud_id=?");
pst.setInt(1, Stud_id);
int k=pst.executeUpdate();
if(k>0)
{
System.out.println("Student Record Deleted Successfully...!!");
}

}
else
{
System.out.println("Student Record Not Present");
}
}
public static void updateCourse() throws Exception
{
con=DatabaseConnection.getConnection();
PreparedStatement pst;
Scanner sc=new Scanner(System.in);
System.out.println("Enter Course Id To Update the Course:");
int cid=sc.nextInt();
pst=con.prepareStatement("select * from course where cid=?");
pst.setInt(1, cid);
ResultSet rs=pst.executeQuery();
if(rs.next())
{
while(true)
{
System.out.println("Which Feild do you want to update");
System.out.println("=====");
System.out.println("1  UPDATE COURSE NAME   \n2 UPDATE COURSE
DURATION \n3 UPDATE COURSE FEE");
int ch=sc.nextInt();
switch(ch)
{
case 1: System.out.println("enter the Course Name To update");

```

```
course_name=sc.next();  
String str="update course set course_name=? where cid=?";
```

```
pst=con.prepareStatement(str);  
pst.setString(1, course_name);  
pst.setInt(2, cid);  
int k=pst.executeUpdate();  
if(k>0)  
{  
System.out.println("Record Updated Succesfully");  
}  
else  
{  
System.out.println("Not Updated...");  
}
```

```
break;
```

```
case 2:System.out.println("enter the Course Duration");  
Duration=sc.next();  
str="update course set Duration=? where cid=?";
```

```
pst=con.prepareStatement(str);  
pst.setString(1, Duration);  
pst.setInt(2, cid);  
k=pst.executeUpdate();  
if(k>0)  
{  
System.out.println("Record Updated Succesfully");  
}  
else  
{  
System.out.println("Not Updated...");  
}
```

```
break;
```

```
case 3:System.out.println("enter the Course Fees");  
course_fee=sc.nextFloat();  
str="update course set course_fee=? where cid=?";
```

```

pst=con.prepareStatement(str);
pst.setFloat(1, course_fee);
pst.setInt(2, cid);
k=pst.executeUpdate();
if(k>0)
{
System.out.println("Record Updated Succesfully");
}
else
{
System.out.println("Not Updated...");
}

break;
}
System.out.println();
System.out.println("Want to Update Other Records...Press 'y' for Yess AND
Press 'N' for No");
char choice=sc.next().charAt(0);
if(choice=='n')
{
break;
}
}
}
else
{
System.out.println("Course ID Not Present");
}
}

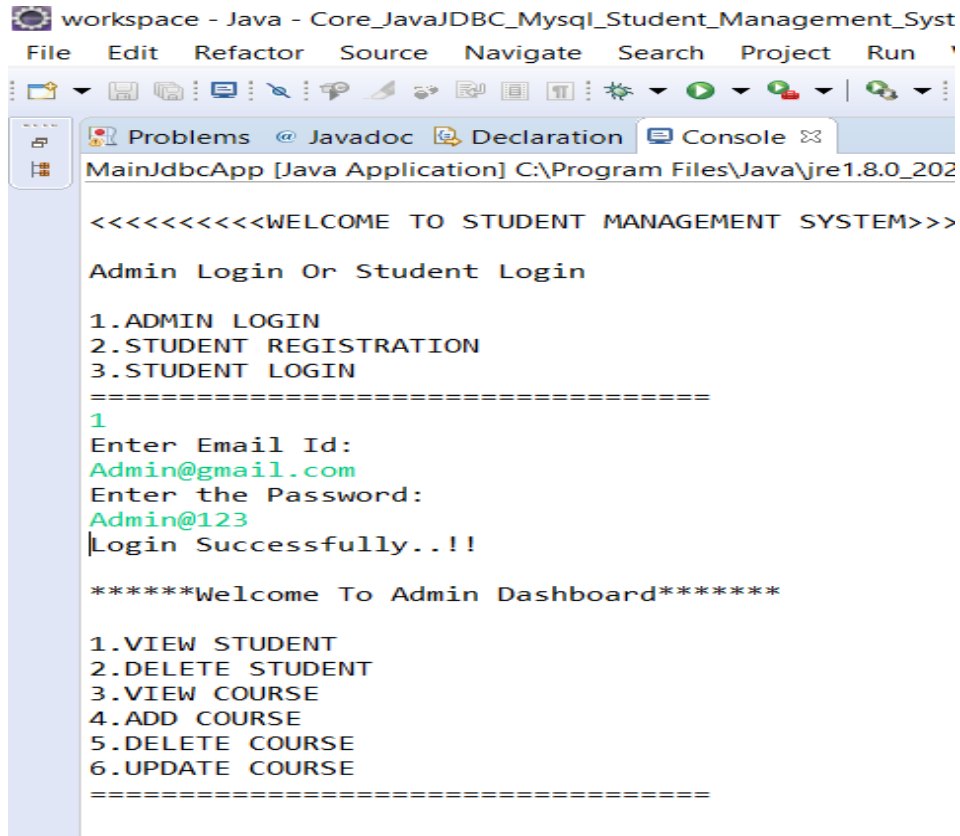
}

```

## OUTPUT:

### Admin Login:

**Admin** first login the system by entering email Id and Password.



```
workspace - Java - Core_JavaJDBC_Mysql_Student_Management_Syst
File Edit Refactor Source Navigate Search Project Run
MainJdbcApp [Java Application] C:\Program Files\Java\jre1.8.0_202
<<<<<<<<<<WELCOME TO STUDENT MANAGEMENT SYSTEM>>>
Admin Login Or Student Login
1.ADMIN LOGIN
2.STUDENT REGISTRATION
3.STUDENT LOGIN
=====
1
Enter Email Id:
Admin@gmail.com
Enter the Password:
Admin@123
Login Successfully..!!

*****Welcome To Admin Dashboard*****

1.VIEW STUDENT
2.DELETE STUDENT
3.VIEW COURSE
4.ADD COURSE
5.DELETE COURSE
6.UPDATE COURSE
=====
```

## View Registered Students:

After Login Admin can view the Registered students List:

```
workspace - Java - Core_JavaJDBC_Mysql_Student_Management_System/src/main/java/com/student/MainJDBCApp.java - Eclipse
File Edit Refactor Source Navigate Search Project Run Window Help

MainJdbcApp [Java Application] C:\Program Files\Java\jre1.8.0_202\bin\javaw.exe (28-Mar-2023, 2:33:22 PM)

<<<<<<<<<WELCOME TO STUDENT MANAGEMENT SYSTEM>>>>>>>>>

Admin Login Or Student Login

1.ADMIN LOGIN
2.STUDENT REGISTRATION
3.STUDENT LOGIN
=====
1
Enter Email Id:
Admin@gmail.com
Enter the Password:
Admin@123
Login Successfully...!!

*****Welcome To Admin Dashboard*****

1.VIEW STUDENT
2.DELETE STUDENT
3.VIEW COURSE
4.ADD COURSE
5.DELETE COURSE
6.UPDATE COURSE
=====
1
STUD_ID      EMAIL ID      PASSWORD      NAME      MOBILE      AGE      ADDRESS DOB      GENDER
-----
6      Dipali@gmail.com      Dipali@123      Dipali      8788060204      22      Pune      2000-06-11      Female
7      Prasad@gmail.com      Prasad@123      Prasad      9689381367      23      Pune      1999-09-03      Male
8      Savita@gmail.com      Savita@123      Savita      9876543210      22      Mumbai      2000-02-04      Female
9      Pranali@gmail.com      Pranali@123      Pranali      9876543215      23      Mumbai      1999-09-06      Female
10     Pooja@gmail.com      Pooja@123      Pooja      8788965432      22      Newasa      2003-03-05      Female

'Admin' Do you want to Perform Other Operation Press 'y' for Yess AND Press 'N' for No
```

## Mysql Records:-

```
mysql> select * from student_registration;
+-----+-----+-----+-----+-----+-----+-----+-----+-----+
| Stud_id | Email_id | Password | Full_Name | Mobile_No | age | Address | Date_Of_Birth | Gender |
+-----+-----+-----+-----+-----+-----+-----+-----+-----+
| 6 | Dipali@gmail.com | Dipali@123 | Deepali | 8788060204 | 22 | Pune | 2000-06-11 | Female |
| 7 | Prasad@gmail.com | Prasad@123 | Prasad | 9689381367 | 23 | Pune | 1999-09-03 | Male |
| 8 | Savita@gmail.com | Savita@123 | Savita | 9876543210 | 22 | Mumbai | 2000-02-04 | Female |
| 11 | shivani@gmail.com | Shivani@123 | Shivani | 7889345623 | 24 | Satara | 2000-12-23 | Female |
| 12 | pratik@gmail.com | Pratil@123 | Pratik | 1265894367 | 25 | Sangali | 1997-03-05 | Male |
| 13 | Shubham@gmail.com | Shubham@123 | Shubham | 3478549867 | 23 | Amravati | 1999-06-16 | Male |
| 15 | Dhanuuu@gmail.com | Dhanu@123 | Dhanu | 7083712577 | 24 | Vamborii | 1999-09-03 | Male |
+-----+-----+-----+-----+-----+-----+-----+-----+-----+
7 rows in set (0.00 sec)

mysql>
```

## View Course :

After Login Admin can view the course List:

```
workspace - Java - Core_JavaJDBC_Mysql_Student_Management_System/src/main/java/com/student/MainJDBCApp.java -
File Edit Refactor Source Navigate Search Project Run Window Help

MainJdbcApp [Java Application] C:\Program Files\Java\jre1.8.0_202\bin\javaw.exe (28-Mar-2023, 2:35:13 PM)

<<<<<<<<<WELCOME TO STUDENT MANAGEMENT SYSTEM>>>>>>>>>

Admin Login Or Student Login

1.ADMIN LOGIN
2.STUDENT REGISTRATION
3.STUDENT LOGIN
=====
1
Enter Email Id:
Admin@gmail.com
Enter the Password:
Admin@123
Login Successfully..!!

*****Welcome To Admin Dashboard*****

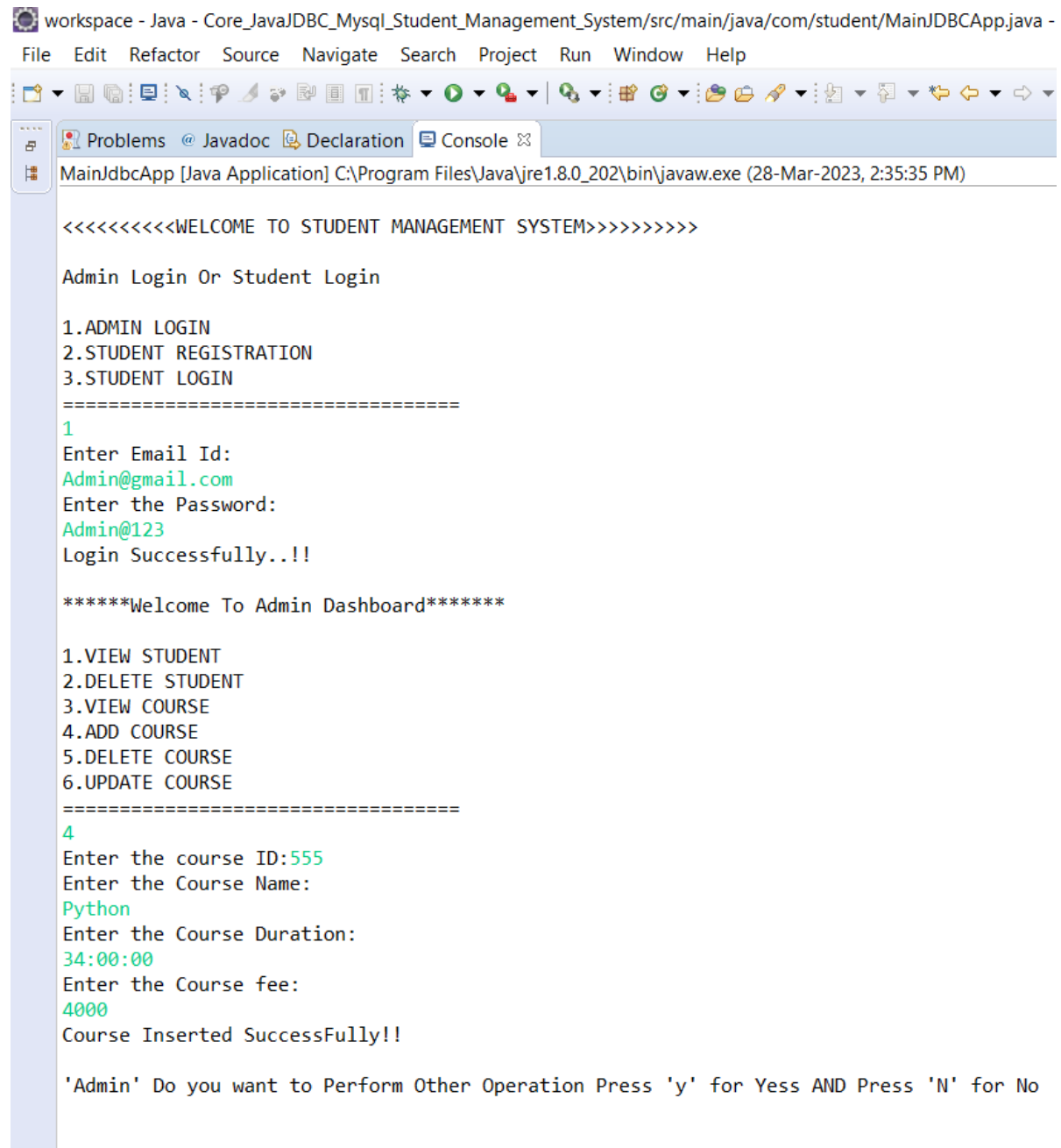
1.VIEW STUDENT
2.DELETE STUDENT
3.VIEW COURSE
4.ADD COURSE
5.DELETE COURSE
6.UPDATE COURSE
=====
3
|CID      | COURSE NAME | Duration | Fee      |
|-----|-----|-----|-----|
111      | Java        | 450:00:00 | 450000.0 |
222      | Python      | 300:00:00 | 35000.0  |
333      | Mysql       | 50:00:00  | 2000.0   |
444      | HTML        | 30:45:00  | 12000.0  |

'Admin' Do you want to Perform Other Operation Press 'y' for Yess AND Press 'N' for No
```

## Admin Add new course:

After Login Admin can Add the new course in the database:

Admin add course name, course duration And course Fee. So that Student can Enroll For that course.



```
workspace - Java - Core_JavaJDBC_Mysql_Student_Management_System/src/main/java/com/student/MainJdbcApp.java -
File Edit Refactor Source Navigate Search Project Run Window Help

MainJdbcApp [Java Application] C:\Program Files\Java\jre1.8.0_202\bin\javaw.exe (28-Mar-2023, 2:35:35 PM)

<<<<<<<<<WELCOME TO STUDENT MANAGEMENT SYSTEM>>>>>>>>

Admin Login Or Student Login

1.ADMIN LOGIN
2.STUDENT REGISTRATION
3.STUDENT LOGIN
=====
1
Enter Email Id:
Admin@gmail.com
Enter the Password:
Admin@123
Login Successfully..!!

*****Welcome To Admin Dashboard*****

1.VIEW STUDENT
2.DELETE STUDENT
3.VIEW COURSE
4.ADD COURSE
5.DELETE COURSE
6.UPDATE COURSE
=====
4
Enter the course ID:555
Enter the Course Name:
Python
Enter the Course Duration:
34:00:00
Enter the Course fee:
4000
Course Inserted Successfully!!

'Admin' Do you want to Perform Other Operation Press 'y' for Yess AND Press 'N' for No
```



## Mysql Course Table Records:-

```
mysql> desc course;
```

Field	Type	Null	Key	Default	Extra
Cid	int	NO	PRI	NULL	
course_name	varchar(100)	NO		NULL	
Duration	time	YES		NULL	
course_fee	float	YES		NULL	

```
4 rows in set (0.00 sec)
```

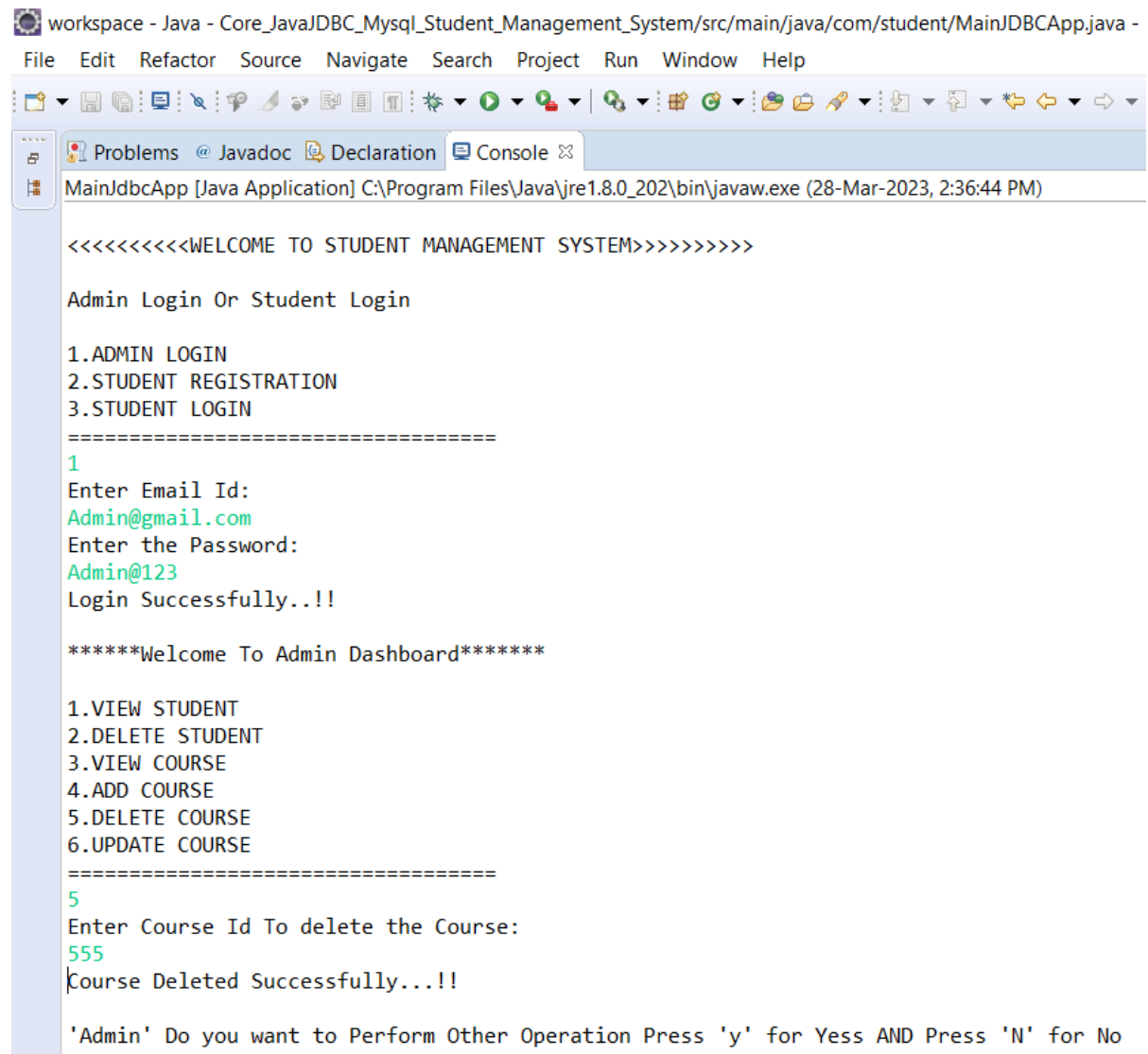
```
mysql> select * from course;
```

Cid	course_name	Duration	course_fee
111	Java	450:00:00	450000
222	Python	300:00:00	35000
333	Mysql	50:00:00	2000
444	OOPS	20:00:00	2000
555	Python	23:00:00	4000

```
5 rows in set (0.00 sec)
```

## Admin Delete course:

Admin can delete the course which is added by admin itself.



```
workspace - Java - Core_JavaJDBC_Mysql_Student_Management_System/src/main/java/com/student/MainJDBCApp.java -
File Edit Refactor Source Navigate Search Project Run Window Help

MainJdbcApp [Java Application] C:\Program Files\Java\jre1.8.0_202\bin\javaw.exe (28-Mar-2023, 2:36:44 PM)

<<<<<<<<<WELCOME TO STUDENT MANAGEMENT SYSTEM>>>>>>>>

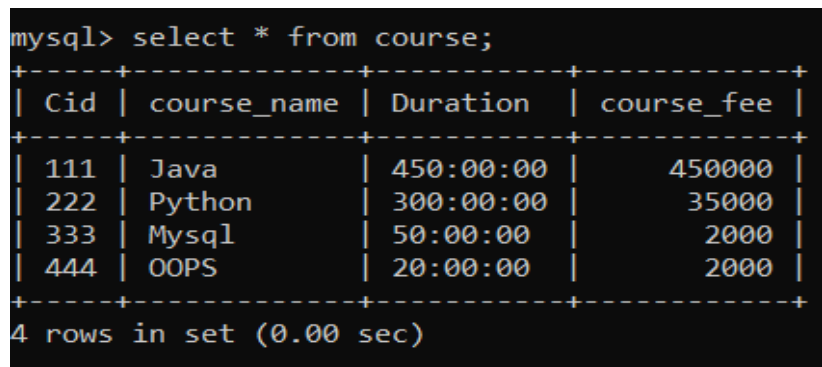
Admin Login Or Student Login

1.ADMIN LOGIN
2.STUDENT REGISTRATION
3.STUDENT LOGIN
=====
1
Enter Email Id:
Admin@gmail.com
Enter the Password:
Admin@123
Login Successfully..!!

*****Welcome To Admin Dashboard*****

1.VIEW STUDENT
2.DELETE STUDENT
3.VIEW COURSE
4.ADD COURSE
5.DELETE COURSE
6.UPDATE COURSE
=====
5
Enter Course Id To delete the Course:
555
Course Deleted Successfully...!!

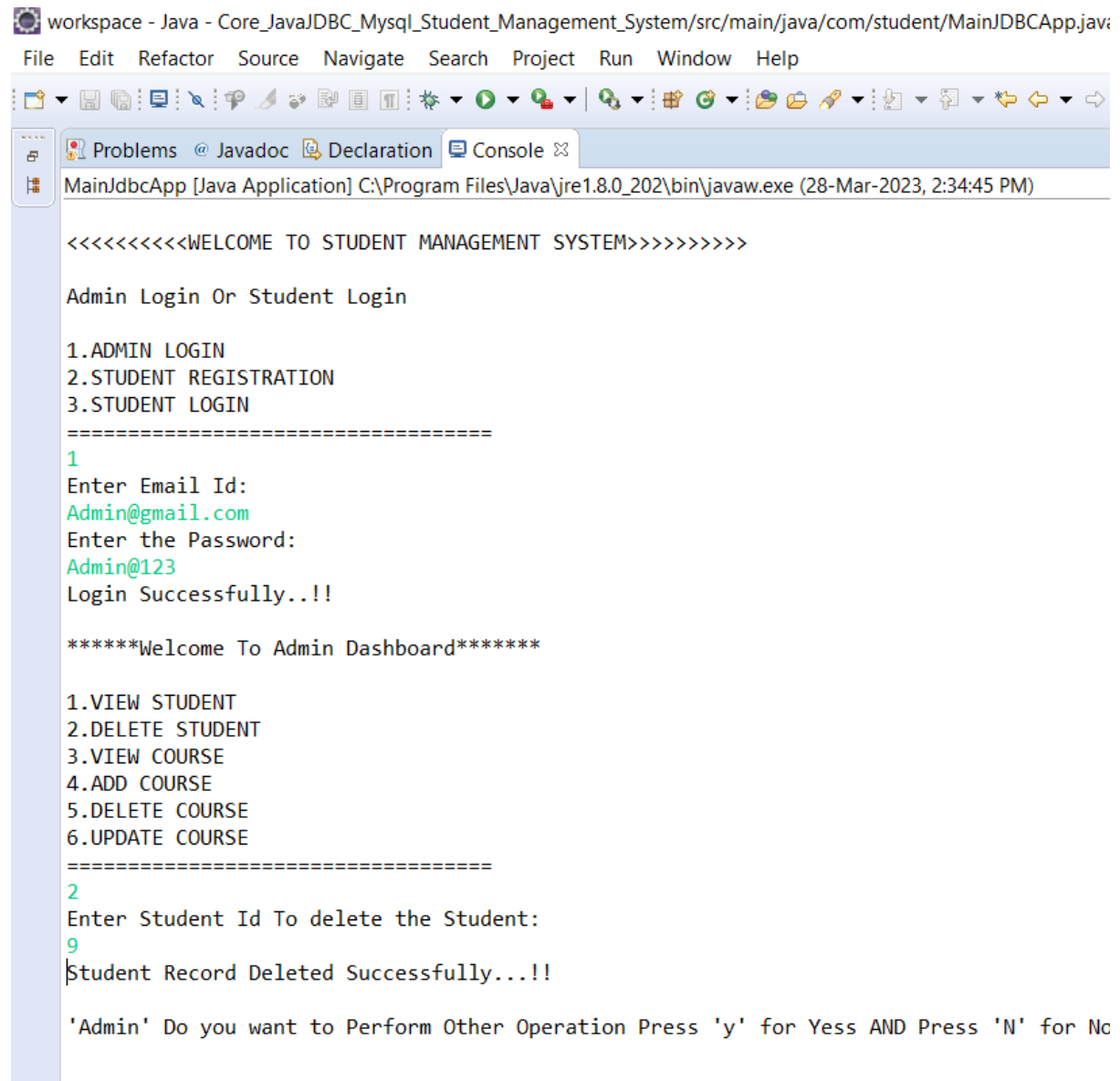
'Admin' Do you want to Perform Other Operation Press 'y' for Yess AND Press 'N' for No
```



```
mysql> select * from course;
+-----+-----+-----+-----+
| Cid | course_name | Duration | course_fee |
+-----+-----+-----+-----+
| 111 | Java        | 450:00:00 | 450000     |
| 222 | Python      | 300:00:00 | 35000      |
| 333 | Mysql       | 50:00:00  | 2000       |
| 444 | OOPS        | 20:00:00  | 2000       |
+-----+-----+-----+-----+
4 rows in set (0.00 sec)
```

## Admin Delete Registered Students:

Admin can delete the records of registered students:



```
workspace - Java - Core_JavaJDBC_Mysql_Student_Management_System/src/main/java/com/student/MainJDBCApp.jav:
File Edit Refactor Source Navigate Search Project Run Window Help
MainJdbcApp [Java Application] C:\Program Files\Java\jre1.8.0_202\bin\javaw.exe (28-Mar-2023, 2:34:45 PM)

<<<<<<<<<WELCOME TO STUDENT MANAGEMENT SYSTEM>>>>>>>>

Admin Login Or Student Login

1.ADMIN LOGIN
2.STUDENT REGISTRATION
3.STUDENT LOGIN
=====
1
Enter Email Id:
Admin@gmail.com
Enter the Password:
Admin@123
Login Successfully...!!

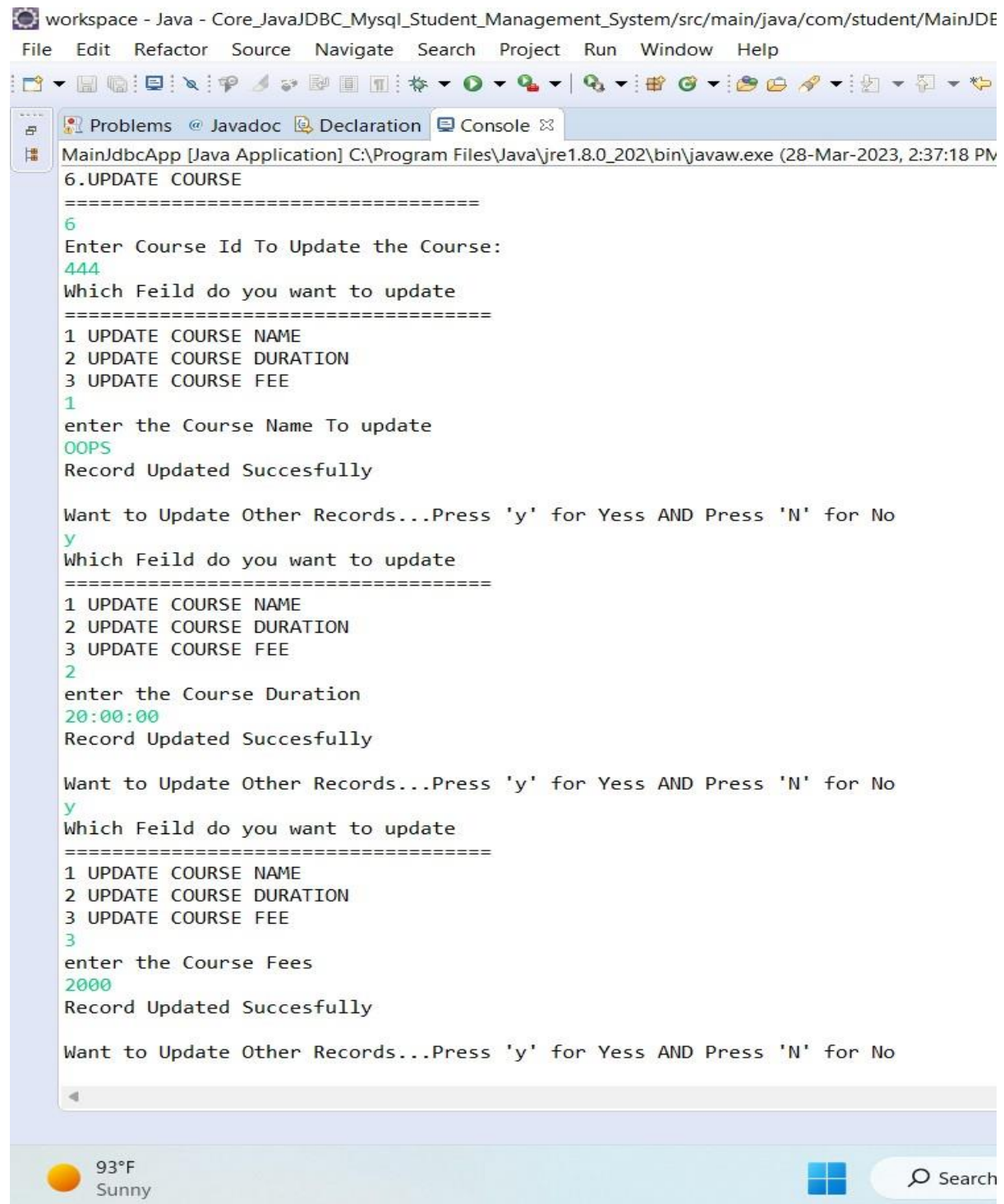
*****Welcome To Admin Dashboard*****

1.VIEW STUDENT
2.DELETE STUDENT
3.VIEW COURSE
4.ADD COURSE
5.DELETE COURSE
6.UPDATE COURSE
=====
2
Enter Student Id To delete the Student:
9
Student Record Deleted Successfully...!!

'Admin' Do you want to Perform Other Operation Press 'y' for Yess AND Press 'N' for No
```

## Admin Update the Course:

Admin Can Update the course. Admin update the course name, course duration , course fee.



The screenshot shows an IDE window titled "workspace - Java - Core\_JavaJDBC\_Mysql\_Student\_Management\_System/src/main/java/com/student/MainJDE". The console output for "MainJdbcApp [Java Application]" is as follows:

```
MainJdbcApp [Java Application] C:\Program Files\Java\jre1.8.0_202\bin\javaw.exe (28-Mar-2023, 2:37:18 PM)
6.UPDATE COURSE
=====
6
Enter Course Id To Update the Course:
444
Which Feild do you want to update
=====
1 UPDATE COURSE NAME
2 UPDATE COURSE DURATION
3 UPDATE COURSE FEE
1
enter the Course Name To update
OOPS
Record Updated Succesfully

Want to Update Other Records...Press 'y' for Yess AND Press 'N' for No
y
Which Feild do you want to update
=====
1 UPDATE COURSE NAME
2 UPDATE COURSE DURATION
3 UPDATE COURSE FEE
2
enter the Course Duration
20:00:00
Record Updated Succesfully

Want to Update Other Records...Press 'y' for Yess AND Press 'N' for No
y
Which Feild do you want to update
=====
1 UPDATE COURSE NAME
2 UPDATE COURSE DURATION
3 UPDATE COURSE FEE
3
enter the Course Fees
2000
Record Updated Succesfully

Want to Update Other Records...Press 'y' for Yess AND Press 'N' for No
```

The IDE interface includes a menu bar (File, Edit, Refactor, Source, Navigate, Search, Project, Run, Window, Help) and a toolbar with various icons. The bottom status bar shows a weather widget (93°F Sunny) and a search bar.

## Student Operation :-

In this File I have added All the Methods Of Student.first admin Login the system. Student can view the Profile of student, Student can Update the profile. Student can view the Course Can Enroll the course etc.

```
package com.student;

import java.sql.*;
import java.util.Scanner;
public class StudentOperations {

    static Connection con;
    static String
    Email_id,Password,Full_Name,Mobile_No,Address,Gender,Date_Of_Birth;
    static int age,Stud_id;

    public static boolean StudRegistration() throws Exception
    {
        con=DatabaseConnection.getConnection();
        PreparedStatement pst;
        Scanner sc=new Scanner(System.in);
        System.out.println("Enter Email Id:");
        Email_id=sc.next();
        pst=con.prepareStatement("select * from Student_Registration where
        Email_id=?");
        pst.setString(1,Email_id );

        ResultSet rs=pst.executeQuery();
        if(!rs.next())
        {
            System.out.println("Enter the Password:");
            Password=sc.next();
            System.out.println("Enter the Name:");
            Full_Name=sc.next();
            System.out.println("Enter the Mobile Number:");
            Mobile_No=sc.next();
            System.out.println("Enter the Age:");
            age=sc.nextInt();
            System.out.println("Enter the Address:");
            Address=sc.next();
            System.out.println("Enter the Date Of Birth:");
            Date_Of_Birth=sc.next();
```

```

System.out.println("Enter the Gender:");
Gender=sc.next();
pst=con.prepareStatement("insert                                into
Student_Registration(Email_id>Password,Full_Name,Moblie_No,age,Address,
Date_Of_Birth, Gender) values(?,?,?, ?, ?, ?, ?) ");
pst.setString(1, Email_id);
pst.setString(2, Password);
pst.setString(3, Full_Name);
pst.setString(4, Mobile_No);
pst.setInt(5, age);
pst.setString(6, Address);
pst.setString(7, Date_Of_Birth);
pst.setString(8, Gender);

int k=pst.executeUpdate();
if(k>0)
{
//          System.out.println("Record Insertted successfully");
return true;
}
else
{
return false;
}

}
else
// System.out.println("Student Email Already Presents");

return false;

}

public static boolean Studlogin() throws Exception
{
con=DatabaseConnection.getConnection();
PreparedStatement pst;
Scanner sc=new Scanner(System.in);
System.out.println("Enter Email Id:");
Email_id=sc.next();
pst=con.prepareStatement("select    *    from    Student_Registration    where
Email_id=?");

```

```

pst.setString(1,Email_id );
ResultSet rs=pst.executeQuery();

if(rs.next())
{
System.out.println("Enter the Password:");
Password=sc.next();

if(rs.getString(2).contentEquals(Email_id)
rs.getString(3).contentEquals(Password))
{
return true;
//System.out.println("Login succefully");
}
else
{
return false;
//System.out.println("Password Wrong ...First Register Your self");
}
}
else

//System.out.println("Email sId not present Wrong ...First Register Your self");

return false;
}

public static void CourseEnroll() throws SQLException
{

Scanner sc=new Scanner(System.in);
PreparedStatement pst;
System.out.println("Which Course Do You Want To Do");
pst=con.prepareStatement("select * from course ");
ResultSet rs=pst.executeQuery();
System.out.println("ID\tCName\tDuration\tFee");
System.out.println("_____");
String Email_id=StudentOperations.Email_id;
while(rs.next())
{

System.out.println(rs.getInt(1)+"=
"+rs.getString(2)+"\t"+rs.getString(3)+"\t"+rs.getFloat(4));

```

```

    }
    while(true)
    {
        System.out.println("Enter Your choice:");
        int ch1=sc.nextInt();
        switch(ch1)
        {
            case 111:
                pst=con.prepareStatement("select Stud_id from Student_Registration where
                Email_id=?");

                pst.setString(1, Email_id);
                ResultSet rs1=pst.executeQuery();

                while(rs1.next())
                {
                    Stud_id=rs1.getInt(1);
                }
                int Cid=111;
                System.out.println("Pay course fee");
                float fees=sc.nextFloat();
                pst=con.prepareStatement("insert      into      EnrollCourse(Stud_id,Cid,fees)
                values(?,?,?)");
                pst.setInt(1, Stud_id);
                pst.setInt(2, Cid);
                pst.setFloat(3, fees);
                int k=pst.executeUpdate();
                if(k>0)
                {
                    System.out.println("Course Enroll Successfully ..... !!");
                }
                else
                {
                    System.out.println("Not Enroll");
                }
                break;

            case 222:
                pst=con.prepareStatement("select Stud_id from Student_Registration where
                Email_id=?");

                pst.setString(1, Email_id);

```



```

rs1=pst.executeQuery();

while(rs1.next())
{
Stud_id=rs1.getInt(1);
}
Cid=222;
System.out.println("Pay course fee");
fees=sc.nextFloat();
pst=con.prepareStatement("insert      into      EnrollCourse(Stud_id,Cid,fees)
values(?,?,?)");
pst.setInt(1, Stud_id);
pst.setInt(2, Cid);
pst.setFloat(3, fees);
k=pst.executeUpdate();
if(k>0)
{
System.out.println("Course Enroll Successfully ..... !!");
}
else
{
System.out.println("Not Enroll");
}
break;

case 333:
pst=con.prepareStatement("select  Stud_id  from  Student_Registration where
Email_id=?");

pst.setString(1, Email_id);
rs1=pst.executeQuery();

while(rs1.next())
{
Stud_id=rs1.getInt(1);
}
Cid=333;
System.out.println("Pay course fee");
fees=sc.nextFloat();
pst=con.prepareStatement("insert      into      EnrollCourse(Stud_id,Cid,fees)
values(?,?,?)");
pst.setInt(1, Stud_id);
pst.setInt(2, Cid);

```

```

pst.setFloat(3, fees);
k=pst.executeUpdate();
if(k>0)
{
System.out.println("Course Enroll Successfully ..... !!");
}
else
{
System.out.println("Not Enroll");
}
break;

```

case 444:

```

pst=con.prepareStatement("select Stud_id from Student_Registration where
Email_id=?");

```

```

pst.setString(1, Email_id);
rs1=pst.executeQuery();

```

```

while(rs1.next())
{
Stud_id=rs1.getInt(1);
}
Cid=444;
System.out.println("Pay course fee");
fees=sc.nextFloat();
pst=con.prepareStatement("insert      into      EnrollCourse(Stud_id,Cid,fees)
values(?,?,?)");
pst.setInt(1, Stud_id);
pst.setInt(2, Cid);
pst.setFloat(3, fees);
k=pst.executeUpdate();
if(k>0)
{
System.out.println("Course Enroll Successfully ..... !!");
}
else
{
System.out.println("Not Enroll");
}
break;

```

```

case 555:
pst=con.prepareStatement("select Stud_id from Student_Registration where
Email_id=?");

pst.setString(1, Email_id);
rs1=pst.executeQuery();

while(rs1.next())
{
Stud_id=rs1.getInt(1);
}
Cid=555;
System.out.println("Pay course fee");
fees=sc.nextFloat();
pst=con.prepareStatement("insert      into      EnrollCourse(Stud_id,Cid,fees)
values(?,?,?)");
pst.setInt(1, Stud_id);
pst.setInt(2, Cid);
pst.setFloat(3, fees);
k=pst.executeUpdate();
if(k>0)
{
System.out.println("Course Enroll Successfully ..... !!");
}
else
{
System.out.println("Not Enroll");
}
break;

case 666:
pst=con.prepareStatement("select Stud_id from Student_Registration where
Email_id=?");

pst.setString(1, Email_id);
rs1=pst.executeQuery();

while(rs1.next())
{
Stud_id=rs1.getInt(1);
}

```

```

Cid=666;
System.out.println("Pay course fee");
fees=sc.nextFloat();
pst=con.prepareStatement("insert      into      EnrollCourse(Stud_id,Cid,fees)
values(?,?,?)");
pst.setInt(1, Stud_id);
pst.setInt(2, Cid);
pst.setFloat(3, fees);
k=pst.executeUpdate();
if(k>0)
{
System.out.println("Course Enroll Successfully ..... !!");
}
else
{
System.out.println("Not Enroll");
}
break;

}
System.out.println();
System.out.println("Want to Enroll Other Courses ... Press 'n' for No and Press 'y'
for Yes");
char choice=sc.next().charAt(0);
if(choice=='n')
{
break;
}
}
}

```

```

public static void ViewEnrolledCourse() throws Exception
{
PreparedStatement pst;
String Email_id=StudentOperations.Email_id;
pst=con.prepareStatement("select
Full_Name,Mobile_No,Email_id,course_name,Duration,   course_fee   from
Student_Registration s,course c,EnrollCourse e where Email_id=? AND
s.Stud_id=e.Stud_id AND c.Cid=e.Cid");
pst.setString(1, Email_id);
ResultSet rs=pst.executeQuery();

```

```

System.out.println("FULL
NAME\tMOBILE_NO\tEMAIL_ID\t\tCOURSE_NAME\tDURATION\tCOUR
SE_FEE");
System.out.println(".....
...");
while(rs.next())
{
System.out.println(rs.getString("Full_Name")+"\t"+rs.getString("Mobile_No")
+"\t"+rs.getString("Email_id")+"\t"+rs.getString("course_name")+"\t"+rs.getS
tring("Duration")+"\t"+rs.getFloat("course_fee"));

}
}

```

```

public static void ViewProfile() throws Exception
{
con=DatabaseConnection.getConnection();
PreparedStatement pst;
Scanner sc=new Scanner(System.in);
String Email_id=StudentOperations.Email_id;
pst=con.prepareStatement("select * from Student_Registration where
Email_id=?");
pst.setString(1, Email_id);
ResultSet rs=pst.executeQuery();
System.out.println("ID\tEMAIL_ADDRESS\t\tPASSWORD\tNAME\tMOBIL
E_NUMBER\tAGE\tADDRESS\t\tDATE_OF\t\tGENDER");
System.out.println(".....
.....");
while(rs.next())
{
System.out.println(rs.getInt(1)+"\t"+rs.getString(2)+"\t"+rs.getString(3)+"\t"+rs
.getString(4)+"\t"+rs.getString(5)+"\t"+rs.getInt(6)+"\t"+rs.getString(7)+"\t"+r
s.getString(8)+"\t"+rs.getString(9));
}
}

```

```

public static void UpdateProfile() throws Exception
{
con=DatabaseConnection.getConnection();
//create a statement object
Statement st=con.createStatement();
Scanner sc=new Scanner(System.in);
String Email_id=StudentOperations.Email_id;

```

```

int ch;
PreparedStatement pst;
pst=con.prepareStatement("select * from Student_Registration where
Email_id=?");
pst.setString(1, Email_id);
ResultSet rs=pst.executeQuery();
if(rs.next())
{
while(true)
{
System.out.println("Which Feild do you want to update");
System.out.println();
System.out.println("1 UPDATE NAME \n2 UPDATE PASSWORD \n3
UPDATE MOBILE NUMBER \n4 AGE \n5 ADDRESS \n6 DATE_Of_BIRTH
\n7 GENDER");
System.out.println("=====");
ch=sc.nextInt();

switch(ch)
{
case 1:
System.out.println("enter the ename");
Full_Name=sc.next();
String str="update Student_Registration set Full_Name=? where Email_id=?";
//System.out.println(str);
pst=con.prepareStatement(str);
pst.setString(1, Full_Name);
pst.setString(2, Email_id);
int k=pst.executeUpdate();
if(k>0)
{
System.out.println("Record Updated Succesfully");
}
else
{
System.out.println("Not Updated ... ");
}
break;

// case 2:
// System.out.println("enter the Email");
// String Email=sc.next();
// str="update Student_Registration set

```

```

Email_id=? where Email_id=?";
//
//                                     // System.out.println(str);
//                                     pst=con.prepareStatement(str);
//                                     pst.setString(1, Email_id);
//                                     pst.setInt(2, _id);
//                                     k=pst.executeUpdate();
//                                     if(k>0)
//                                     {
//                                     System.out.println("Record
Updated Succesfully");
//                                     }
//                                     else
//                                     {
//                                     System.out.println("Not
Updated...");
//                                     }
//                                     break;

```

```

case 2:
System.out.println("enter the Password");
Password=sc.next();
str="update Student_Registration set Password=? where Email_id=?";
// System.out.println(str);
pst=con.prepareStatement(str);
pst.setString(1, Password);
pst.setString(2, Email_id);
k=pst.executeUpdate();
if(k>0)
{
System.out.println("Record Updated Succesfully");
}
else
{
System.out.println("Not Updated...");
}
break;

```

```

case 3:
System.out.println("enter the Mobile number");
Mobile_No=sc.next();
str="update Student_Registration set Mobile_No=? where Email_id=?";

```

```

// System.out.println(str);
pst=con.prepareStatement(str);
pst.setString(1, Mobile_No);
pst.setString(2, Email_id);
k=pst.executeUpdate();
if(k>0)
{
System.out.println("Record Updated Succesfully");
}
else
{
System.out.println("Not Updated...");
}
break;

case 4:
System.out.println("enter the Age");
age=sc.nextInt();
str="update Student_Registration set age=? where Email_id=?";
// System.out.println(str);
pst=con.prepareStatement(str);
pst.setInt(1, age);
pst.setString(2, Email_id);
k=pst.executeUpdate();
if(k>0)
{
System.out.println("Record Updated Succesfully");
}
else
{
System.out.println("Not Updated...");
}
break;

case 5:
System.out.println("enter the Address");
Address=sc.next();
str="update Student_Registration set Address=? where Email_id=?";
// System.out.println(str);
pst=con.prepareStatement(str);
pst.setString(1, Address);
pst.setString(2, Email_id);
k=pst.executeUpdate();

```



```

if(k>0)
{
System.out.println("Record Updated Succesfully");
}
else
{
System.out.println("Not Updated...");
}
break;

case 6:
System.out.println("enter the Date_Of_Birth");
Date_Of_Birth=sc.next();
str="update Student_Registration set Date_Of_Birth=? where Email_id=?";
// System.out.println(str);
pst=con.prepareStatement(str);
pst.setString(1,Date_Of_Birth);
pst.setString(2, Email_id);
k=pst.executeUpdate();
if(k>0)
{
System.out.println("Record Updated Succesfully");
}
else
{
System.out.println("Not Updated...");
}
break;

case 7:
System.out.println("enter the Gender");
Gender=sc.next();
str="update Student_Registration set Gender=? where Email_id=?";
// System.out.println(str);
pst=con.prepareStatement(str);
pst.setString(1,Gender);
pst.setString(2, Email_id);
k=pst.executeUpdate();
if(k>0)
{
System.out.println("Record Updated Succesfully");
}
else

```

```
{
System.out.println("Not Updated...");
}
break;
}
System.out.println();
System.out.println("Want to Update Other Records...Press 'y' for Yess AND
Press 'N' for No");
char choice=sc.next().charAt(0);
if(choice=='n')
{
break;
}

}

}
else
{
System.out.println("ID Not Present");
}

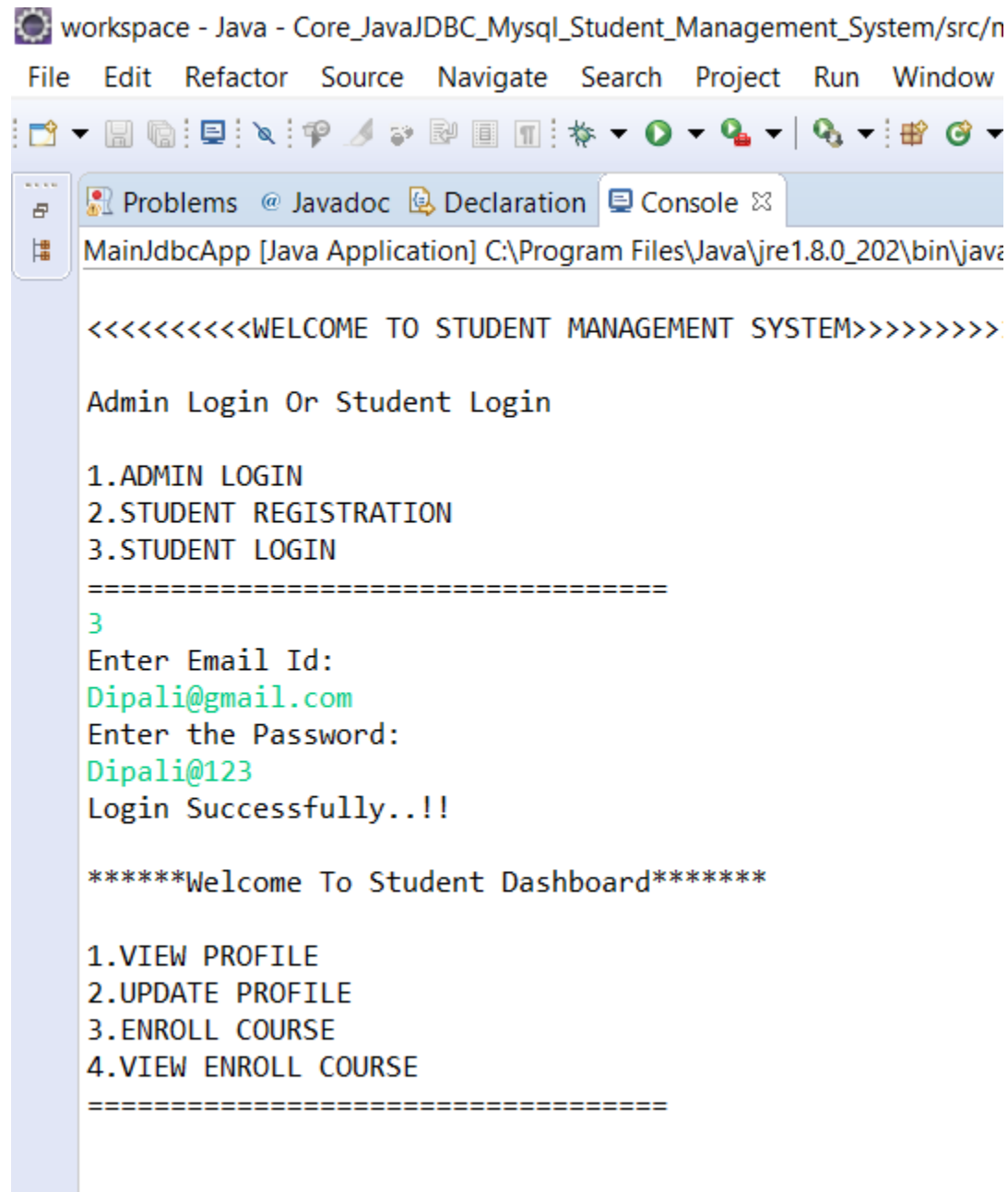
}

}
```

## Output:-

### Studnet Login:

**Student** first login the system by entering email Id and Password.



```
workspace - Java - Core_JavaJDBC_Mysql_Student_Management_System/src/n
File Edit Refactor Source Navigate Search Project Run Window
MainJdbcApp [Java Application] C:\Program Files\Java\jre1.8.0_202\bin\java
<<<<<<<<<<WELCOME TO STUDENT MANAGEMENT SYSTEM>>>>>>>>>
Admin Login Or Student Login
1.ADMIN LOGIN
2.STUDENT REGISTRATION
3.STUDENT LOGIN
=====
3
Enter Email Id:
Dipali@gmail.com
Enter the Password:
Dipali@123
Login Successfully..!!

*****Welcome To Student Dashboard*****

1.VIEW PROFILE
2.UPDATE PROFILE
3.ENROLL COURSE
4.VIEW ENROLL COURSE
=====
```

## Student Registration Table Structure:-

```
mysql> desc student_registration;
```

Field	Type	Null	Key	Default	Extra
Stud_id	int	NO	PRI	NULL	auto_increment
Email_id	varchar(50)	NO	UNI	NULL	
Password	varchar(50)	NO		NULL	
Full_Name	varchar(100)	NO		NULL	
Mobile_No	varchar(50)	NO	UNI	NULL	
age	int	YES		NULL	
Address	varchar(100)	YES		NULL	
Date_Of_Birth	date	YES		NULL	
Gender	varchar(50)	YES		NULL	

9 rows in set (0.00 sec)

```
mysql> select * from student_registration;
```

Stud_id	Email_id	Password	Full_Name	Mobile_No	age	Address	Date_Of_Birth	Gender
6	Dipali@gmail.com	Dipali@123	Deepali	8788060204	22	Pune	2000-06-11	Female
7	Prasad@gmail.com	Prasad@123	Prasad	9689381367	23	Pune	1999-09-03	Male
8	Savita@gmail.com	Savita@123	Savita	9876543210	22	Mumbai	2000-02-04	Female
11	shivani@gmail.com	Shivani@123	Shivani	7889345623	24	Satara	2000-12-23	Female
12	pratik@gmail.com	Pratil@123	Pratik	1265894367	25	Sangali	1997-03-05	Male
13	Shubham@gmail.com	Shubham@123	Shubham	3478549867	23	Amravati	1999-06-16	Male
15	Dhanuuu@gmail.com	Dhanu@123	Dhanu	7083712577	24	Vamborii	1999-09-03	Male

7 rows in set (0.00 sec)

```
mysql>
```

## Studnet View Profile:

After login Student can view the Profile.

```
workspace - Java - Core_JavaJDBC_Mysql_Student_Management_System/src/main/java/com/student/MainJDBCApp.java - Eclipse
File Edit Refactor Source Navigate Search Project Run Window Help

MainJdbcApp [Java Application] C:\Program Files\Java\jre1.8.0_202\bin\javaw.exe (28-Mar-2023, 3:45:17 PM)

<<<<<<<<<WELCOME TO STUDENT MANAGEMENT SYSTEM>>>>>>>>>>>>

Admin Login Or Student Login

1.ADMIN LOGIN
2.STUDENT REGISTRATION
3.STUDENT LOGIN
=====
3
Enter Email Id:
Dipali@gmail.com
Enter the Password:
Dipali@123
Login Successfully...!!

*****Welcome To Student Dashboard*****

1.VIEW PROFILE
2.UPDATE PROFILE
3.ENROLL COURSE
4.VIEW ENROLL COURSE
=====
1
ID      EMAIL_ADDRESS      PASSWORD      NAME      MOBILE_NUMBER  AGE      ADDRESS      DATE_OF_BIRTH  GENDER
-----
6       Dipali@gmail.com    Dipali@123    Dipali    8788060204     22      Pune         2000-06-11     Female

'Student' Do you want to Perform Other Opearion Press 'y' for continue AND 'n' for stop
```

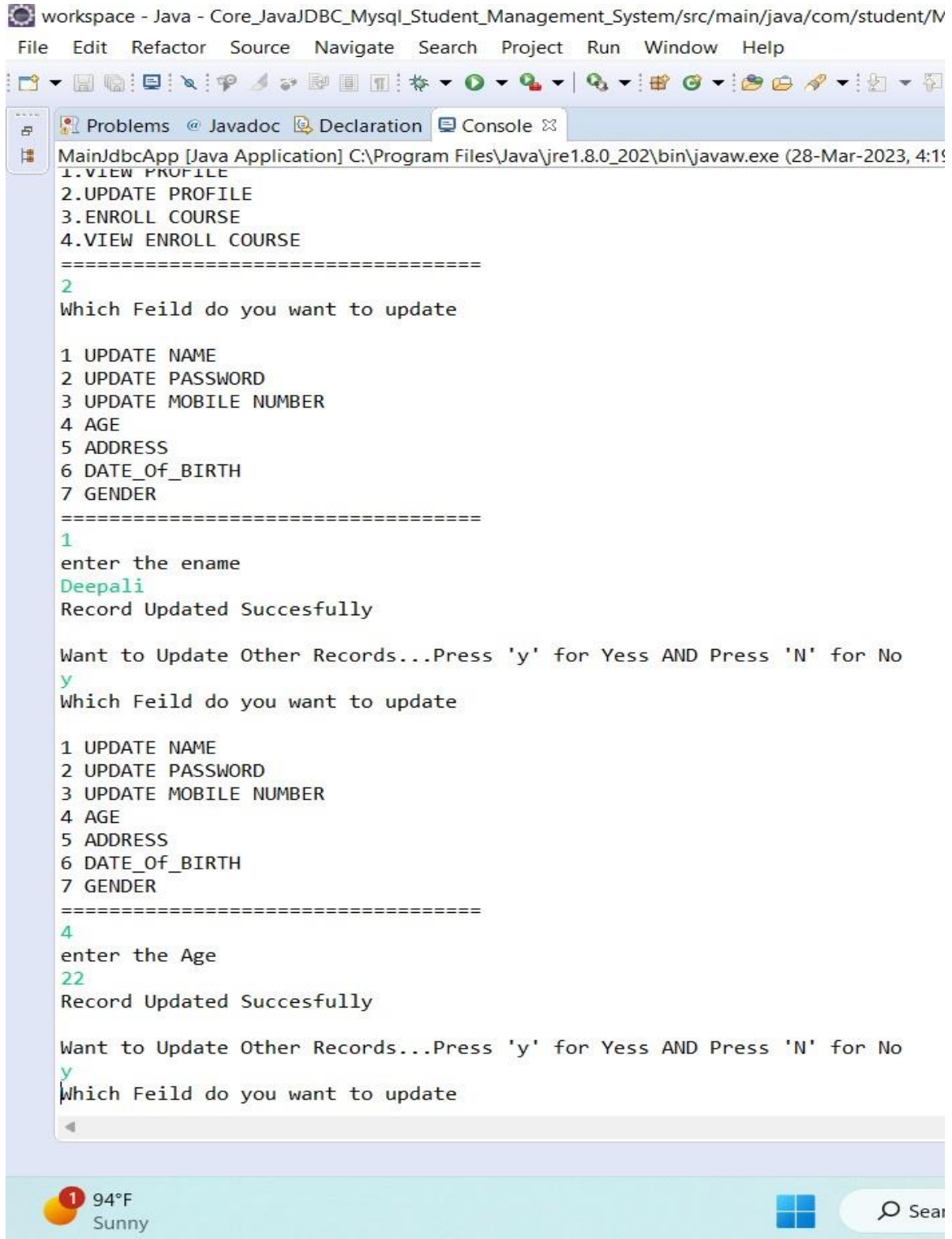
## Student Registration table:-

```
mysql> select * from student_registration;
+-----+-----+-----+-----+-----+-----+-----+-----+-----+
| Stud_id | Email_id      | Password      | Full_Name | Mobile_No | age | Address | Date_Of_Birth | Gender |
+-----+-----+-----+-----+-----+-----+-----+-----+-----+
| 6       | Dipali@gmail.com | Dipali@123    | Deepali   | 8788060204 | 22  | Pune    | 2000-06-11    | Female |
| 7       | Prasad@gmail.com | Prasad@123    | Prasad    | 9689381367 | 23  | Pune    | 1999-09-03    | Male   |
| 8       | Savita@gmail.com | Savita@123    | Savita    | 9876543210 | 22  | Mumbai  | 2000-02-04    | Female |
| 11      | shivani@gmail.com | Shivani@123   | Shivani   | 7889345623 | 24  | Satara  | 2000-12-23    | Female |
| 12      | pratik@gmail.com | Pratil@123    | Pratik    | 1265894367 | 25  | Sangali | 1997-03-05    | Male   |
| 13      | Shubham@gmail.com | Shubham@123   | Shubham   | 3478549867 | 23  | Amravati | 1999-06-16    | Male   |
| 15      | Dhanuuu@gmail.com | Dhanu@123     | Dhanu     | 7083712577 | 24  | Vamborii | 1999-09-03    | Male   |
+-----+-----+-----+-----+-----+-----+-----+-----+-----+
7 rows in set (0.00 sec)

mysql>
```

## Studnet Update Profile:

After login Student can update profile based on name, address , age password, emailid, mobile no etc.



```
workspace - Java - Core_JavaJDBC_Mysql_Student_Management_System/src/main/java/com/student/M
File Edit Refactor Source Navigate Search Project Run Window Help
MainJdbcApp [Java Application] C:\Program Files\Java\jre1.8.0_202\bin\javaw.exe (28-Mar-2023, 4:15)
1.VIEW PROFILE
2.UPDATE PROFILE
3.ENROLL COURSE
4.VIEW ENROLL COURSE
=====
2
Which Feild do you want to update

1 UPDATE NAME
2 UPDATE PASSWORD
3 UPDATE MOBILE NUMBER
4 AGE
5 ADDRESS
6 DATE_OF_BIRTH
7 GENDER
=====
1
enter the ename
Deepali
Record Updated Succesfully

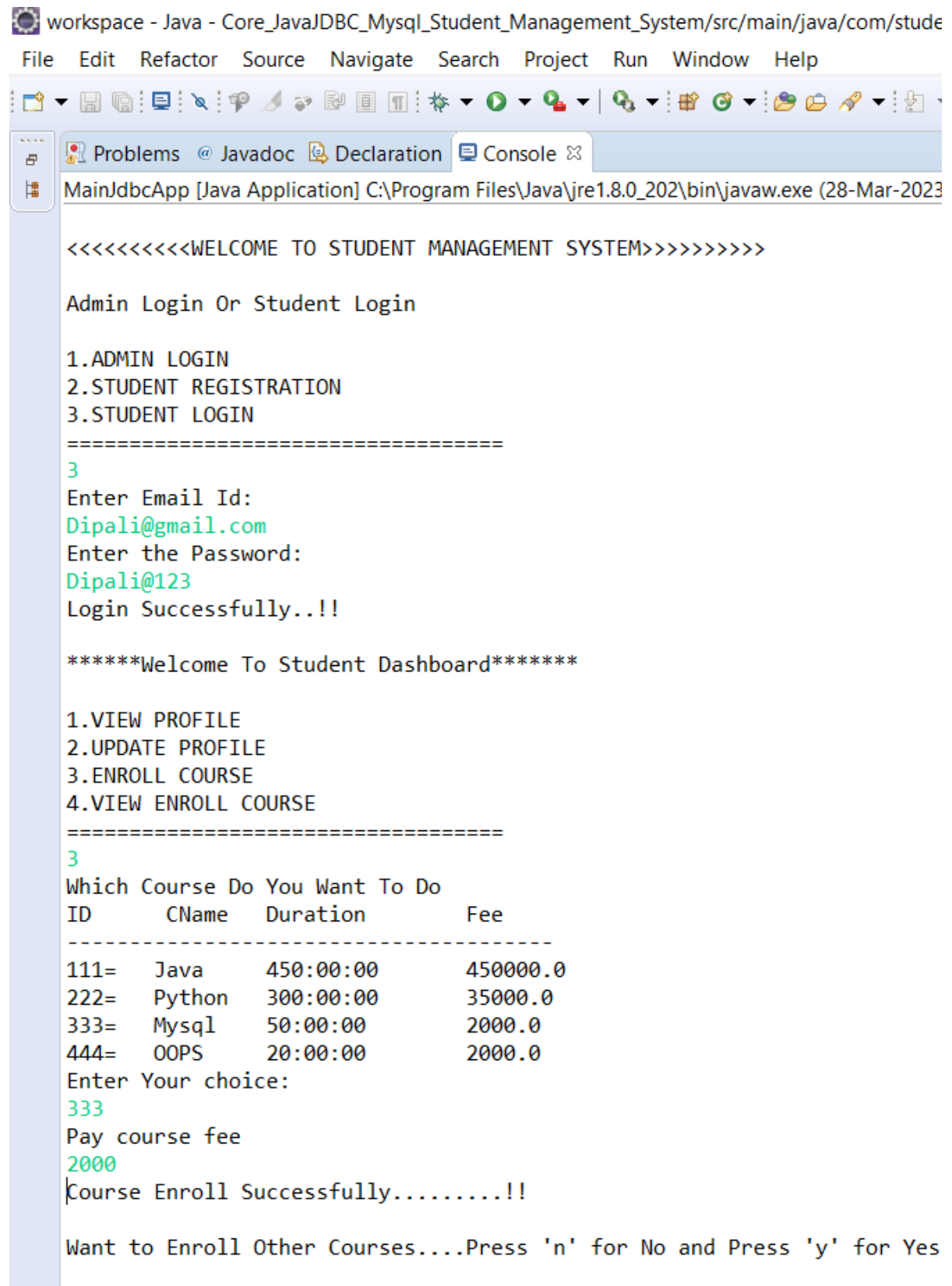
Want to Update Other Records...Press 'y' for Yess AND Press 'N' for No
y
Which Feild do you want to update

1 UPDATE NAME
2 UPDATE PASSWORD
3 UPDATE MOBILE NUMBER
4 AGE
5 ADDRESS
6 DATE_OF_BIRTH
7 GENDER
=====
4
enter the Age
22
Record Updated Succesfully

Want to Update Other Records...Press 'y' for Yess AND Press 'N' for No
y
Which Feild do you want to update
```

## Studnet Enroll course:

After login Student can Enroll the course which is added by only Admin.



```
workspace - Java - Core_JavaJDBC_Mysql_Student_Management_System/src/main/java/com/stude
File Edit Refactor Source Navigate Search Project Run Window Help
MainJdbcApp [Java Application] C:\Program Files\Java\jre1.8.0_202\bin\javaw.exe (28-Mar-2023)

<<<<<<<<<<WELCOME TO STUDENT MANAGEMENT SYSTEM>>>>>>>>>

Admin Login Or Student Login

1.ADMIN LOGIN
2.STUDENT REGISTRATION
3.STUDENT LOGIN
=====
3
Enter Email Id:
Dipali@gmail.com
Enter the Password:
Dipali@123
Login Successfully..!!

*****Welcome To Student Dashboard*****

1.VIEW PROFILE
2.UPDATE PROFILE
3.ENROLL COURSE
4.VIEW ENROLL COURSE
=====
3
Which Course Do You Want To Do
ID      CName    Duration    Fee
-----
111=    Java      450:00:00    450000.0
222=    Python    300:00:00    35000.0
333=    Mysql     50:00:00     2000.0
444=    OOPS      20:00:00     2000.0
Enter Your choice:
333
Pay course fee
2000
Course Enroll Successfully.....!!

Want to Enroll Other Courses....Press 'n' for No and Press 'y' for Yes
```

## Enroll Course table in Mysql:-

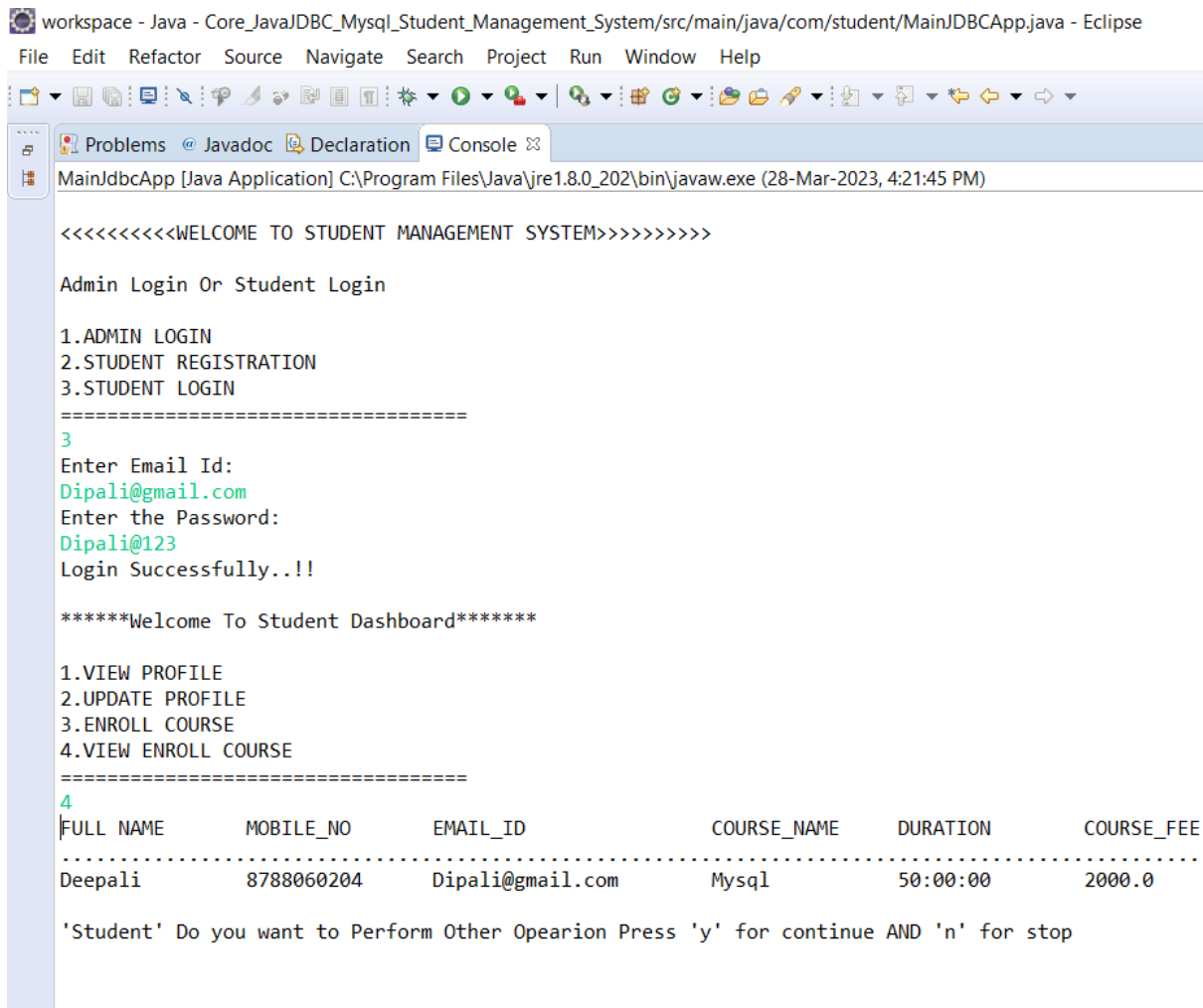
```
mysql> select * from enrollcourse;
+-----+-----+-----+-----+
| ceID | Stud_id | Cid | fees |
+-----+-----+-----+-----+
| 1 | 6 | 333 | 2000 |
| 2 | 8 | 333 | 2000 |
| 3 | 12 | 222 | 35000 |
| 4 | 13 | 444 | 2000 |
| 5 | 13 | 111 | 450000 |
+-----+-----+-----+-----+
5 rows in set (0.00 sec)
```

```
mysql> select * from course;
+-----+-----+-----+-----+
| Cid | course_name | Duration | course_fee |
+-----+-----+-----+-----+
| 111 | Java | 450:00:00 | 450000 |
| 222 | Python | 300:00:00 | 35000 |
| 333 | Mysql | 50:00:00 | 2000 |
| 444 | OOPS | 20:00:00 | 2000 |
| 555 | Python | 23:00:00 | 4000 |
+-----+-----+-----+-----+
5 rows in set (0.00 sec)
```



## Studnet view Enroll course:

After login Student can Enroll the course which is added by only Admin. And can view the enroll course.



```
workspace - Java - Core_JavaJDBC_Mysql_Student_Management_System/src/main/java/com/student/MainJDBCApp.java - Eclipse
File Edit Refactor Source Navigate Search Project Run Window Help
MainJdbcApp [Java Application] C:\Program Files\Java\jre1.8.0_202\bin\javaw.exe (28-Mar-2023, 4:21:45 PM)

<<<<<<<<<WELCOME TO STUDENT MANAGEMENT SYSTEM>>>>>>>>>

Admin Login Or Student Login

1.ADMIN LOGIN
2.STUDENT REGISTRATION
3.STUDENT LOGIN
=====
3
Enter Email Id:
Dipali@gmail.com
Enter the Password:
Dipali@123
Login Successfully..!!

*****Welcome To Student Dashboard*****

1.VIEW PROFILE
2.UPDATE PROFILE
3.ENROLL COURSE
4.VIEW ENROLL COURSE
=====
4
FULL NAME      MOBILE_NO      EMAIL_ID      COURSE_NAME      DURATION      COURSE_FEE
.....
Deepali        8788060204     Dipali@gmail.com  Mysql           50:00:00      2000.0

'Student' Do you want to Perform Other Opearion Press 'y' for continue AND 'n' for stop
```

## Course Table In Mysql:-

```
mysql> desc course;
```

Field	Type	Null	Key	Default	Extra
Cid	int	NO	PRI	NULL	
course_name	varchar(100)	NO		NULL	
Duration	time	YES		NULL	
course_fee	float	YES		NULL	

```
4 rows in set (0.00 sec)
```

```
mysql> select * from course;
```

Cid	course_name	Duration	course_fee
111	Java	450:00:00	450000
222	Python	300:00:00	35000
333	Mysql	50:00:00	2000
444	OOPS	20:00:00	2000
555	Python	23:00:00	4000

```
5 rows in set (0.00 sec)
```

## **CONCLUSION:-**

- ✓ Using the java code and database computerized Student management system is performed.
- ✓ Every information's are stored in the database with help of this admin and Student can perform all the operations.
- ✓ course is successfully Enroll By the Students without any interruptions.