

COMPLETE BLOOD CELL COUNT

Collected on Dec 22, 2025 11:02 AM

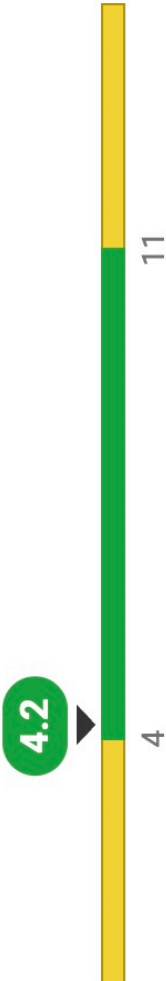
If you have questions or concerns regarding your test results, contact the clinician who ordered the test. ▼

Results

Compare result trends

White Blood Cell Count

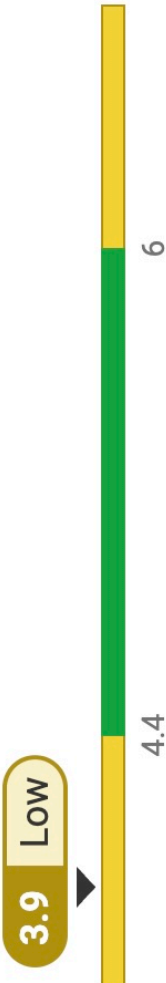
Normal range: 4.0 - 11.0 K/uL



[View trends](#)

Red Blood Cell Count

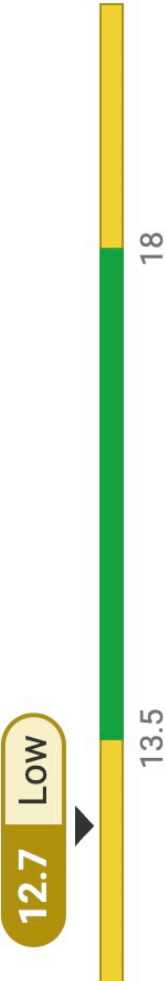
Normal range: 4.40 - 6.00 M/uL



[View trends](#)

Hemoglobin

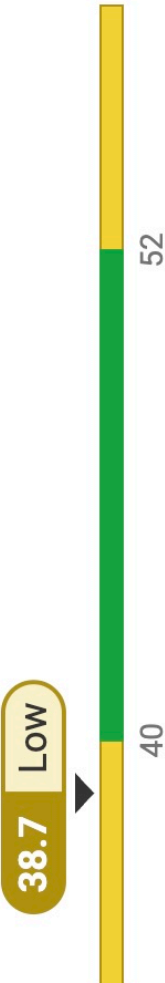
Normal range: 13.5 - 18.0 g/dL



[View trends](#)

Hematocrit


Normal range: 40.0 - 52.0 %



[View trends](#)

MCV


Normal range: 80 - 100 fL



[View trends](#)

MCH

Normal range: 27.0 - 33.0 pg



[View trends](#)

MCHC

Normal range: 31.0 - 36.0 g/dL

32.8

[View trends](#)

RDW

Normal value: <16.4 %

Value 14.6

[View trends](#)