



Sales Analysis Report



Cities

All



Products

All

Revenue



34,492K

Quantity Ordered



209.08K

Profit Margin



58.83%

Days

Sun

Tue

Thu

Sat

Mon

Wed

Fri

Months

Jan

Feb

Mar

Apr

May

Jun

Jul

Aug

Sep

Oct

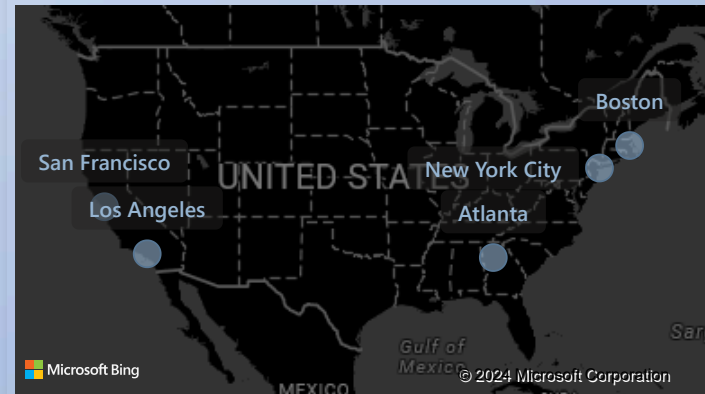
Nov

Dec

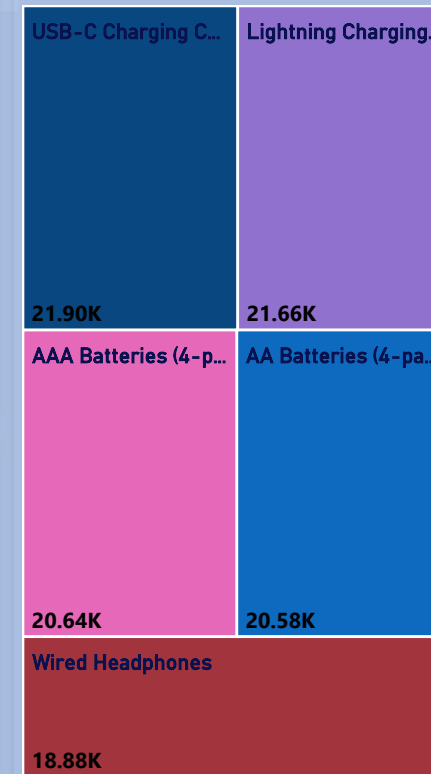
Sales by Month



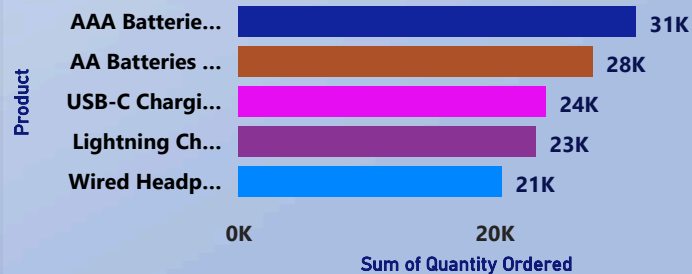
Top 5 Cities by Sales



Top 5 Products by Sales



Top 5 Best Selling Products



Sales by Days

