

Credit Card Customer Report

Revenue

55M

Tot. Interest

8M

Trans Amt.

576M

CSS

3.19

Q4

Q3

Q2

Q1

Silver

Blue

Gold

Platinum

Week_Start_Date

All

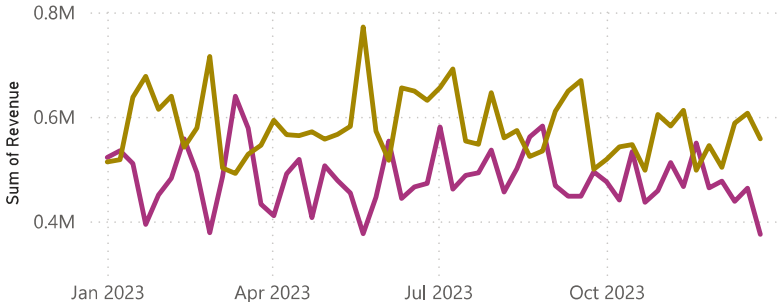
M

30M

F

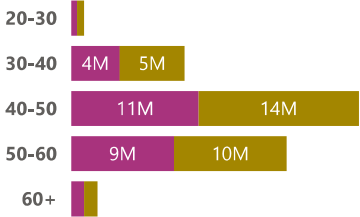
25M

Gender F M



Revenue by Age Group

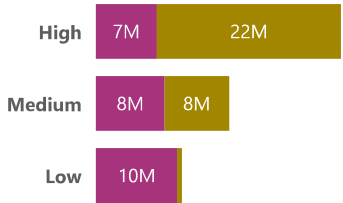
Gender F M



Customer_Job	Sum of Revenue	Sum of Interest_Earned	Sum of Income
Retirees	4535184	630359	48675030
Blue-collar	6904279	952801	72262158
Selfemployed	8261758	1119742	75313288
Govt	8111701	1160016	88773989
White-collar	10114656	1441074	103930055
Businessman	17387832	2539390	186959919
Total	55315410	7843382	575914439

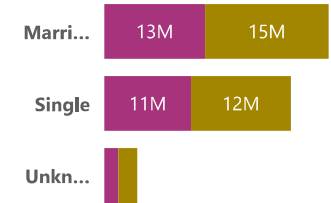
Revenue by Income Group

Gend... F M



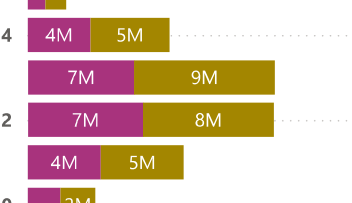
Revenue by Marital Status

Gend... F M



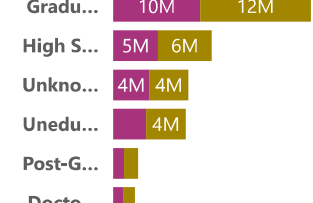
Revenue by Dependent Count

Gender F M



Revenue by Edu Lev.

Gender F M



Revenue by State_cd

Gender F M

