

HR Atliq Presence Insights

Apr 22

May 22

Jun 22

92%

Presence %

10%

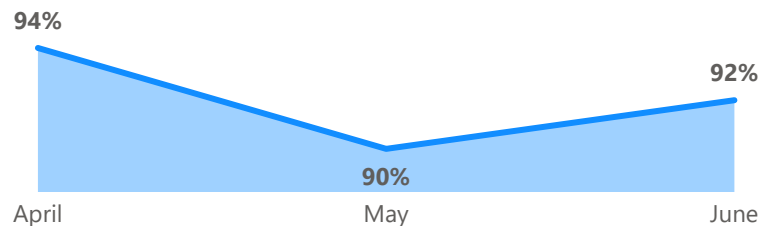
WFH %

1%

SL %

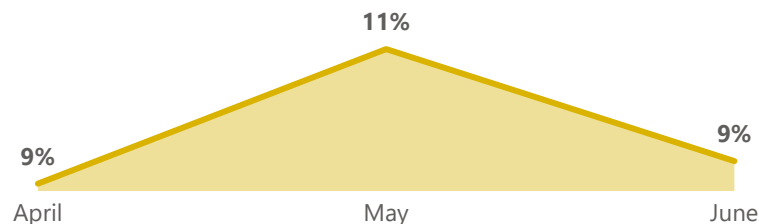
Name	Employee Code	Presence %	WFH %	SL %
Aditya Walls	Atq -455	93%	7%	0%
Adriel Pace	Atq -456	98%	5%	0%
Adyson Moyer	Atq -484	98%	11%	0%
Alexander Davenport	Atq -350	100%	100%	0%
Alyson Huber	Atq -385	100%	0%	0%
Ana Little	Atq -404	76%	0%	2%
Andrew Cummings	Atq -443	95%	40%	0%
April Ayers	Atq -446	96%	0%	2%
Total		92%	10%	1%

Presence % by Month



Day of week	WFH %
Wed	8%
Tue	8%
Thu	12%
Mon	9%
Total	10%

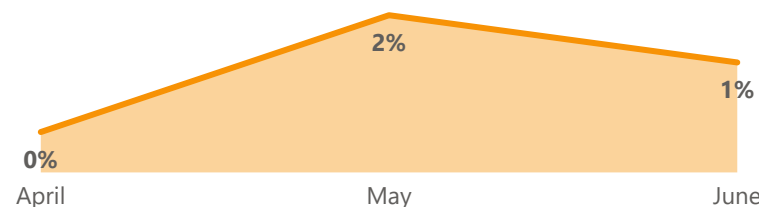
WFH % by Month



Day of week	SL %
Wed	1%
Tue	1%
Thu	1%
Mon	2%
Total	1%

Name	01 April 2022	04 April 2022	05 April 2022	06 Apr
Aditya Walls				
Adriel Pace	P	P	P	P
Adyson Moyer	P	P	P	P
Total	HML	HPL	HPL	HPL

SL % by Month



Day of week	Presence %
Mon	93%
Tue	93%
Wed	92%
Total	92%