

# Credit Card Transaction Report

Q4 Q3 Q2 Q1

week\_start\_date  
All

Low Med High

Gold Silver Blue Platinum

F M

Revenue

57M

Total Intrest

7.98M

Trans Amount


46M

Trans Count

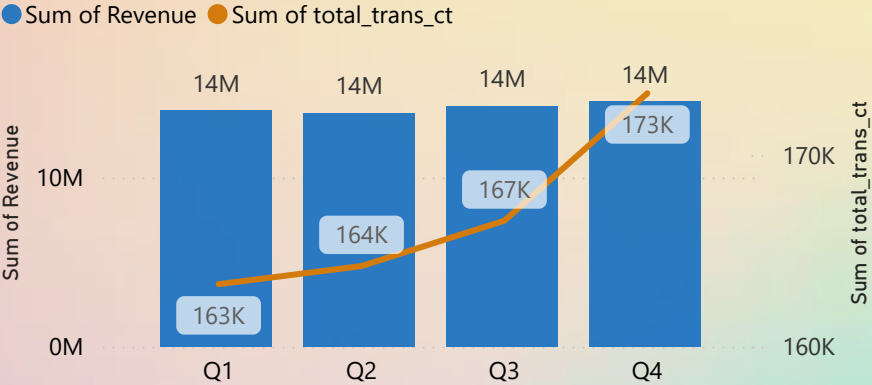
667K

card_category	Sum of Revenue	Sum of total_trans_amt	Sum of interest_earned
Blue	47188612	37840749	66,14,172.62
Gold	2533682	2091362	3,84,755.16
Platinum	1135608	953314	1,61,629.05
Silver	5659109	4647596	8,21,922.98
Total	56517011	45533021	79,82,479.81

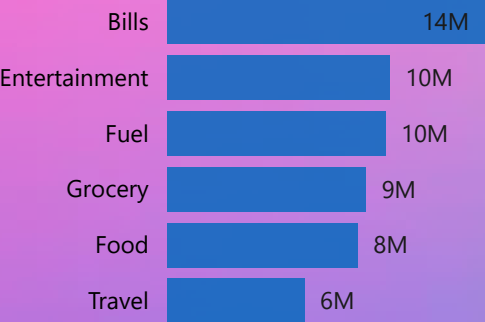
Revenue by Card Category




QTR Revenue and Total Trans Count



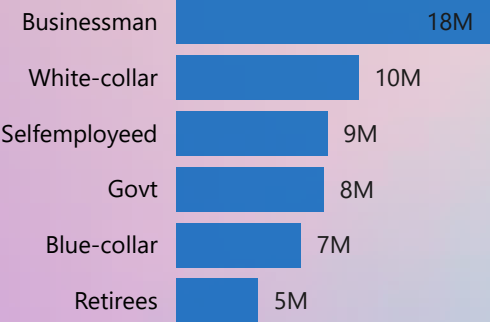
Revenue by Expenditure type



Revenue by Education Level



Revenue by Customer Job



Revenue by Transaction Type

