



ROAD ACCIDENT ANALYSIS

Road Surface

All

Weather Conditions

All

Current Year Casualties

195.7K

-11.9%

Current Year Accidents

144.4K

-11.7%

Current Year Fatal Casualties

2.9K

-33.3%

Current Year serious Casualties

27.0K

-16.2%

Current Year slight Casualties

165.8K

-10.6%

Casualties by vehicle type



AGRICULTURAL

399



BIKE

15610



BUS

6573



CAR

155804



OTHER

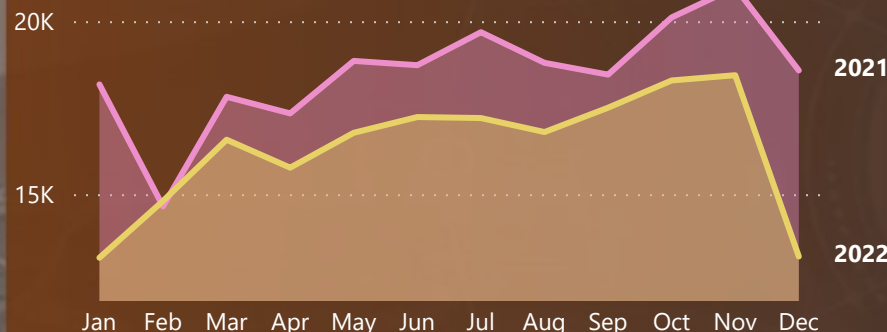
1446



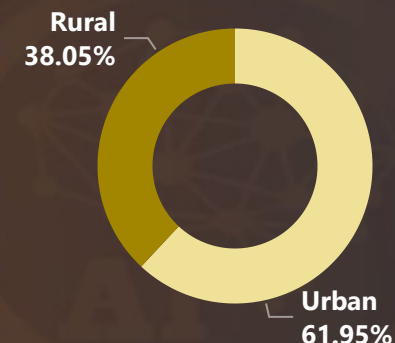
VAN

15905

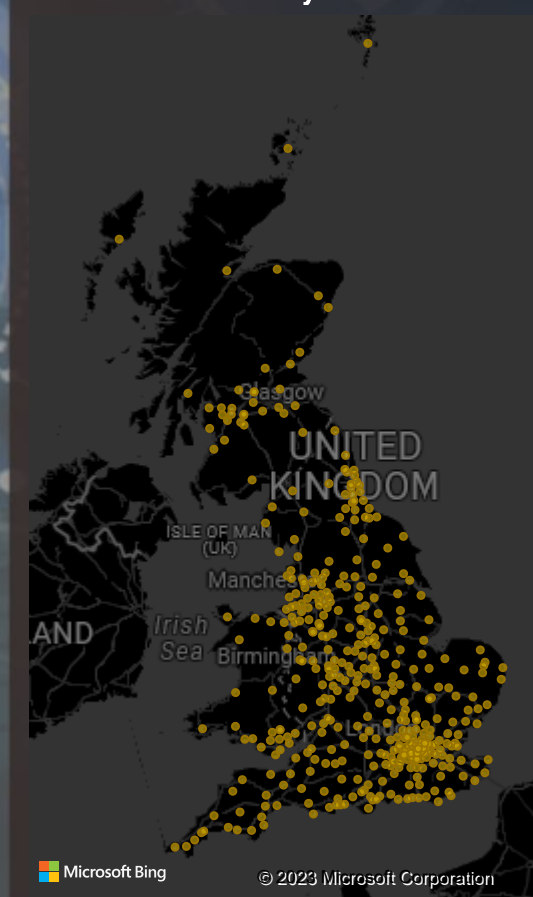
Current Year Casualties vs Previous Year Casualties Monthly Trend




Casualties by Urban/Rural Area



Casualties by Location



CY Casualties by Road_Type



Casualties by Light Condition

