

# Superstore Sales Dashboard

## Sales

\$2.30M

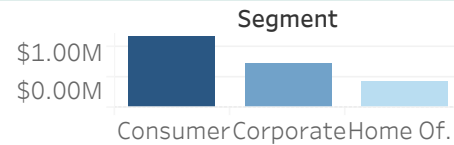
## Orders

5,009

## Profits

\$0.29M

## Sales by Segment



### Segment

- ☒ Consumer
- ☒ Corporate
- ☒ Home Office

### Category

- ☒ Furniture
- ☒ Office Supplies
- ☒ Technology

### Category

- ☒ Furniture
- ☒ Office Supplies
- ☒ Technology

### Sales



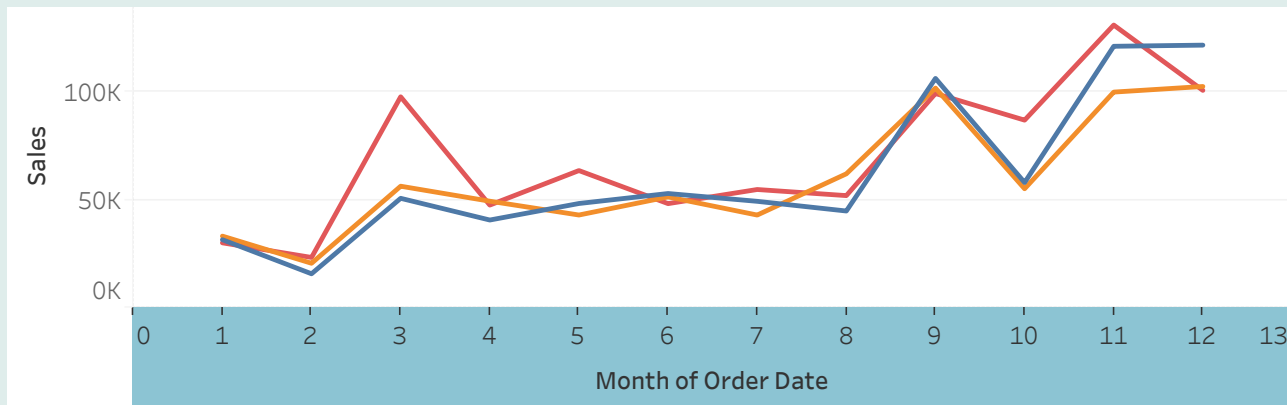
### Year of Order Date

- ☒ 2014
- ☒ 2015
- ☒ 2016
- ☒ 2017

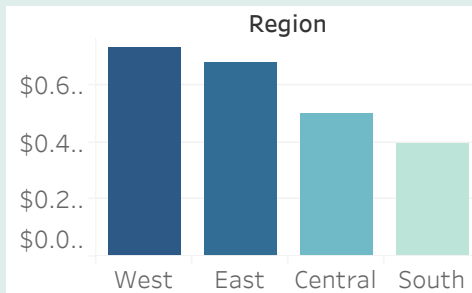
### Region

- ☒ Central
- ☒ East
- ☒ South
- ☒ West

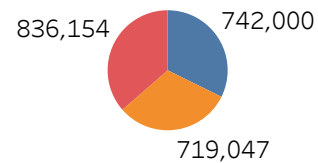
## Sales Over Month



## Sales by Region



## Sales by Category



## Sales by State

