






**Top 5 Countries- based on Net Sales(2021)**

*Note : Do Not Modify the Pivot Table*

**Filter**

segment	All
category	All
product	All

All the values are in USD

Country	2021
Canada	 35.06 M
India	 161.26 M
South Korea	 48.97 M
United Kingdom	 34.15 M
USA	 87.78 M
<b>Grand Total</b>	<b>367.22 M</b>