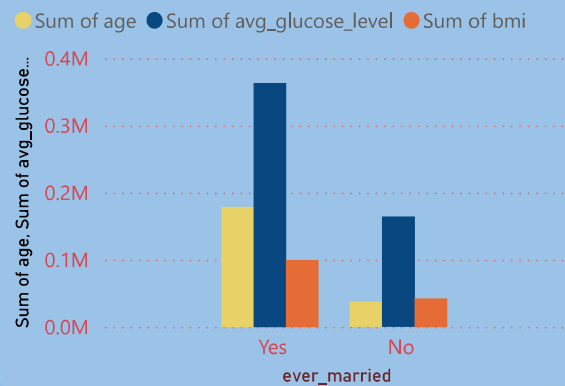
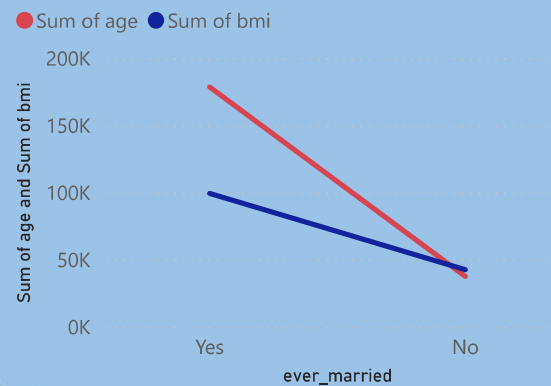


# Age Analysis

Sum of age, Sum of avg\_glucose\_level and Sum of bmi by ever\_married



Sum of age and Sum of bmi by ever\_married



216K

275

age, smoking\_status

All

age, bmi

All

age, work\_type

All

Sum of age by gender



# Gender Analysis

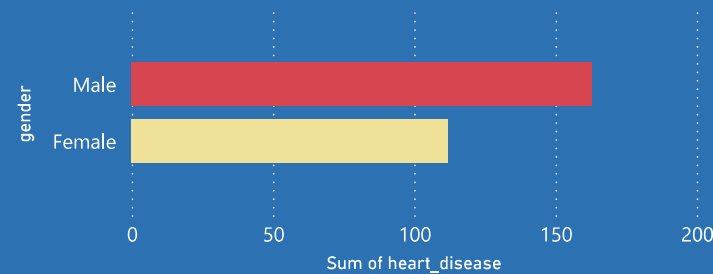
gender, bmi

All

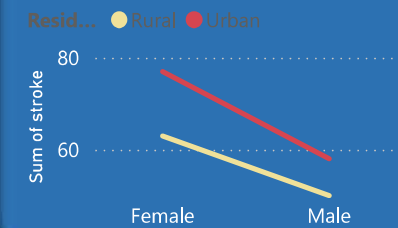
gender, heart\_disease

All

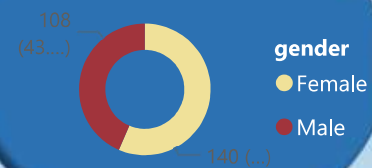
Sum of heart\_disease by gender



Sum of stroke by gender and Residence\_type



Sum of stroke by gender



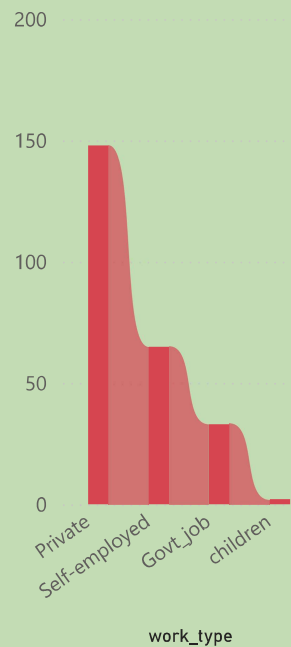
Female

No

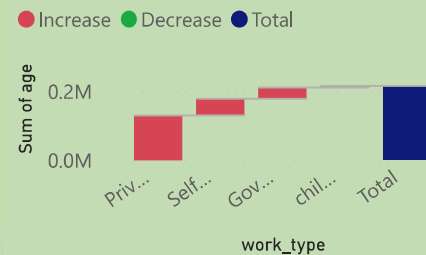
Rural

# Worktype Analysis

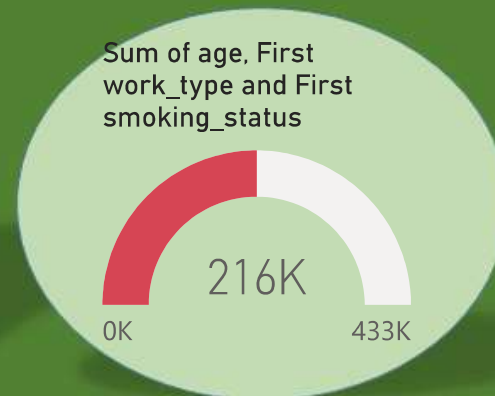
Sum of stroke by work\_type



Sum of age by work\_type



Sum of age, First work\_type and First smoking\_status



work\_type, smoking...

All

work\_type, Residenc...

All

work\_type, heart\_dis...

All

work\_type, avg\_gluko...

All

# Health Analysis

527.70K

Sum of avg\_glucose\_level

No

First ever\_married

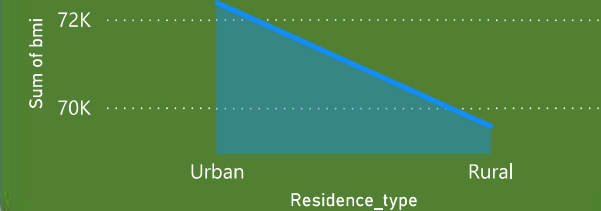
children

First work\_type

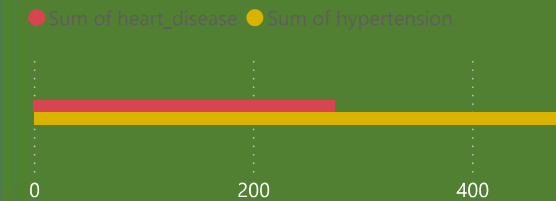
Sum of age by gender



Sum of bmi by Residence\_type



Sum of heart\_disease and Sum of hypertension



smoking\_status, age

All

smoking\_status, avg\_...

All