

STORE SALES DASHBOARD

Qtr 1

Qtr 2

Qtr 3

Qtr 4

All

438K

Sum of Amount

5615

Sum of Quantity


37K

Sum of Profit

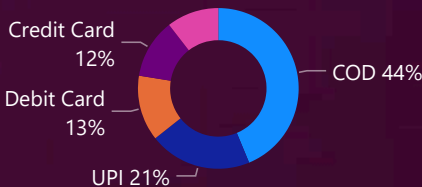
121.01K

Sum of AOV

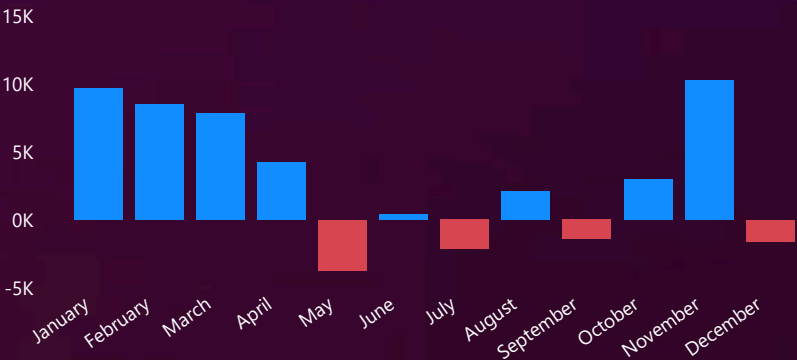
Sum of Amount by State



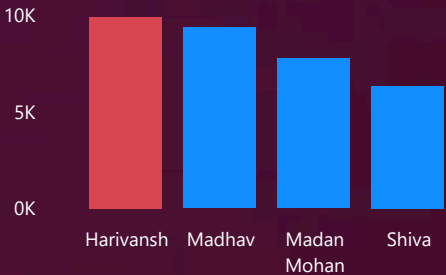
Sum of Quantity by PaymentMode



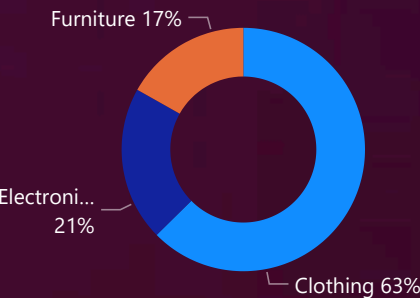
Profit by Month



Sum of Amount by CustomerName



Sum of Quantity by Category



Sum of Profit by Sub-Category

