

Revenue

1.71bn

↓ -0.95

RevPAR

7,347

↓ -0.95

DSRN

2,528

↓ -0.95

Occupancy %

57.9%

↓ -0.95

ADR

12.7K

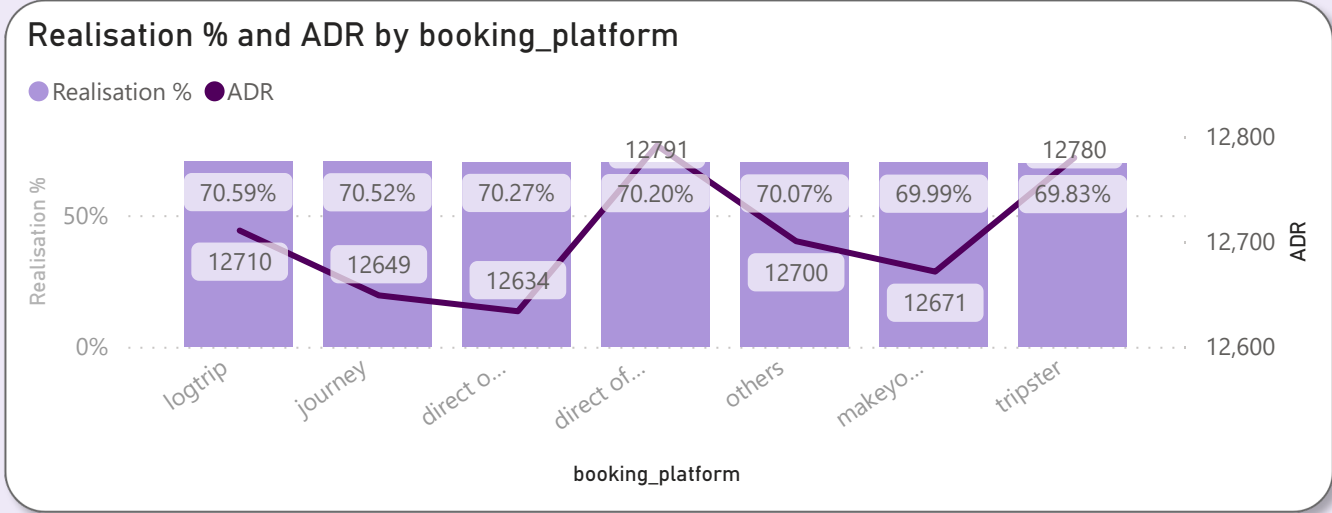
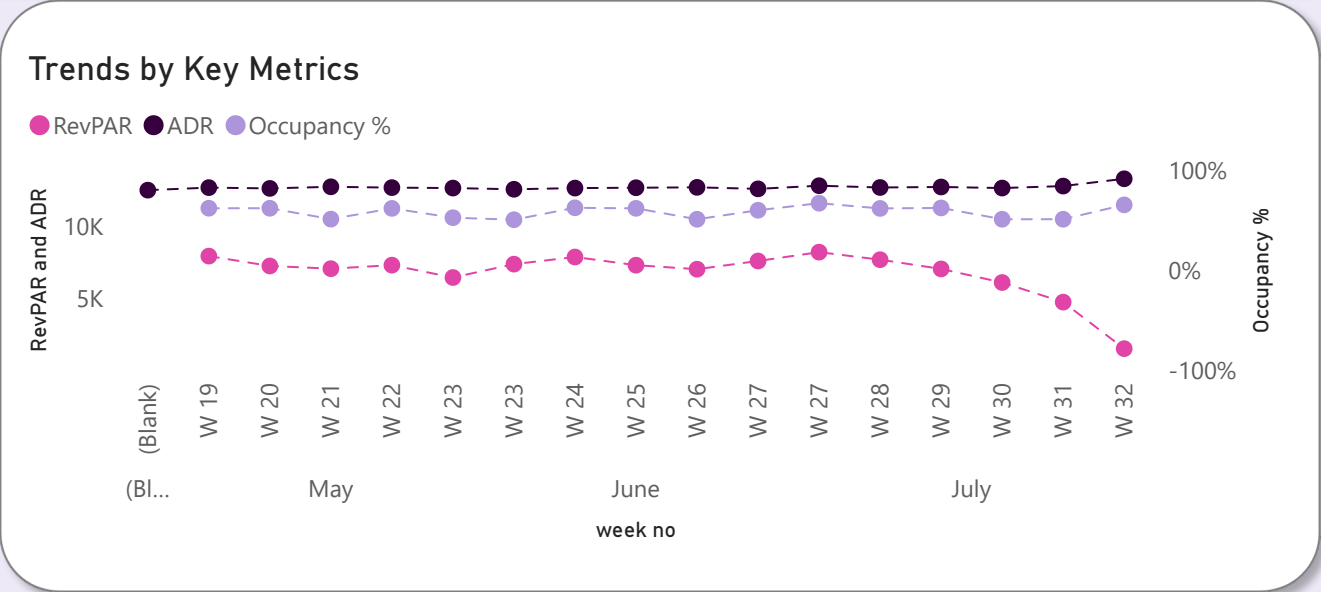
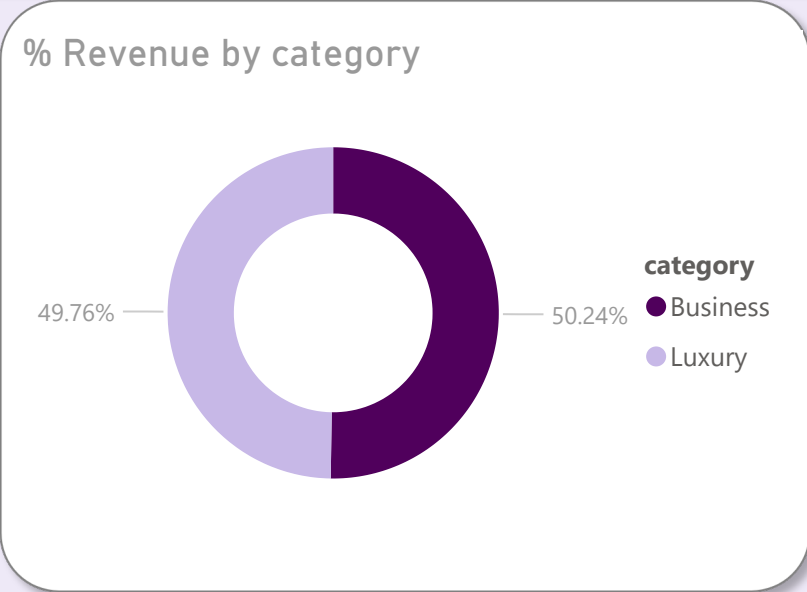
↓ -0.95

Realisation %

70.15%

↓ -0.95

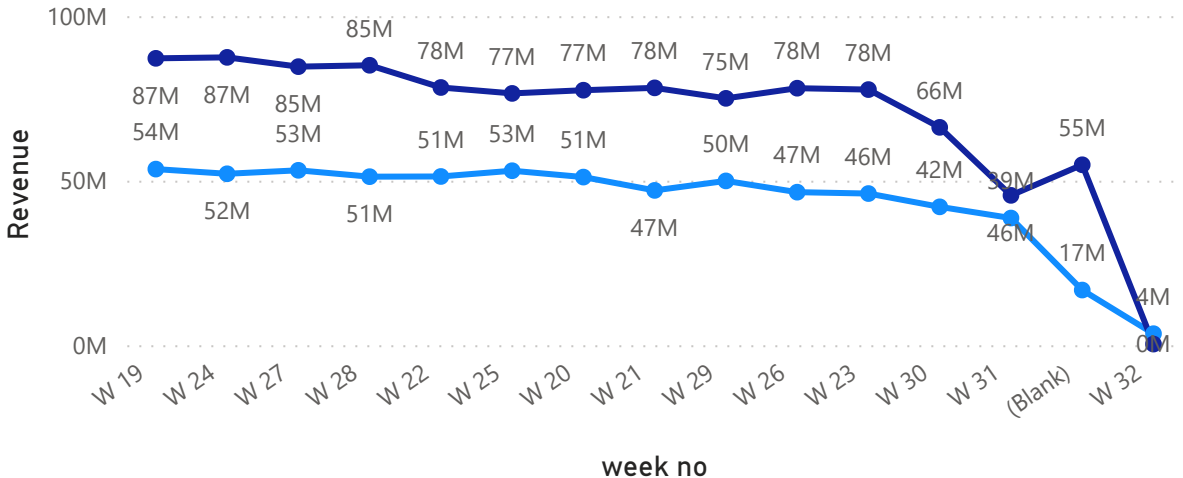
day_type	RevPAR	Occupancy %	ADR	Realisation %
Weekend	7,086.65	62.64%	12,732.11	70.39%
Weekday	7,020.56	55.99%	12,692.24	70.13%
			12,528.58	68.84%
Total	7,347.15	57.87%	12,696.12	70.15%



property_id	property_name	city	Revenue	RevPAR	Occupancy %	ADR	DSRN	DBRN	DURN	Realisation %	Cancellation %	Average Rating	Total bookings
16558	Atliq Grands	Delhi	36M	7,538	65.91%	11,437	52	34	24	70.03%	25.06%	4.25	31
16559	Atliq Exotica	Mumbai	118M	10,640	65.92%	16,142	121	80	56	70.37%	24.61%	4.32	73
16560	Atliq City	Delhi	55M	6,285	53.70%	11,705	95	51	36	71.13%	24.12%	3.01	46
16561	Atliq Blu	Delhi	58M	8,626	65.78%	13,113	73	48	34	69.87%	25.51%	4.28	44
16562	Atliq Bay	Delhi	56M	6,260	53.46%	11,709	98	52	36	69.29%	25.27%	3.07	48
16563	Atliq Palace	Delhi	89M	8,281	66.40%	12,472	117	78	54	69.99%	25.26%	4.27	71
17558	Atliq Grands	Mumbai	75M	7,964	53.67%	14,839	102	55	38	69.92%	25.66%	3.05	50
17559	Atliq Exotica	Mumbai	94M	10,116	66.10%	15,304	101	67	47	70.81%	24.01%	4.32	61
17560	Atliq City	Mumbai	88M	7,776	53.14%	14,634	123	65	45	69.55%	25.06%	3.04	60
17561	Atliq Blu	Mumbai	74M	9,452	66.28%	14,262	85	56	39	69.98%	24.52%	4.30	51
17562	Atliq Bay	Mumbai	52M	6,799	44.84%	15,162	83	37	26	69.63%	25.44%	2.36	34
17563	Atliq Palace	Mumbai	102M	10,609	66.23%	16,019	104	69	49	70.66%	24.38%	4.29	63
17564	Atliq Seasons	Mumbai	66M	7,410	44.62%	16,606	97	43	31	70.59%	24.79%	2.29	39
18558	Atliq Grands	Hyderabad	46M	5,524	53.45%	10,334	91	49	34	69.81%	24.98%	3.07	44
18559	Atliq Exotica	Hyderabad	48M	4,063	44.63%	9,103	128	57	40	70.61%	24.35%	2.33	52
18560	Atliq City	Hyderabad	61M	6,084	66.19%	9,191	109	72	51	70.99%	24.03%	4.26	66
18561	Atliq Blu	Hyderabad	56M	5,693	65.60%	8,678	107	70	49	70.46%	24.17%	4.25	64
18562	Atliq Bay	Hyderabad	69M	6,221	65.87%	9,444	121	80	56	70.18%	24.70%	4.30	73
18563	Atliq Palace	Hyderabad	45M	5,025	52.98%	9,484	97	51	36	69.63%	25.95%	3.07	47
Total			1709M	7,347	57.87%	12,696	2,528	1,463	1,026	70.15%	24.83%	3.62	1345

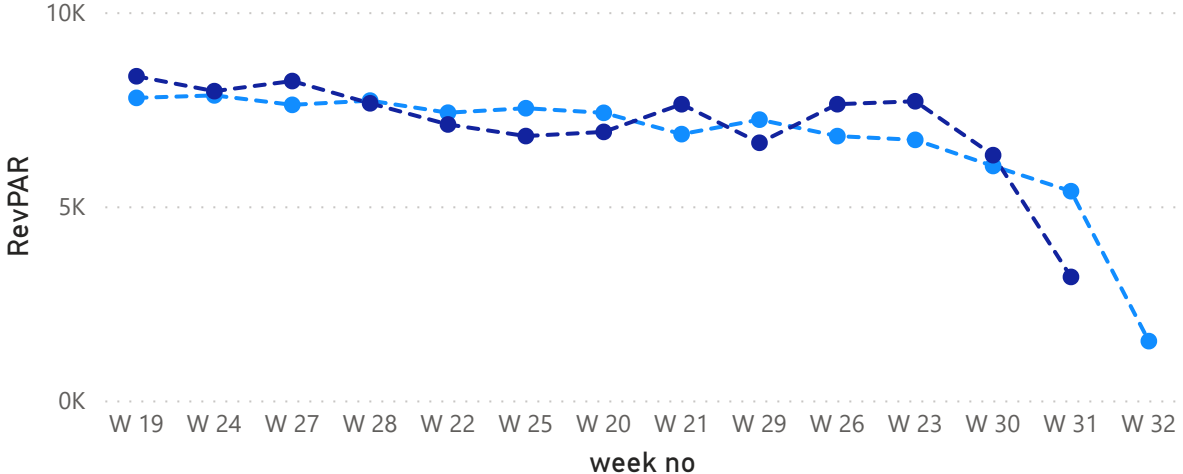
Revenue by week no and category

category ● Business ● Luxury

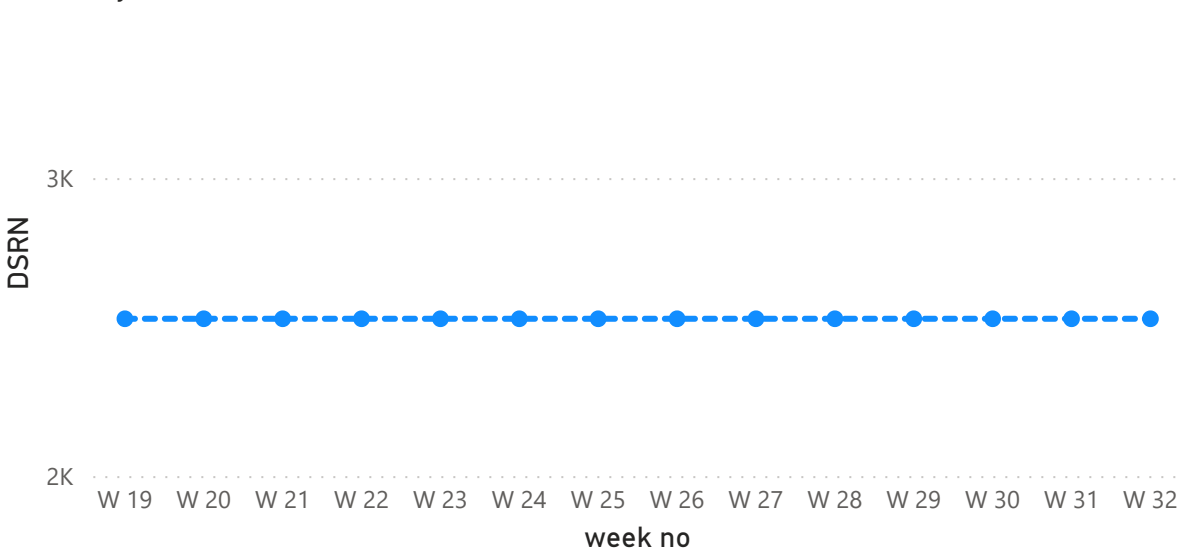


RevPAR by week no and day_type

day_type ● Weekday ● Weekend

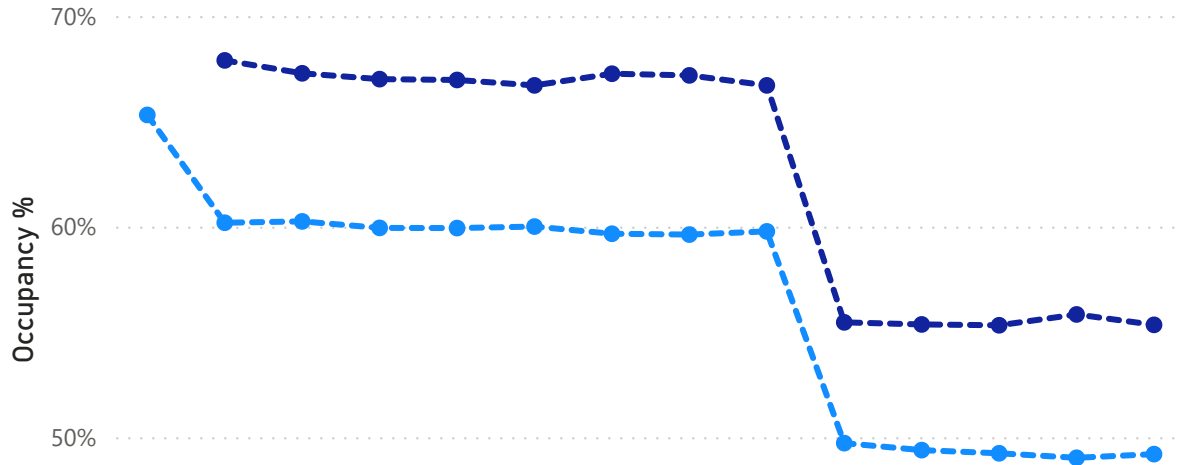


DSRN by week no

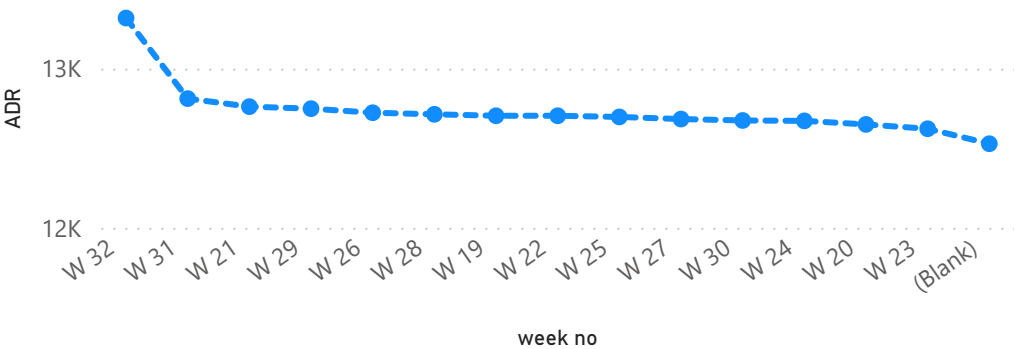


Occupancy % by week no and day_type

day_type ● Weekday ● Weekend



ADR by week no



Realisation % by week no and day_type

day_type (Blank) Weekday Weekend

