
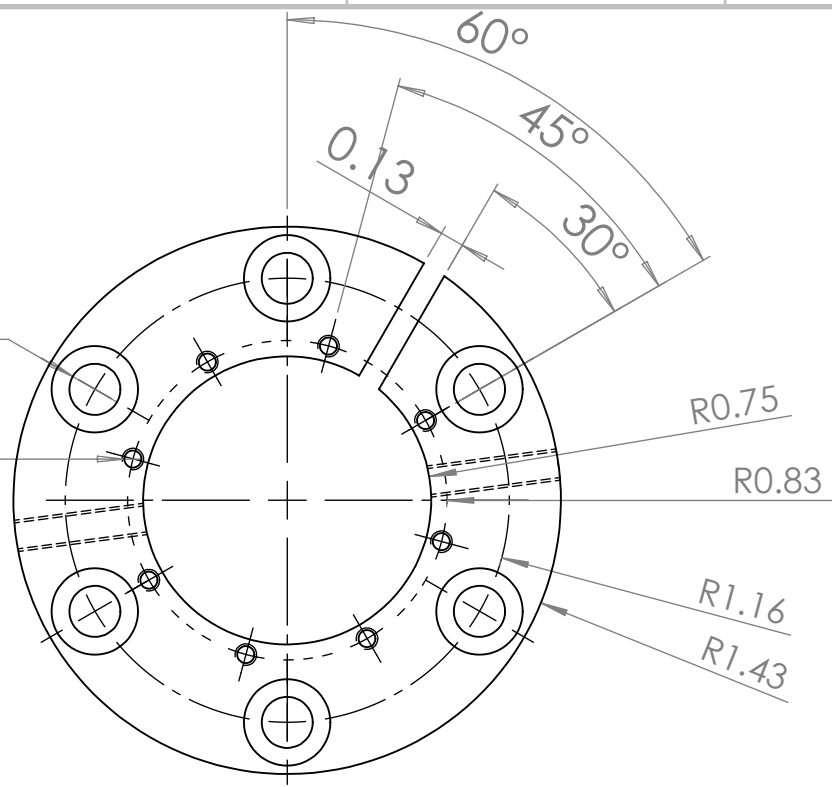





#8-32 tapped holes

6 x ϕ 0.27 THRU ALL
 \square ϕ 0.45 ∇ 0.30
8 x ϕ 0.09 ∇ 0.30
4-40 UNC ∇ 0.22



 JOINT QUANTUM INSTITUTE	SWARNAV BANIK sbanik1@umd.edu		DATE: 9/20/2020
	TITLE: Machinist's guide to 2.75" Viewport Washers		
MATERIAL: 316L Stainless Steel	FILE: Viewport Washer 2.75		A4
	SCALE:1:5		SHEET 1 OF 1