

Roof Report

Prepared by Roofr

13 Shoebury Street, Rocklea, QLD 4106

1783 m²


5 facets

Predominant pitch 14°



Diagram

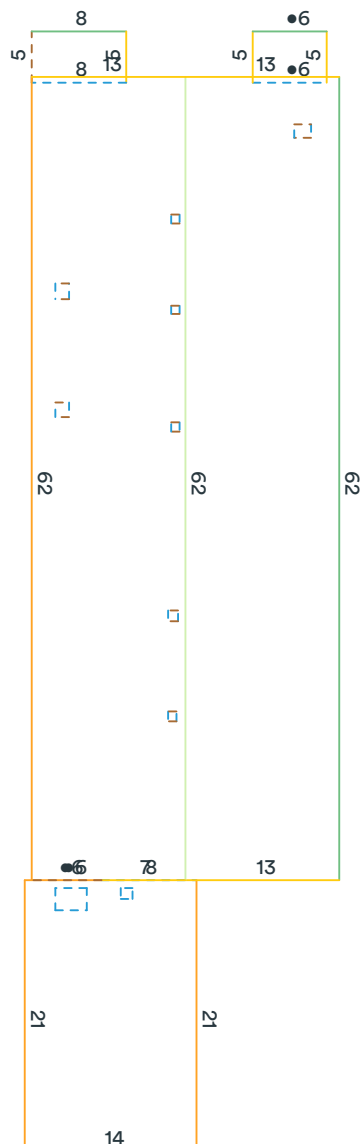
13 Shoebury Street, Rocklea, QLD 4106



Length measurement report

13 Shoebury Street, Rocklea, QLD 4106

- | | | |
|-----------------------|--------------------|-----------------------|
| Eaves: 73.83m | Valleys: 0.00m | Hips: 0.00m |
| Ridges: 61.02m | Rakes: 54.75m | Wall flashing: 45.43m |
| Step flashing: 22.83m | Transitions: 0.00m | Parapet wall: 121.07m |
| Unspecified: 0.00m | | |




Measurements in diagram are rounded up for display. Some edge lengths may be hidden from diagram to avoid overcrowding.

Area measurement report

13 Shoebury Street, Rocklea, QLD 4106


Total roof area: 1783 m ²	Predominant pitch: 14°
Pitched roof area: 1518 m ²	Predominant pitch area: 1518 m ²
Flat roof area: 264 m ²	Unspecified pitch area: 0 m ²
Two story area: 0 m ²	
Two layer area: 0 m ²	



Area measurements in diagram are rounded. The totals at the top of the page are the sums of the exact measurements, which are then rounded. Deleted facets (skylights, chimneys, etc.) are designated with a dashed line and are excluded from the calculations.

Pitch & direction measurement report

13 Shoebury Street, Rocklea, QLD 4106




Deleted facets are designated with a dashed line and do not have a pitch.



Report summary

13 Shoebury Street, Rocklea, QLD 4106



Measurements

Total roof area	1783 m ²
Total pitched area	1518 m ²
Total flat area	264 m ²
Total roof facets	5 facets
Predominant pitch	14°
Total eaves	73.83m
Total valleys	0.00m
Total hips	0.00m
Total ridges	61.02m
Total rakes	54.75m
Total wall flashing	45.43m
Total step flashing	22.83m
Total transitions	0.00m
Total parapet wall	121.07m
Total unspecified	0.00m
Hips + ridges	61.02m
Eaves + rakes	128.57m

Pitch	0°			14°				
Area (m²)	264.402			1,518.314				
Recommended								
Waste %	0%	2%	10%	12%	15%	17%	20%	
Area (m²)	1,783	1,819	1,961	1,997	2,051	2,086	2,140	

Material calculations

13 Shoebury Street, Rocklea, QLD 4106

Product	Unit	Waste (0%)	Waste (2%)	Waste (10%)	Waste (15%)
Shingle (total sqft)		16,343 sqft	16,670 sqft	17,978 sqft	18,795 sqft
IKO - Cambridge	bundle	491	501	540	565
CertainTeed - Landmark	bundle	499	509	549	573
GAF - Timberline	bundle	499	509	549	573
Owens Corning - Duration	bundle	499	509	549	573
Atlas - Pristine	bundle	496	506	545	570
Starter (eaves + rakes)		422 ft	431 ft	465 ft	486 ft
IKO - Leading Edge Plus	bundle	4	4	4	5
CertainTeed - SwiftStart	bundle	4	4	5	5
GAF - Pro-Start	bundle	4	4	4	5
Owens Corning - Starter Strip	bundle	5	5	5	5
Atlas - Pro-Cut	bundle	4	4	4	4
Ice and Water (eaves + valleys + flashings)		467 ft	476 ft	513 ft	537 ft
IKO - StormShield	roll	8	8	8	9
CertainTeed - WinterGuard	roll	8	8	8	9
GAF - WeatherWatch	roll	7	8	8	9
Owens Corning - WeatherLock	roll	7	7	7	8
Atlas - Weathermaster	roll	8	8	8	9
Synthetic (total sqft; no laps)		16,343 sqft	16,670 sqft	17,978 sqft	18,795 sqft
IKO - Stormtite	roll	17	17	18	19
CertainTeed - RoofRunner	roll	17	17	18	19
GAF - Deck-Armor	roll	17	17	18	19
Owens Corning - RhinoRoof	roll	17	17	18	19
Atlas - Summit	roll	17	17	18	19
Capping (hips + ridges)		201 ft	205 ft	221 ft	231 ft
IKO - Hip and Ridge	bundle	6	6	6	6
CertainTeed - Shadow Ridge	bundle	7	7	8	8
GAF - Seal-A-Ridge	bundle	9	9	9	10
Owens Corning - DecoRidge	bundle	11	11	12	12
Atlas - Pro-Cut H&R	bundle	7	7	8	8
Other					
8' Valley (no laps)	sheet	0	0	0	0
10' Drip Edge (eaves + rakes; no laps)	sheet	43	44	47	49

These calculations are estimates and are not guaranteed. Always double check calculations before ordering materials. Estimates are based off of the total pitched area (i.e., flat area is excluded).