

D

C

B

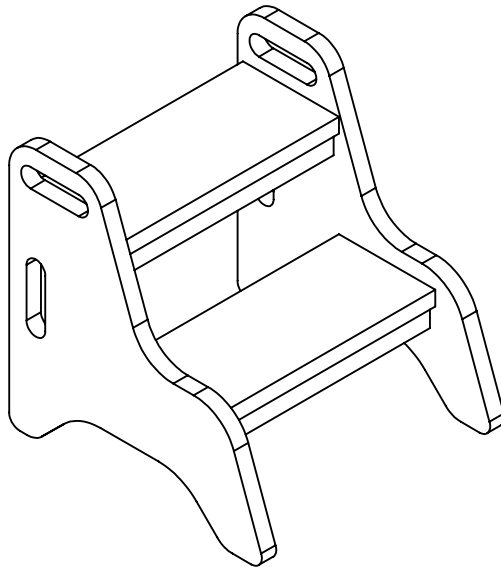
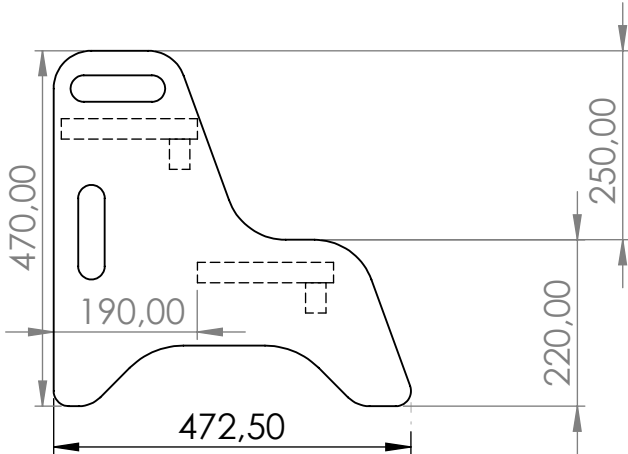
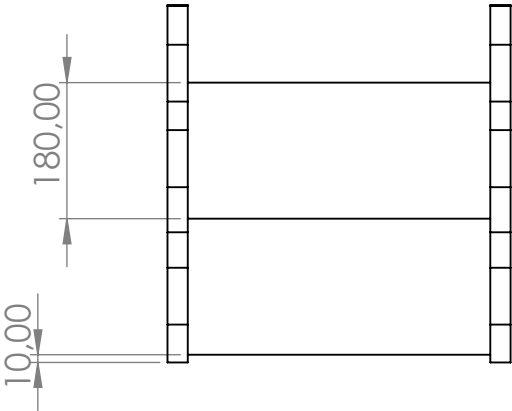
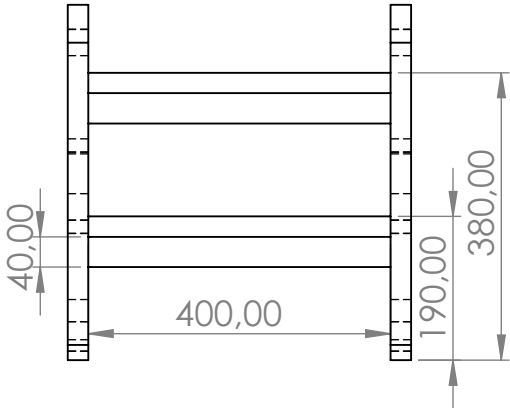
A

D

C

B

A



SAUF INDICATION CONTRAIRE: LES COTES SONT EN MILLIMETRES ETAT DE SURFACE: TOLERANCES: LINEAIRES: ANGULAIRES:				FINITION:			CASSER LES ANGLES VIFS		NE PAS CHANGER L'ECHELLE		REVISION	
NOM		SIGNATURE		DATE				TITRE:				
AUTEUR												
VERIF.												
APPR.												
FAB.												
QUAL.						MATERIAU:		No. DE PLAN				
								sst_assy				
						MASSE:		ECHELLE:1:10		FEUILLE 1 SUR 1		