



ALPENGLOW
Cloud Consulting

AWS Cost Report

Client: **test-aws-client**

30-Day (daily): **2025-09-02** → **2025-10-02 (end exclusive)**

12-Month (monthly): **2024-10-01** → **2025-10-01 (end exclusive)**

High-Impact Cost Checks

This section summarizes potential savings and risks (e.g., idle EC2, unattached EBS, data transfer spikes). It can be auto-generated and optionally edited before sending to a client.

- ☒ EC2: All instances reviewed — no idle/oversized detected.
- ☒ S3: Buckets within expected thresholds.
- ☒ Data Transfer: No suspicious inter-region transfer spikes.
- ☒ EBS: All attached volumes showed consistent activity.

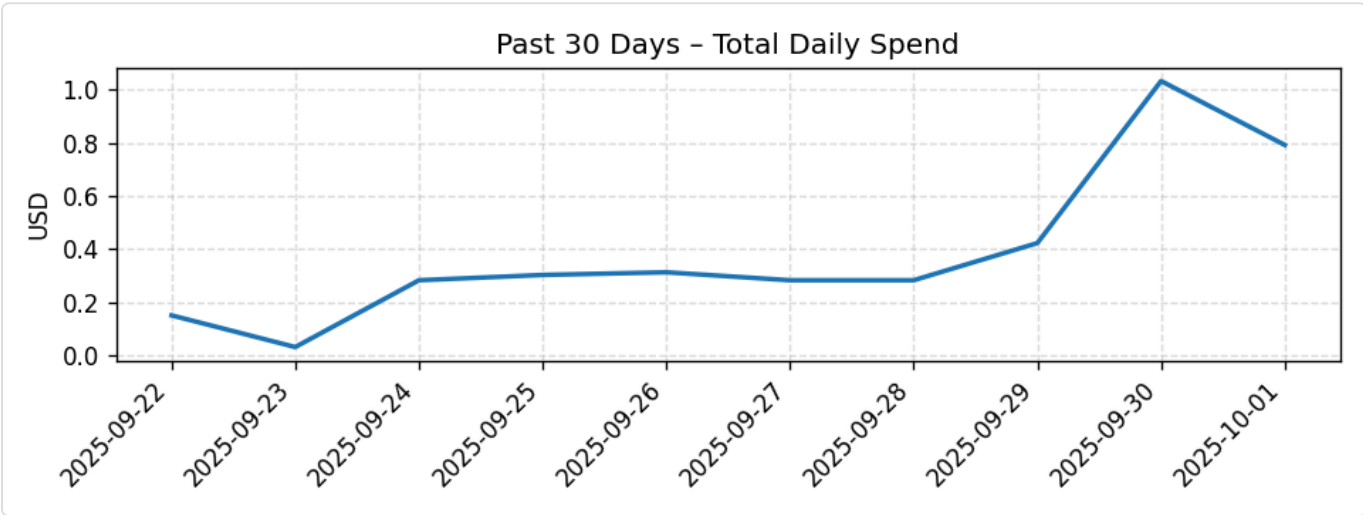
Executive Summary

- Past 30 days spend: \$4.
- Potential savings: ~\$0/mo (≈\$0/yr).
- Largest daily spike on 2025-09-30: \$1 (≈278% above 7-day avg).
- Trend: N/A (not enough data for 60 days).

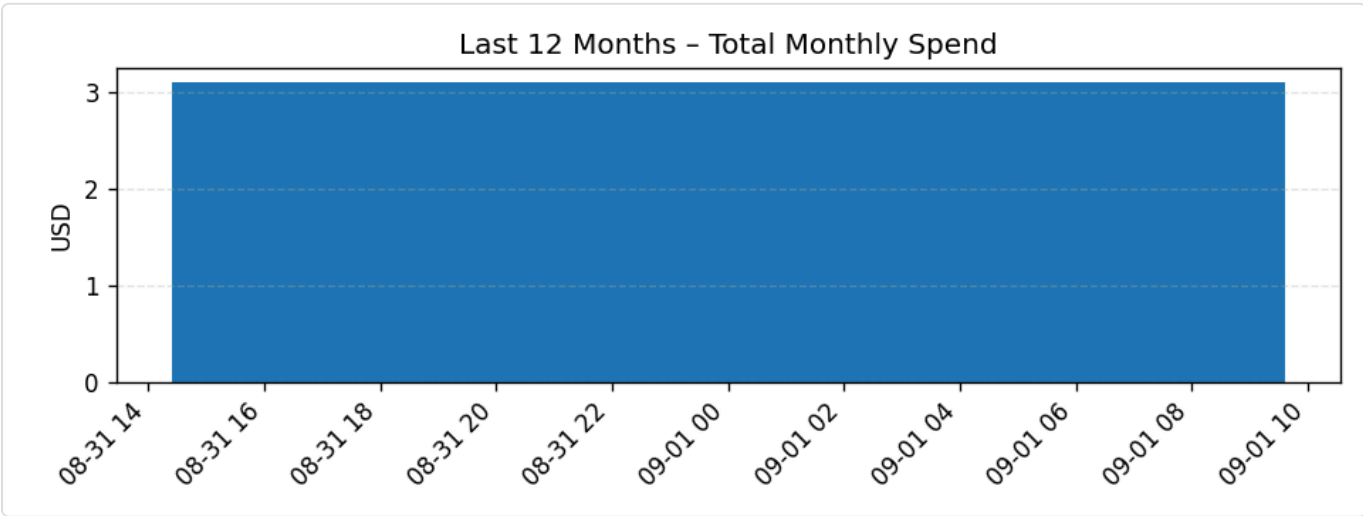
Projected Savings Summary

- **Estimated Monthly Savings:** \$0
- **Estimated Annual Impact:** \$0.0

Past 30 Days — Total Daily Spend

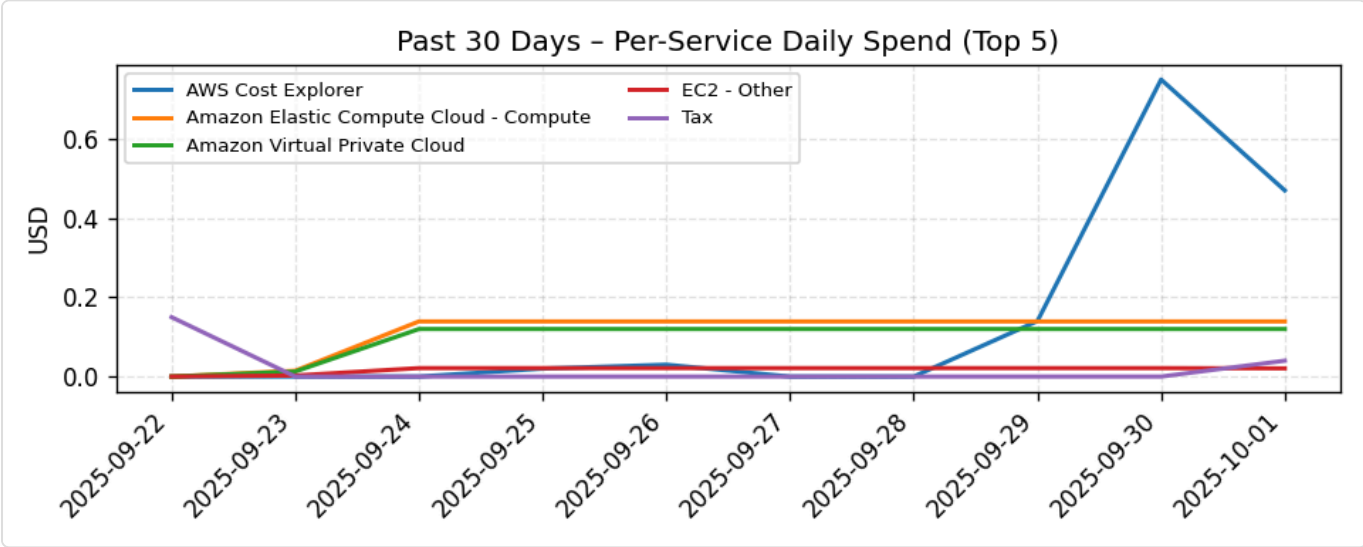


Last 12 Months — Total Monthly Spend



30-Day Deep Dive (Daily)

Per-Service Daily Spend (Top 5)



Anomaly Highlights (Daily)

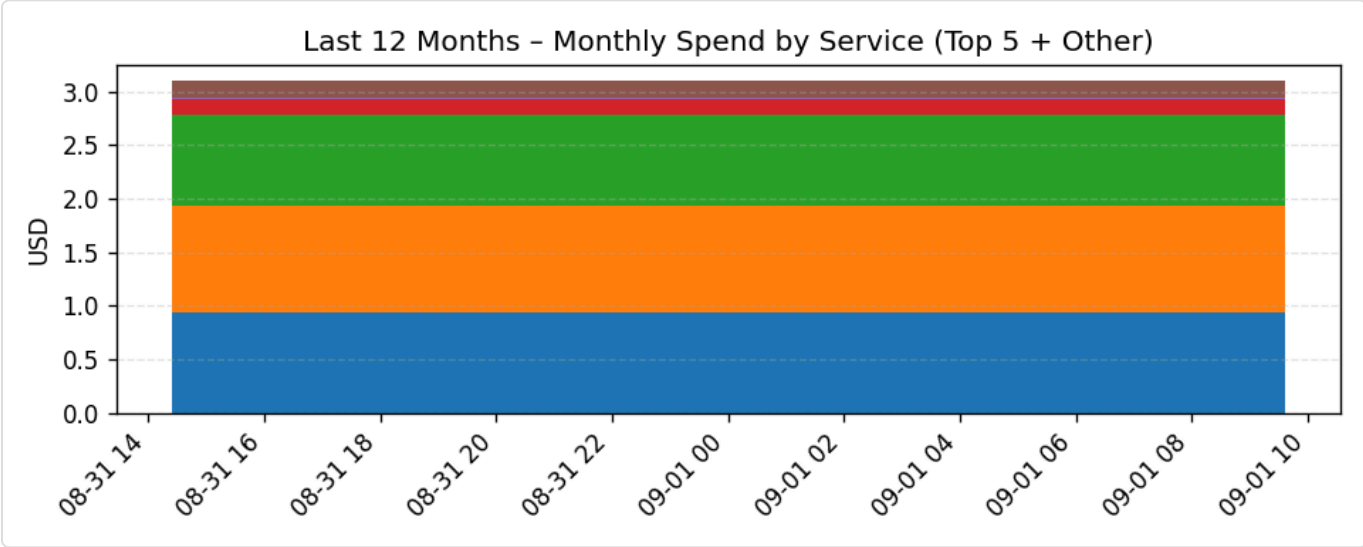
- 2025-09-29 — \$0.0 (~80.0% above 7-day avg)
- 2025-09-30 — \$1.0 (~278.0% above 7-day avg)
- 2025-10-01 — \$1.0 (~90.0% above 7-day avg)

Daily Table (Top Services + Total)

date	AWS Cost Explorer	Amazon Elastic Compute Cloud - Compute	Amazon Virtual Private Cloud	Tax	EC2 - Other	Total
2025-09-22	\$0.0	\$0.0	\$0.0	\$0.15	\$0.0	\$0.15
2025-09-23	\$0.0	\$0.01	\$0.01	\$0.0	\$0.0	\$0.03
2025-09-24	\$0.0	\$0.14	\$0.12	\$0.0	\$0.02	\$0.28
2025-09-25	\$0.02	\$0.14	\$0.12	\$0.0	\$0.02	\$0.3
2025-09-26	\$0.03	\$0.14	\$0.12	\$0.0	\$0.02	\$0.31
2025-09-27	\$0.0	\$0.14	\$0.12	\$0.0	\$0.02	\$0.28
2025-09-28	\$0.0	\$0.14	\$0.12	\$0.0	\$0.02	\$0.28
2025-09-29	\$0.14	\$0.14	\$0.12	\$0.0	\$0.02	\$0.42
2025-09-30	\$0.75	\$0.14	\$0.12	\$0.0	\$0.02	\$1.03
2025-10-01	\$0.47	\$0.14	\$0.12	\$0.04	\$0.02	\$0.79

12-Month Deep Dive (Monthly)

Monthly Spend by Service (Top 5 + Other)



MoM Anomaly Highlights (Monthly)

No month-over-month anomalies detected in the last year.

Monthly Table (Top Services + Other + Total)

month_start	AWS Cost Explorer	Amazon Elastic Compute Cloud - Compute	Amazon Virtual Private Cloud	EC2 - Other	Other	Tax	Total
2025-09-01	\$0.94	\$0.99	\$0.85	\$0.15	\$0.01	\$0.15	\$3.1

Top Services (Past 30 Days)

