

\$205.99M

Total Sales

\$76.96M

Total Profit

\$129.03M

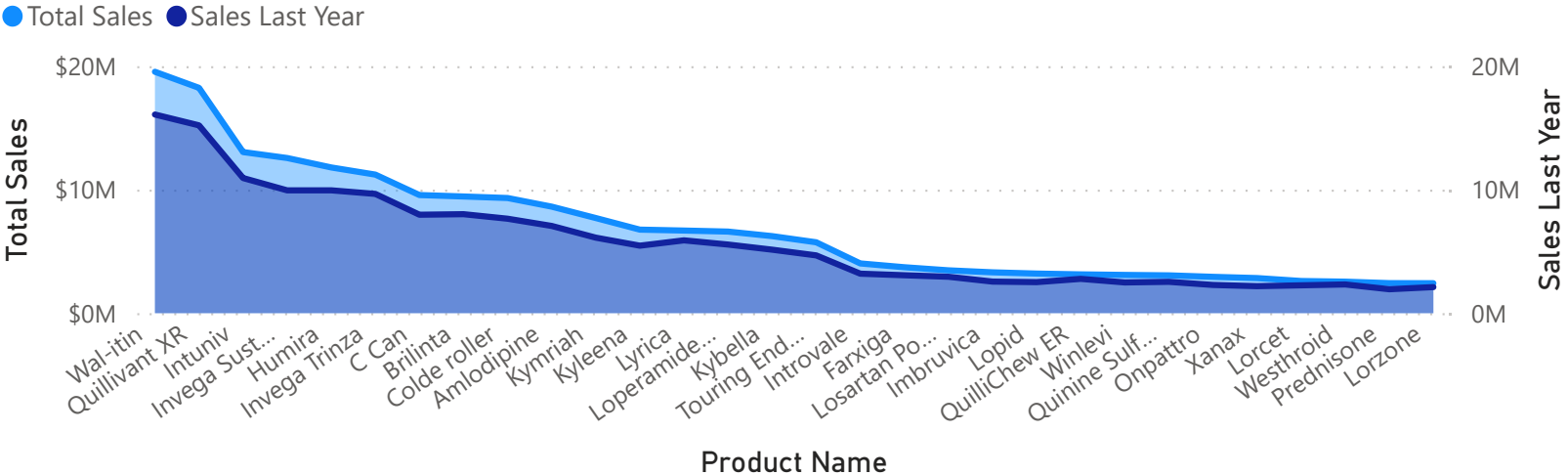
Total Cost

Country

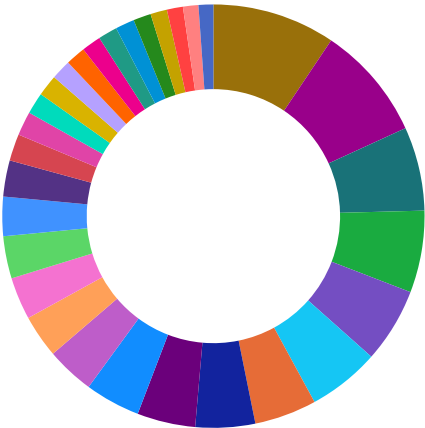
All

Customer Names	Total Sales	Total Cost
Allan Ramos	\$13,35,584.7000000002	\$7,94,076.42899999965
Andrew Meyer	\$47,60,088.7000000002	\$30,17,846.09300000022
Arturo Francis	\$25,37,075.60000000006	\$15,99,024.54600000003
Austin Reynolds	\$21,16,349.09999999996	\$13,29,453.26199999996
Ben Perez	\$32,62,853.09999999996	\$21,05,323.714
Bernadette Page	\$20,36,773.20000000004	\$12,23,672.054
Beth Tucker	\$31,06,991	\$18,87,095.066
Bethany Pena	\$7,55,706.39999999998	\$4,87,320.882000000022
Billie Chandler	\$74,78,131.30000000045	\$47,87,423.02499999966
Blake Bridges	\$10,03,485.80000000002	\$6,54,136.342999999964
Bobbie Ryan	\$26,30,433.39999999999	\$16,22,493.37299999997
Brooke Horton	\$34,28,570.9	\$21,41,523.94800000003
Carla Mccormick	\$8,53,338.800000000016	\$5,54,671.693999999999
Cassandra Franklin	\$1,04,20,597.09999999985	\$65,32,302.08200000116
Cecilia Manning	\$27,49,043.5	\$17,79,987.3920000001
Christina Fuller	\$43,38,471.1	\$26,45,132.52999999984
Christy Olson	\$9,19,474.500000000012	\$5,87,911.063999999999
Cindy Becker	\$59,00,743.59999999978	\$37,74,144.97400000013
Colleen Warren	\$23,11,975.69999999997	\$14,63,350.01499999994
Dan Peterson	\$31,31,372.29999999993	\$19,06,266.71400000009
Della Jensen	\$47,25,737.79999999961	\$29,67,615.18800000024
Don Gonzales	\$11,49,988.000000000002	\$7,67,016.200999999988
Donna Reid	\$19,44,380.19999999997	\$11,99,239.29800000002
Drew Rogers	\$43,30,116.2	\$27,09,756.24099999981
Total	\$20,59,94,816.5	\$12,90,32,735.180000004

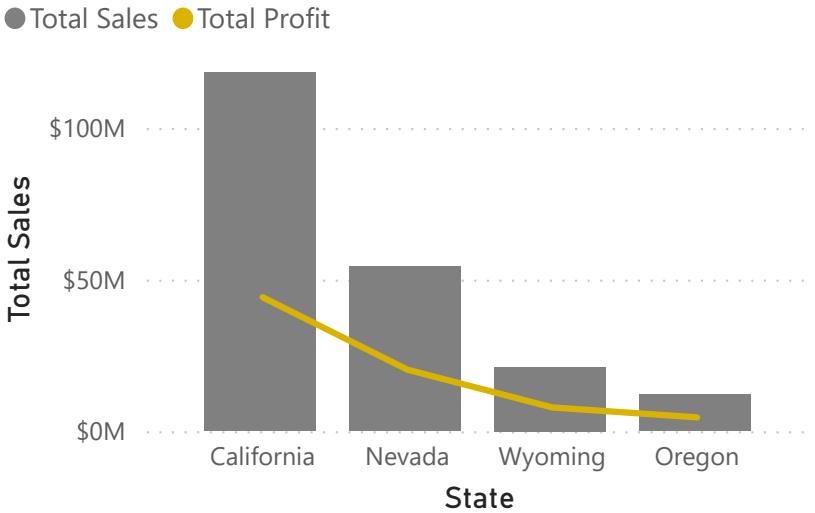
Total Sales and Sales Last Year by Product Name



Total Cost by Product Name



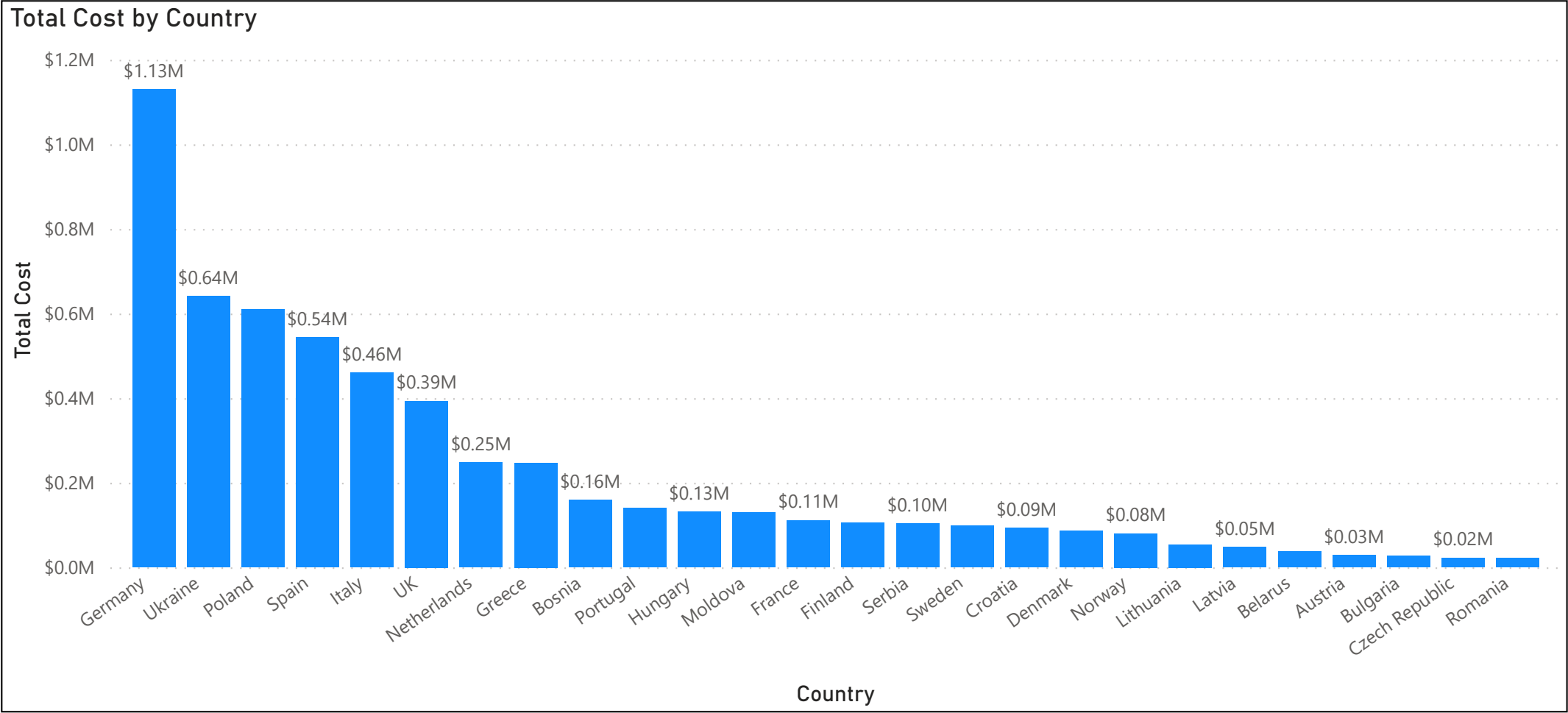
Total Sales and Total Profit by State





# Colde roller

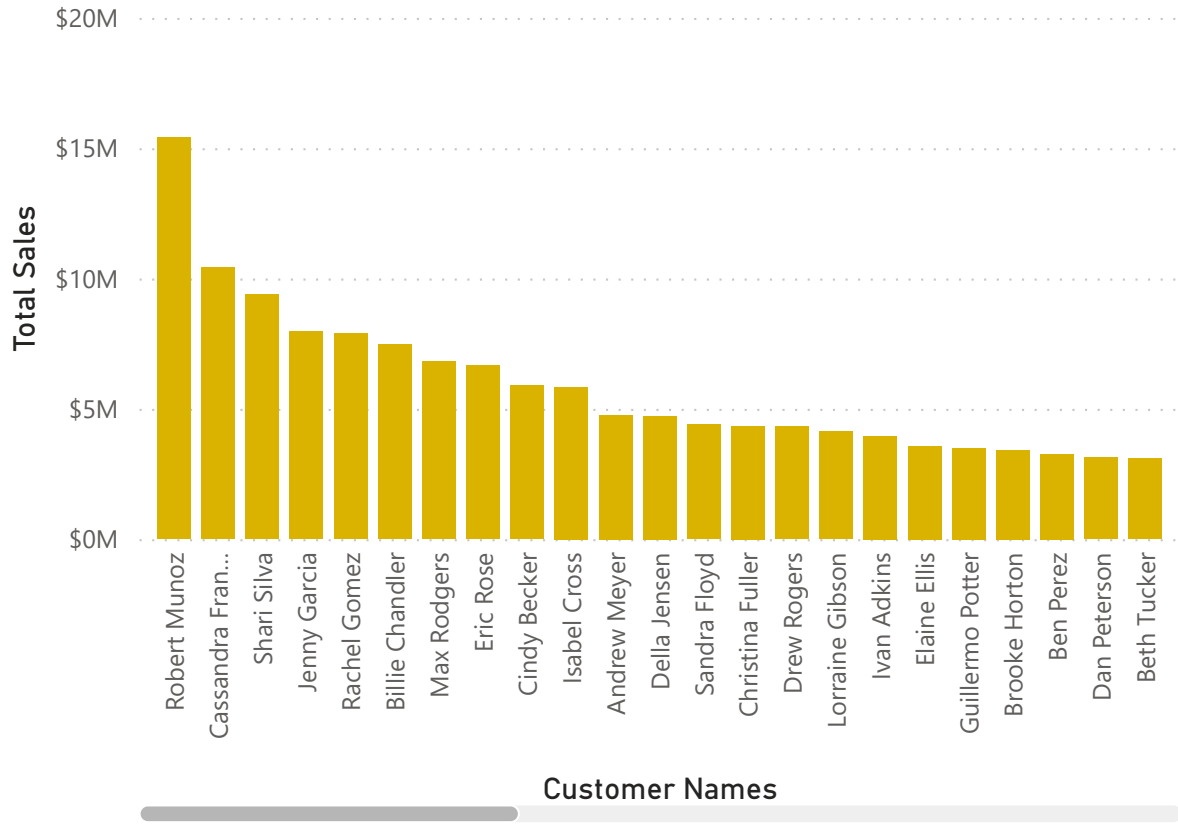
Product Name



# This is a Sales and Profit Report

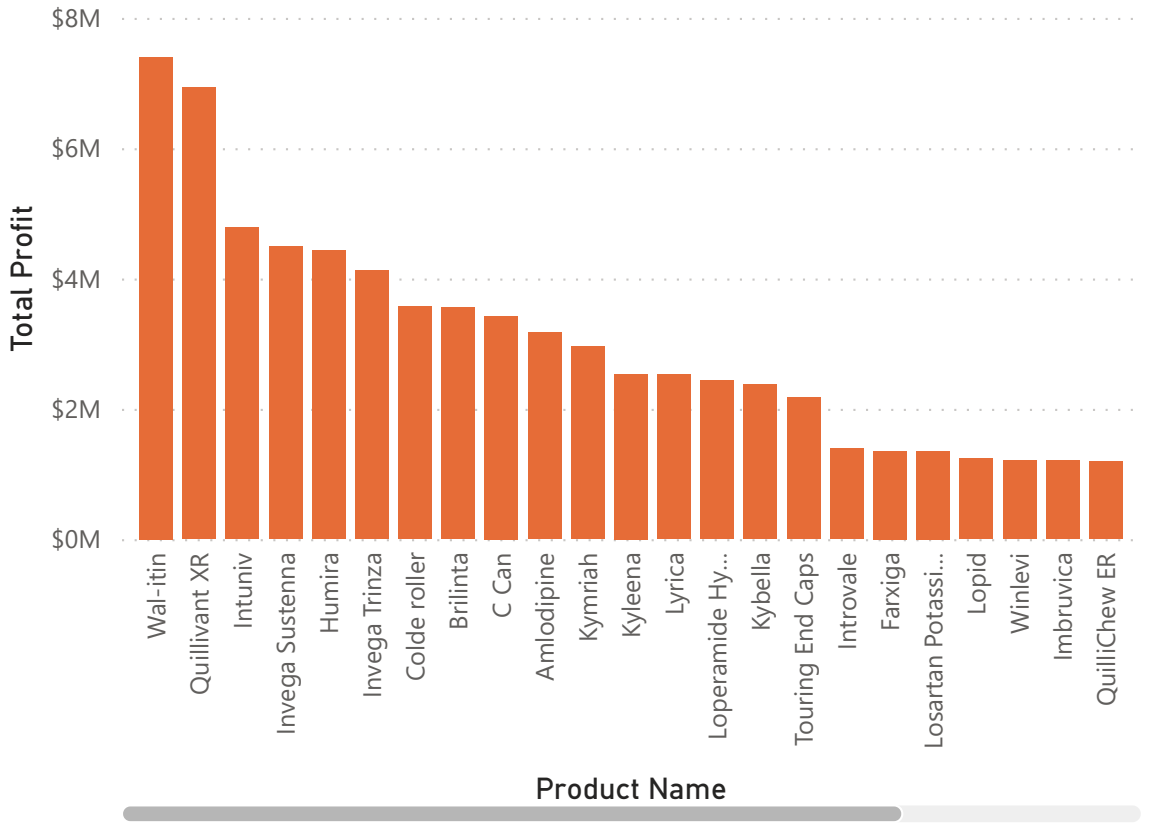
Show All

Total Sales by Customer Names



Sales

Total Profit by Product Name



Profit



**Feedback**

- 1 2 3 4 5
- 