



My Possibilities 2023 Survey Dashboard

Total Responses  
**197**



Male  
**91**  
52%



Female  
**84**  
48%

HIPster

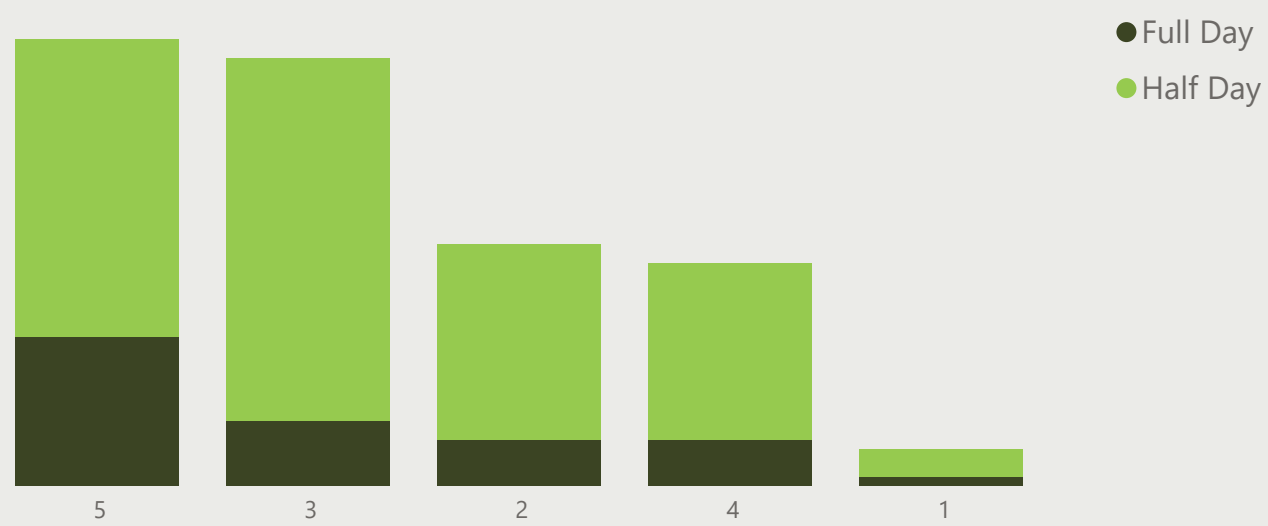
Caregiver

Lifelong Learning

Online

Clinical

Days Per Week Attended MP



"I like being Hipster because I get to learn something new everyday in my classes."

Social-Emotional Skills



**98%**

I Like Being a HIPster

**97%**

My Instructors Care About Me

**94%**

I've Made HIPster Friends

**96%**

I'm Excited about My Future

Lifelong-Learning



**93%**

I've Learned Something New

**82%**

I Share What I Know

**95%**

I Learn to Make Good Choices

Independence



**96%**

I Pick My Own Classes

**93%**

MP is Where I Want to Be

**91%**

I Keep Trying When Things are Hard



My Possibilities 2023 Survey Dashboard

Total Responses  
**14**

Male  
**8**  
57%

Female  
**6**  
43%

HIPster

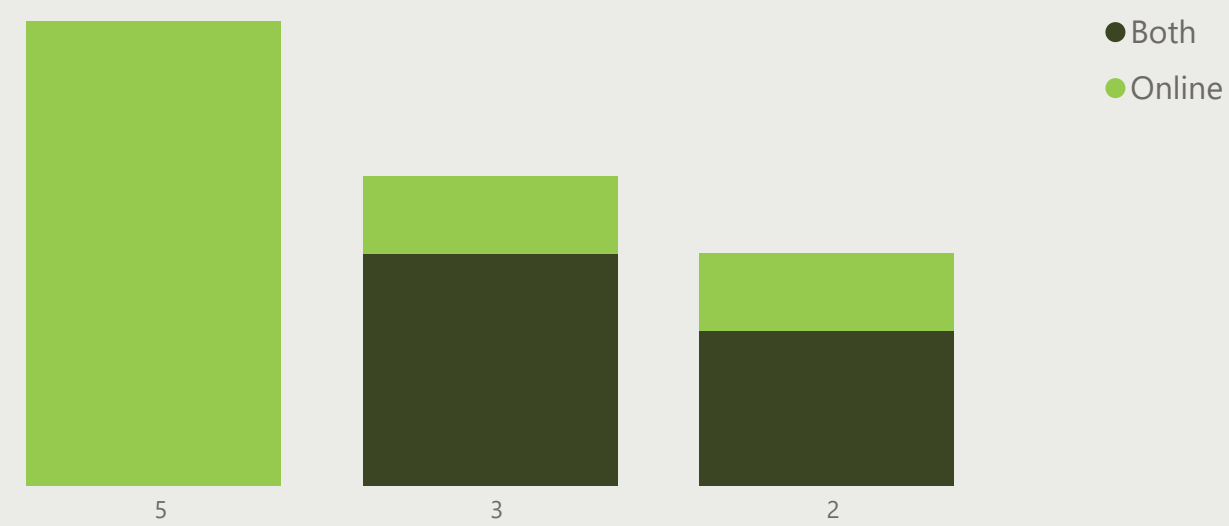
Caregiver

Lifelong Learning

Online

Clinical

Days Per Week Attended MP



" I like online more than in person. I like to make everybody happy. Everyone here is my friends."

Social-Emotional Skills



100%

I Like Being a HIPster

100%

My Instructors Care About Me

100%

I've Made HIPster Friends

93%

I'm Excited about My Future

Lifelong-Learning



100%

I've Learned Something New

100%

Can you share what you know with your class?

100%

I Learn to Make Good Choices

Independence



100%

I Pick My Own Classes

100%

MP is Where I Want to Be

93%

I Keep Trying When Things are Hard



## My Possibilities 2023 Survey Dashboard

Total Responses

104



Male

60

58%



Female

44

42%

HIPster

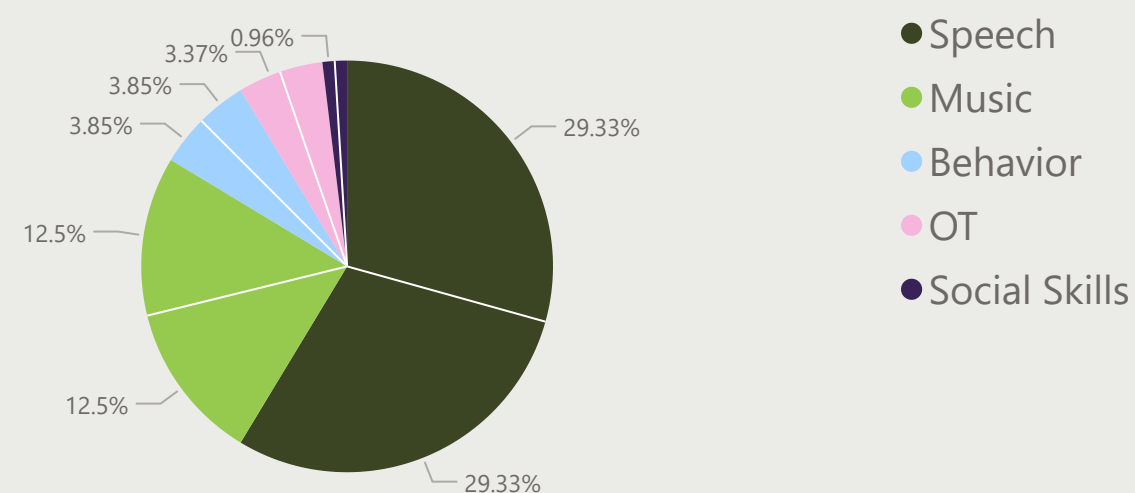
Caregiver

Lifelong Learning

Online

Clinical

Types of Therapy



"To grow and learning how to be more positive"

## Feedback About Therapy



100%

I Like Therapy at MP

97%

I Choose What I Work On In Therapy

100%

Therapist Helps Me Learn New Skills

## Skills Learned in Therapy



96%

How to Ask For Help

99%

How to Communicate with Family/Friends

93%

How to Share Wants/Needs

94%

How to Cope with Emotions

96%

Use New Skills Outside of MP



## My Possibilities 2023 Survey Dashboard

Total Responses

104



Male

61

59%



Female

43

41%

HIPster

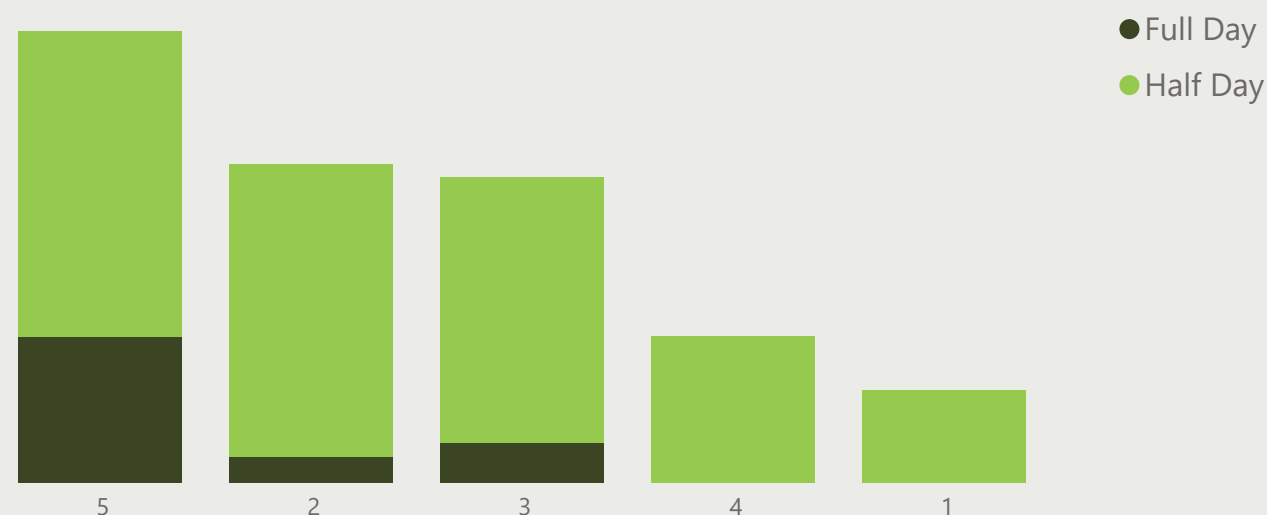
Caregiver

Lifelong Learning

Online

Clinical

Days Per Week Attended MP



"MP provides Rosanne a place that is her own, separate from her family. It's her space to learn and grow and socialize."

## MP Programs



82%

Meet the needs of my HIPster.

95%

Provide a safe and supportive environment for my HIPster.

87%

Promote socialization, skill-building, and personal growth.

88%

Structure and routine work well for my HIPster.

89%

Provide opportunities for community engagement, meaningful activities, and events.

82%

Provide culture, philosophy, approach that align with values and goals of my HIPster.

79%

MP communicates effectively regarding schedules, events, and activities.

## MP Staff

86%



Knowledgeable and have experience working with individuals with diverse needs.

78%

Address the individual needs of my HIPster

88%

Flexible and adapt to accommodate HIPsters' needs.

## Program Accessibility

42%



Cost of the program limits how often my HIPster can attend.

23%

Transportation is a challenge for my HIPster to attend MP.



My Possibilities 2023 Survey Dashboard

Total Responses  
**12**

Male  
**10**  
83%

Female  
**2**  
17%

HIPster

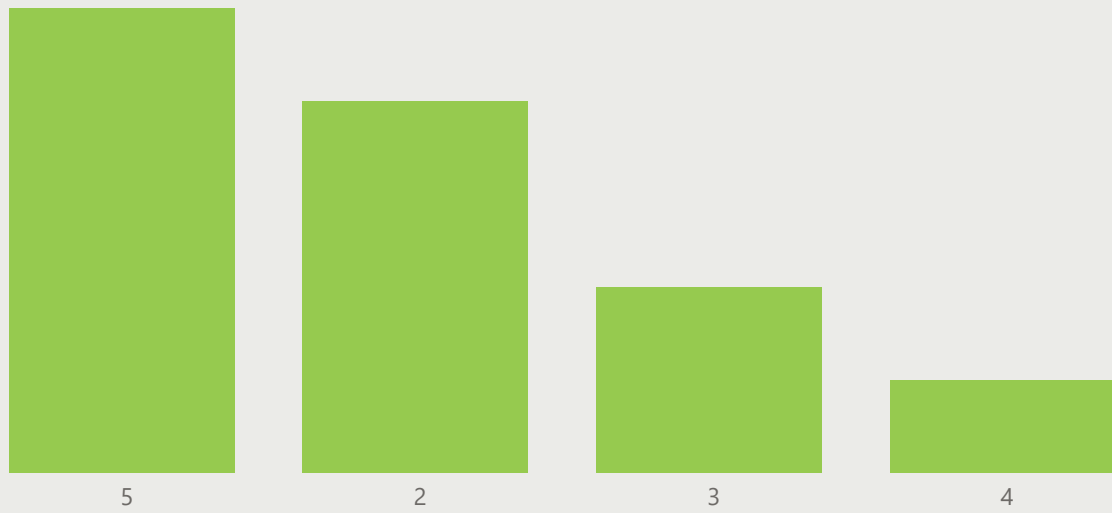
Caregiver

Lifelong Learning

Online

Clinical

Days Per Week Attended MP



"Thank you! It is wonderful,  
stimulating afternoon socialization  
for Tim!"

MPower Online Program



**92%**

Meet the needs of my HIPster.

**100%**

Provide a safe and supportive environment for my HIPster.

**92%**

Promote socialization, skill-building, and personal growth.

**92%**

Flexible and adapt to accommodate HIPsters' needs.

**100%**

Provide culture, philosophy, approach that align with values and goals of my HIPster.

**50%**

Would like additional opportunities for socialization outside of MP Online

Online Staff



**100%**

Knowledgeable and have experience working with individuals with diverse needs.

**83%**

Address the individual needs of my HIPster

**92%**

Flexible and adapt to accommodate HIPsters' needs.

Program Accessibility



**33%**

Cost of the program limits how often my HIPster can attend.

**50%**

Transportation is a challenge for my HIPster to attend MP.

**50%**

Would like additional opportunities for socialization outside of MP Online



### My Possibilities 2023 Survey Dashboard

Total Responses  
**43**

Male  
**28**  
65%

Female  
**15**  
35%

HIPster

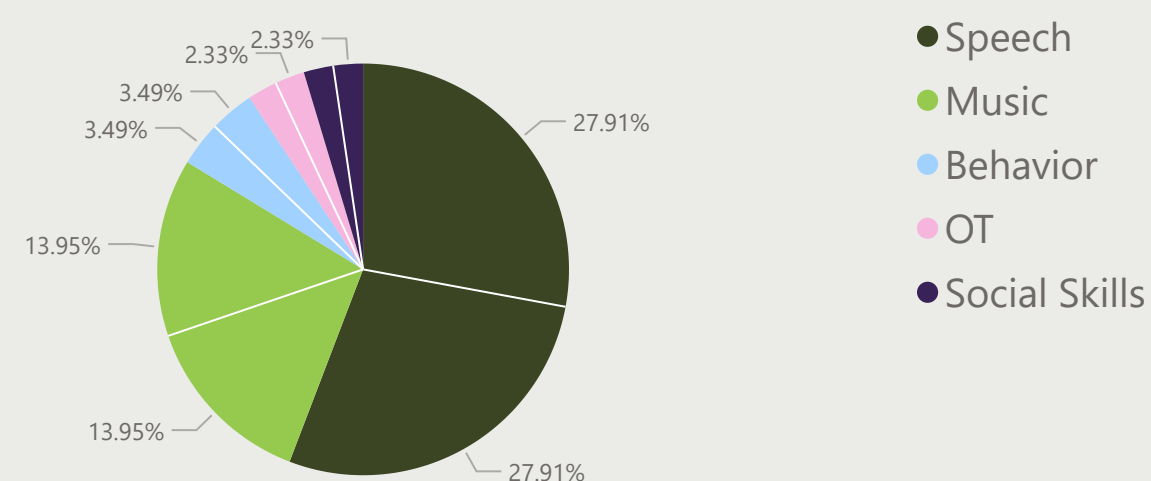
Caregiver

Lifelong Learning

Online

Clinical

Types of Therapy



"More communication between therapists and family. Monthly updates would be appreciated. Response time to email communication from family shouldn't be too long. On a positive note, my son enjoys thera...

### Therapy Program Feedback



**88%**

I am satisfied with the therapy services at MP.

**91%**

Flexible and adapt to accommodate HIPsters' needs.

**70%**

MP communicates effectively regarding schedules, events, and activities.

**84%**

Address the individual needs of my HIPster

**42%**

I would like to see additional therapy services added to the program.

**16%**

Cost of the program limits how often my HIPster can attend.

### My HIPster's Progress



**67%**

More independent since starting therapy at MP.

**81%**

Communication skills have improved since starting therapy at MP.

**70%**

Daily living skills have improved since starting therapy at MP.

**81%**

Social skills have improved since starting therapy at MP.