

# HR Dashboard

Month

April 22

May 22

June 22

99

Total Employees

4369

Total Working Days

4012

Present Days

91.83%

Presence %

10.0%

WFH %

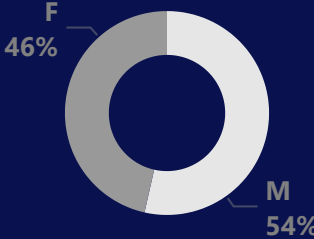
1.10%

SL %

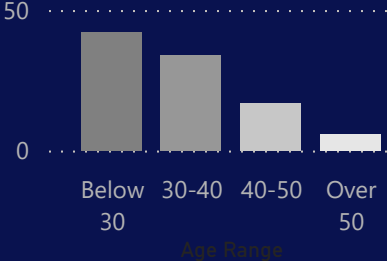
## Employee % Report

Emp Name	Presence %	WFH %	SL %
Aditya Walls	93.33%	7.1%	0.00%
Adriel Pace	98.21%	5.5%	0.00%
Adyson Moyer	98.21%	10.9%	0.00%
Alexander Davenport	100.00%	100.0%	0.00%
Alyson Huber	100.00%	0.0%	0.00%
Ana Little	76.36%	0.0%	1.82%
Andrew Cummings	95.24%	40.0%	0.00%
April Ayers	96.43%	0.0%	1.79%
Athena Rios	90.00%	7.4%	0.00%
Ayanna Atkins	58.93%	9.1%	10.71%
Bo Cordova	83.93%	23.4%	1.79%
Boston Mergo	96.43%	0.0%	0.00%

## Total Employees by Gender



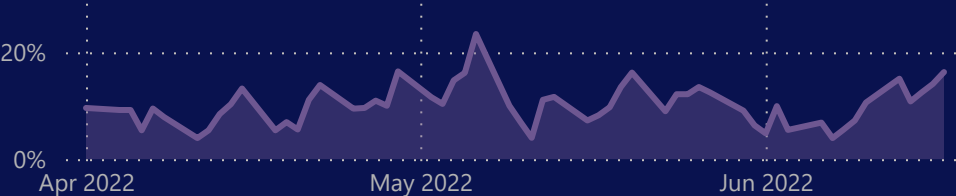
## Total Employees Age Range



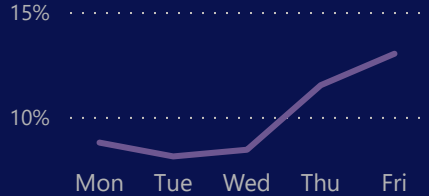
## Employee Attendance

Emp Name	01 April 2022	04 April 2022
Zaiden Wheeler		
Xiomara Ruiz	P	P
Will Mahoney	P	P
Weston Horton	P	P
Tucker Austin	P	P
Tucker Ortega	P	P

## WFH % by Date



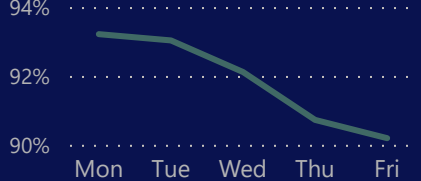
## WFH % by Day



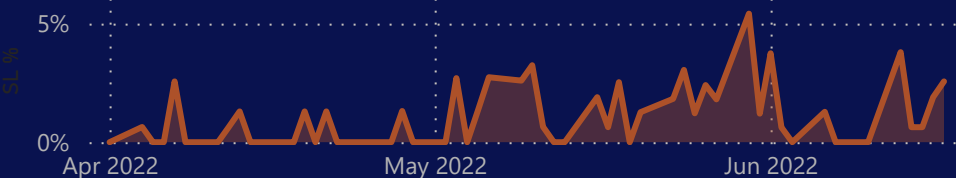
## Presence % by Date



## Presence % by Day



## SL % by Date



## SL % by Day

