

Non-Commercial Dashboard

Select Asset

GOLD - COMMODITY... ▾

Navigation

- ☒ Weekly Macro View
- ☐ Quarterly KL View

☒ Supabase Connected

Data Sources:

- Price: Yahoo Finance
- COT: CFTC Public Data
- Storage: Supabase



Weekly Macro View

GOLD - COMMODITY EXCHANGE INC. (GC=F)

Debug: Weekly Price Data Table

	symbol	date	Open	High	Low	Close	Volume	price	datetime
1520	GC=F	2025-07-09 22:00:00-04:00	3330.7	3332.2	3326.6001	3327.6001	3787	3327.6001	2025-07-10 0
1521	GC=F	2025-07-09 23:00:00-04:00	3327.7	3329.1001	3324.2	3324.3999	3678	3324.3999	2025-07-10 0
1522	GC=F	2025-07-10 00:00:00-04:00	3324.3	3330.8999	3323.5	3330.3999	2562	3330.3999	2025-07-10 0
1523	GC=F	2025-07-10 01:00:00-04:00	3330.3999	3333.7	3329.1001	3329.7	3808	3329.7	2025-07-10 0
1524	GC=F	2025-07-10 02:00:00-04:00	3329.7	3336.8999	3329	3333.7	5882	3333.7	2025-07-10 0
1525	GC=F	2025-07-10 03:00:00-04:00	3333.6001	3338	3328.2	3329.3999	6090	3329.3999	2025-07-10 1
1526	GC=F	2025-07-10 04:00:00-04:00	3329.6001	3338.8	3328.1001	3337.2	4661	3337.2	2025-07-10 1
1527	GC=F	2025-07-10 05:00:00-04:00	3337.3	3338.7	3331.6001	3335.2	4441	3335.2	2025-07-10 1
1528	GC=F	2025-07-10 06:00:00-04:00	3335.3	3337.6001	3330.8	3334.2	4598	3334.2	2025-07-10 1
1529	GC=F	2025-07-10 07:00:00-04:00	3334.2	3339.3999	3326.8999	3329.2	8948	3329.2	2025-07-10 1

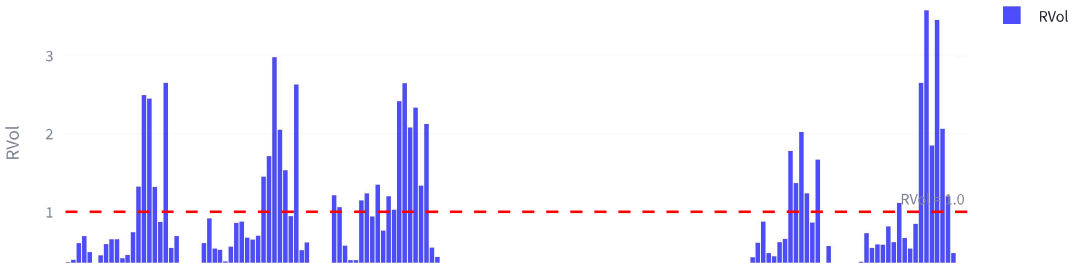
Weekly Price Chart (1H)

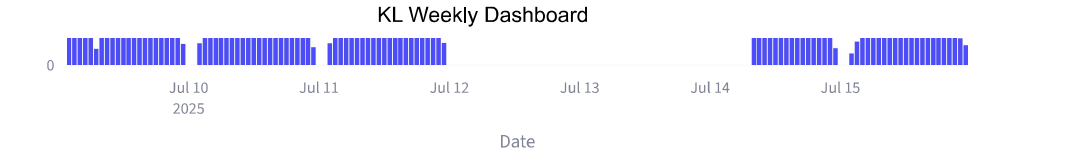
GOLD - COMMODITY EXCHANGE INC. - Weekly Price



Weekly RVol Chart (1H)

GOLD - COMMODITY EXCHANGE INC. - Weekly RVol





🎯 Key Liquidity (KL) Selection

Click on a candle to mark non-commercial entry points for KL calculation

Select candle date/time for KL calculation:

Tuesday, 2025-07-15 23:00

▼

Add KL Zone

Debug KL Entry

Clear All KL Zones

COT Analytics (Last Week)

Latest Net Change (%)

1.76%

KL Weekly Dashboard

Select Asset

GOLD - COMMODITY EXCHANGE INC.

▼

GOLD - COMMODITY EXCHANGE INC. (GC=F) - Weekly Price Chart (1H)

Select candle date/time for KL calculation:

Tuesday, 2025-07-15 15:00


▼

GOLD - COMMODITY EXCHANGE INC. - Weekly Price



Weekly RVol Chart (1H)

GOLD - COMMODITY EXCHANGE INC. - Weekly RVol



Jul 10 2025	Jul 11	Jul 12	Jul 13	Jul 14	Jul 15
Date					