

Item 1

Item 2

Item 3

QUANTUM ANALTICS SALE



Total Revenue

\$2,028,591

Avearge
Revenue

\$1,014

Number of
Sales Person

8

Total Quantity
Sold

9,119

Maximum
Quantity Sold

9

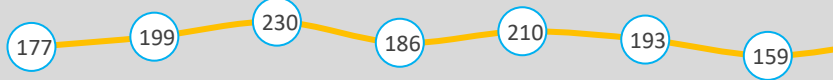
Number of
Items

5

Total Price of
Items

\$447,340

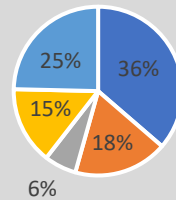
Sales Trend('ooo)




January February March April May June July

Item contribution by Revenue

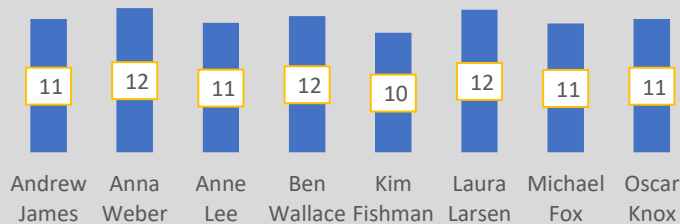
- Item 1
- Item 2
- Item 3
- Item 4
- Item 5



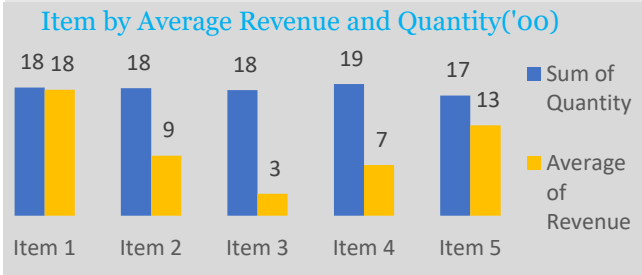
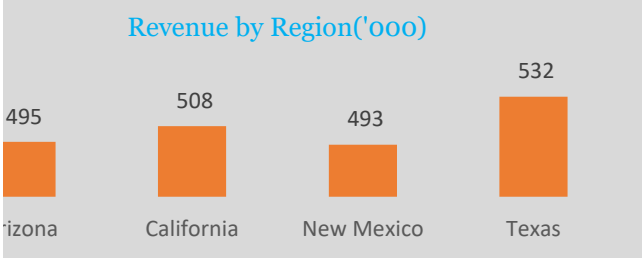
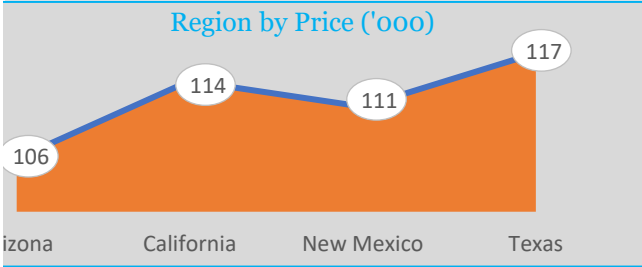
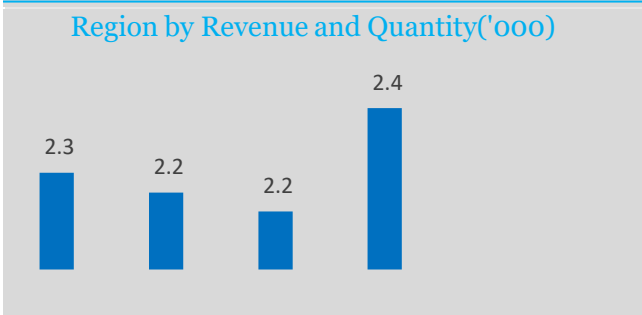
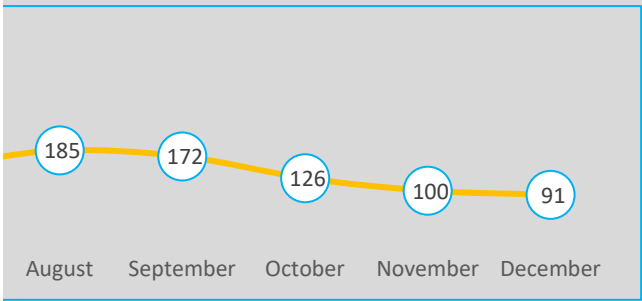
Top 10 Company Contribution by Revenue('ooo)



Sales Person by Quantity Sold('oo)



EXECUTIVE DASHBOARD



January	February
March	April
May	June
July	August
September	October
November	December

Company A	Company B
Company C	Company D
Company E	Company F
Company G	Company H
Company I	Company J
Company K	Company L
Company M	Company N
Company O	Company P
Company Q	Company R
Company S	Company T

Andre...	Anna ...	Anne Lee
Ben W...	Kim Fis...	Laura L...
Michae...	Oscar K...	

Arizona	California	^
New Mexico	Texas	▼