



Git 설치 및 Github 가입 안내


박희찬 @ 국민대학교 SW 여름캠프

Git 설치

git --distributed-is-the-new-centralized

Git is a **free and open source** distributed version control system designed to handle everything from small to very large projects with speed and efficiency.

Git is **easy to learn** and has a **tiny footprint with lightning fast performance**. It outclasses SCM tools like Subversion, CVS, Perforce, and ClearCase with features like **cheap local branching**, convenient **staging areas**, and **multiple workflows**.

 **Learn Git in your browser for free with Try Git.**

About
The advantages of Git compared to other source control systems.

Documentation
Command reference pages, Pro Git book content, videos and other material.

Downloads
GUI clients and binary releases for all major platforms.

Community
Get involved! Bug reporting, mailing list, chat, development and more.

Latest source Release
2.13.2
Release Notes (2017-03-24)
Downloads for Mac

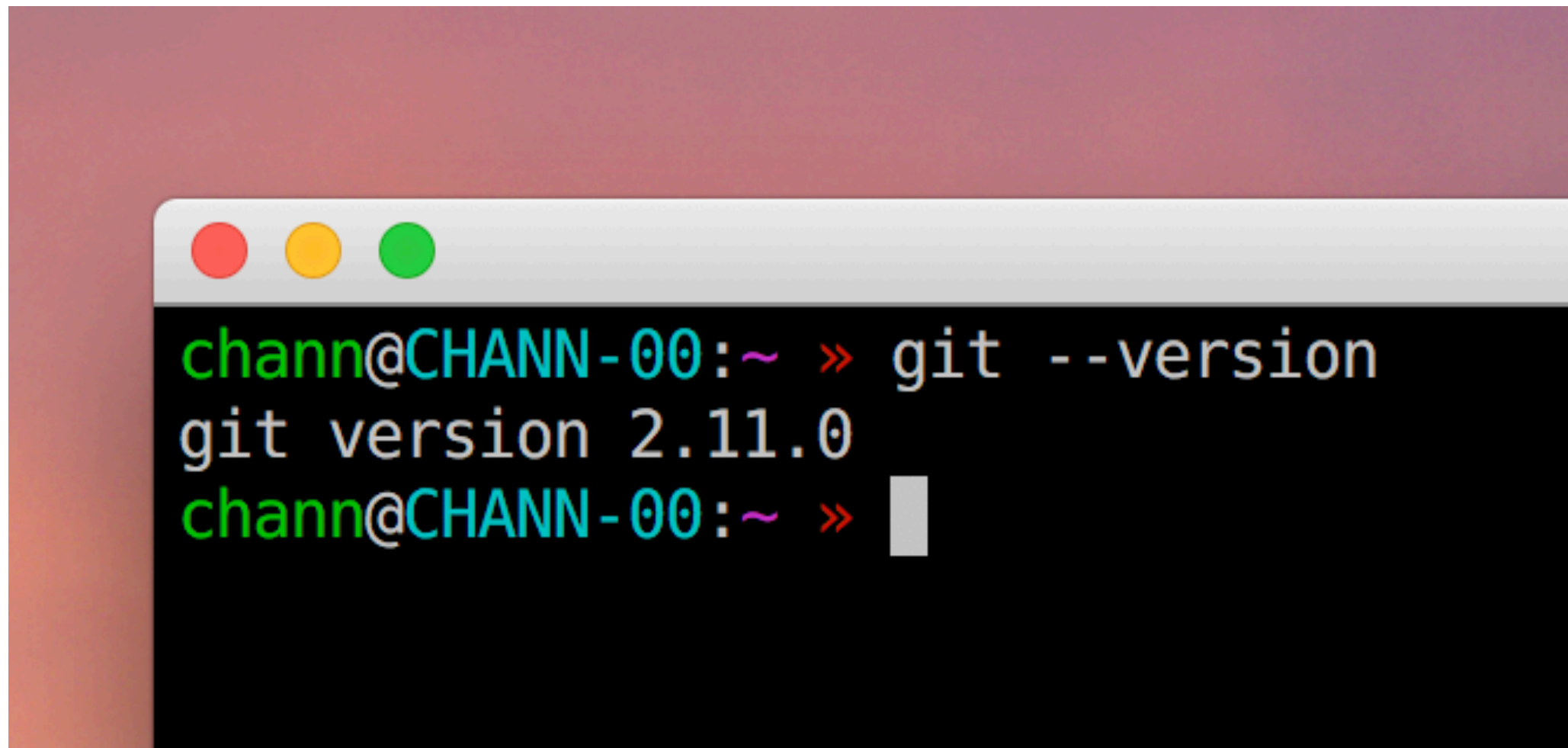
Pro Git by Scott Chacon and Ben Straub is available to [read online for free](#). Dead tree versions are available on [Amazon.com](#).

Mac GUIs **Tarballs**
Windows Build **Source Code**

<https://git-scm.com>

위의 링크로 이동하셔서 Git 을 다운로드 받아서 설치해주세요.

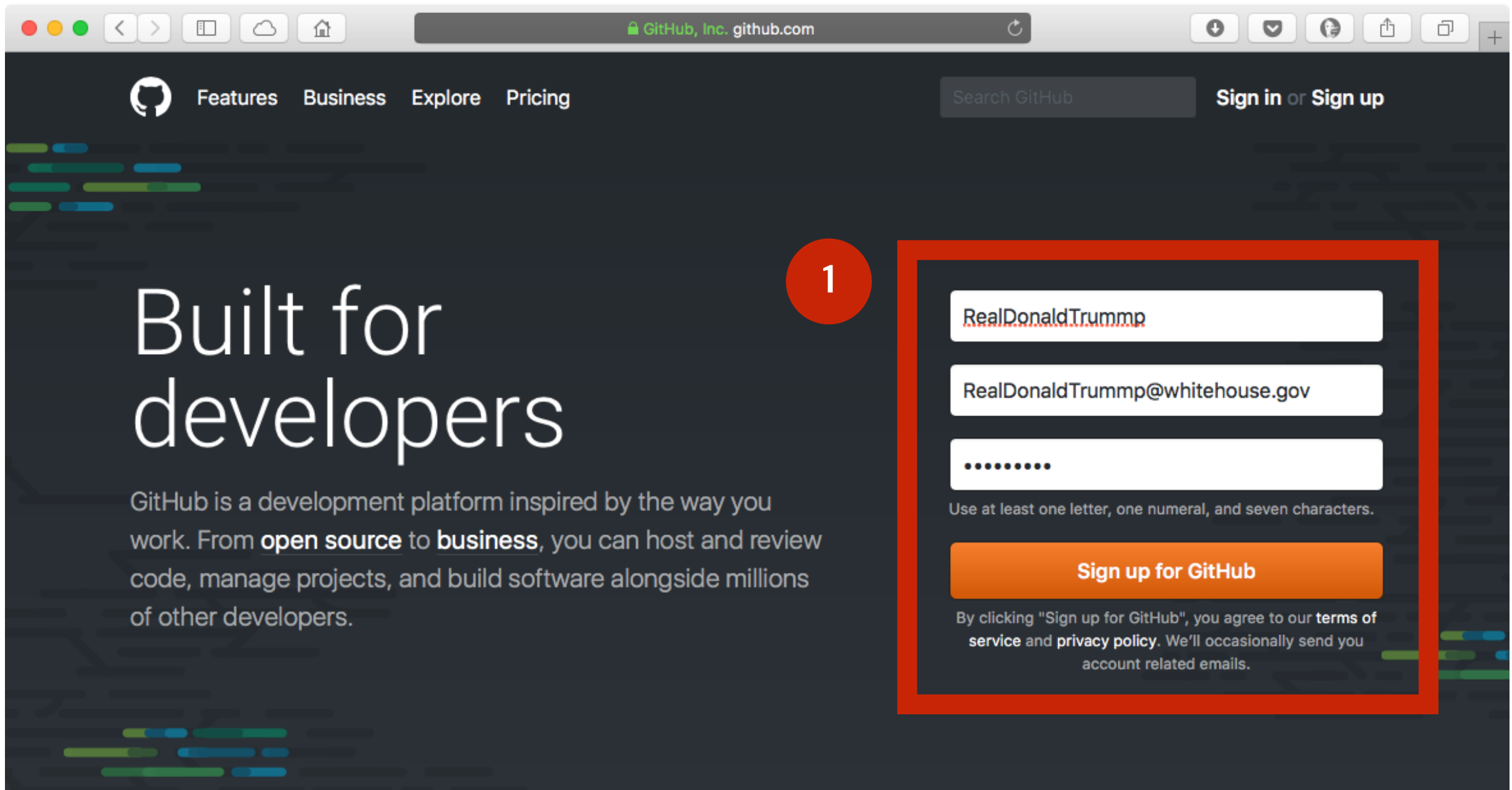
Windows 를 사용하시는 분들은 설치과정 중간에 Git for Bash 를 체크해서 같이 설치해주세요!

A screenshot of a macOS-style terminal window with a dark background and a light gray title bar containing three colored window control buttons (red, yellow, green). The terminal text is as follows:

```
chann@CHANN-00:~ >> git --version  
git version 2.11.0  
chann@CHANN-00:~ >> █
```

설치 후 터미널에서 `git --version` 이라는 명령어를 입력했을 때, 버전 정보가 출력되는지 꼭 확인해주세요.

Github 가입



<https://github.com>

위의 링크로 이동하셔서 다음과 같이 회원가입을 해주세요.


GitHub, Inc. github.com/join/plan


Search GitHub Pull requests Issues Gist

Welcome to GitHub

You've taken your first step into a larger world, @RealDonaldTrump.

✓ Completed
Set up a personal account

 Step 2:
Choose your plan

 Step 3:
Tailor your experience

2

Choose your personal plan

☒ Unlimited public repositories for free.

☐ Unlimited private repositories for \$7/month. [\(view in KRW\)](#)

Don't worry, you can cancel or upgrade at any time.

☐ **Help me set up an organization next**
Organizations are separate from personal accounts and are best suited for businesses who need to manage permissions for many employees.
[Learn more about organizations.](#)

3

Continue

Both plans include:


✓ Collaborative code review

✓ Issue tracking

✓ Open source community

✓ Unlimited public repositories

✓ Join any organization

© 2017 GitHub, Inc. [Terms](#) [Privacy](#) [Security](#) [Status](#) [Help](#)  [Contact GitHub](#) [API](#) [Training](#) [Shop](#) [Blog](#) [About](#)

우선은 무료 계정을 선택하시고 진행을 해주시면 됩니다.
나중에 유료 계정으로 나중에 바꿀 수도 있으니깐요.

GitHub, Inc. github.com/join/customize

Search GitHub Pull requests Issues Gist

Welcome to GitHub

You'll find endless opportunities to learn, code, and create,
@RealDonaldTrump.

✓ Completed
Set up a personal account

📄 Step 2:
Choose your plan

⚙️ Step 3:
Tailor your experience

How would you describe your level of programming experience?

☐ Very experienced ☐ Somewhat experienced ☐ Totally new to programming

What do you plan to use GitHub for? (check all that apply)

☐ Project Management ☐ Design ☐ Research
☐ School projects ☐ Development ☐ Other (please specify)

Which is closest to how you would describe yourself?

☐ I'm a professional ☐ I'm a hobbyist ☐ I'm a student
☐ Other (please specify)

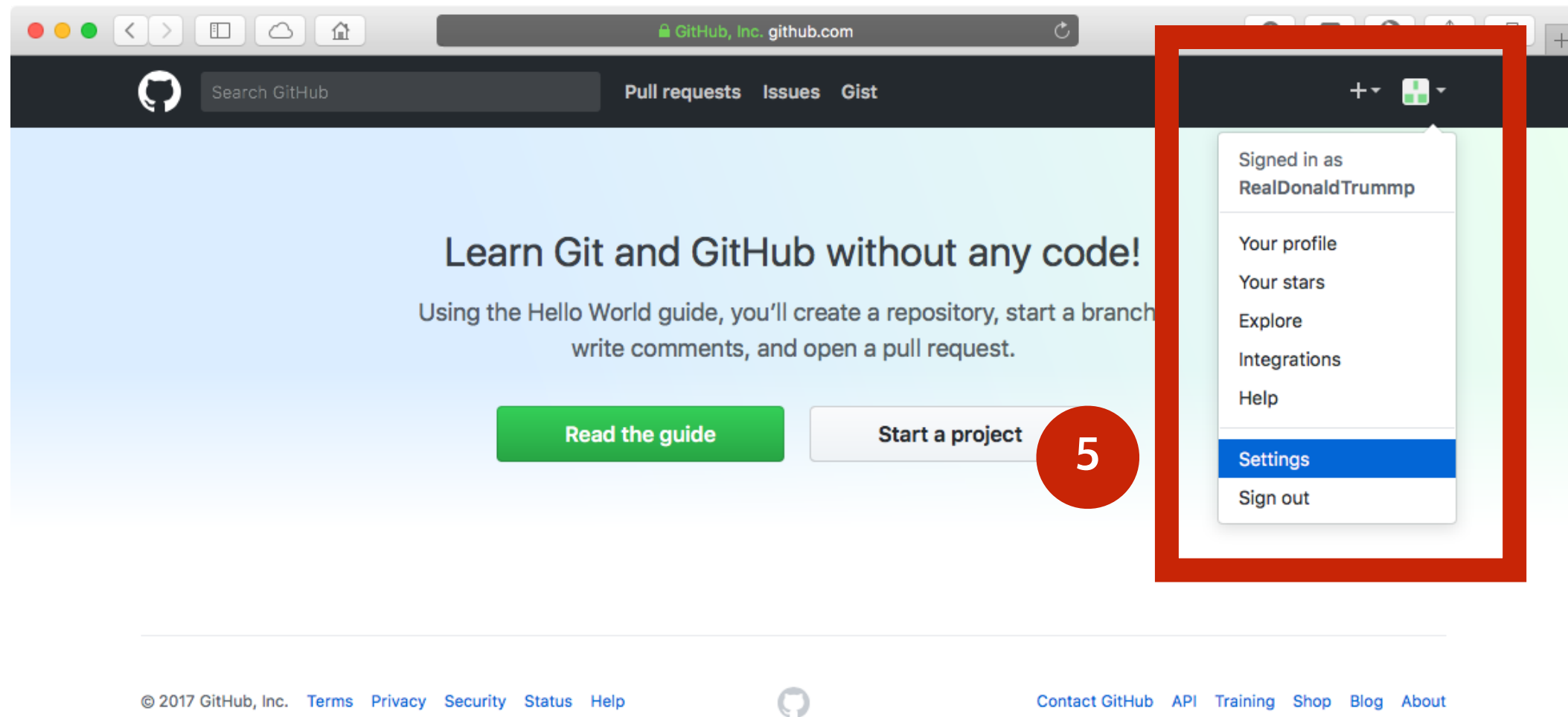
What are you interested in?

e.g. tutorials, android, ruby, web-development, machine-learning, open-source

4

Submit skip this step

그 다음엔 간단한 설문조사 같은 폼이 있는데요. 작성을 하셔도 되고, Skip 하고 넘어가셔도 됩니다.



<https://github.com/settings/profile>

**가입 완료! 마지막으로 원활한 진행을 위해 이메일 인증을 해주세요.
가입할 때 입력하신 메일주소로 가입확인 메일이 왔을거예요.**

GitHub, Inc. github.com/settings/emails

Search GitHub Pull requests Issues Gist

Personal settings

- Profile
- Account
- Emails** ⚠️
- Notifications
- Billing
- SSH and GPG keys
- Security
- Blocked users
- Repositories
- Organizations
- Saved replies
- Authorized applications
- Installed integrations

Developer settings

- OAuth applications
- Integrations
- Personal access tokens

Email

Please verify an email address to collaborate on GitHub, receive notifications, and help us protect your account.

RealDonaldTrummp@whitehouse.gov Primary Public Unverified Verification email sent. [Resend](#) 🗑️

Add email address

Add

Primary email address

RealDonaldTrummp@whitehouse.gov will be used for account-related notifications and for web-based GitHub operations (e.g. edits and merges).

RealDonaldTrummp@whitehouse.gov Save

Backup email address

Your **backup GitHub email address** can be used to reset your password if you no longer have access to your primary email address.

Allow all unverified emails Save

Please add a verified email, in addition to your primary email, in order to choose a backup email address.

Email preferences

☒ **Receive all emails, except those I unsubscribe from.**
We'll occasionally contact you with the latest news and happenings from the GitHub Universe. [Learn more.](#)

☐ **Only receive account related emails, and those I subscribe to.**
We'll only send you legal or administrative emails, and any emails you've specifically subscribed to.

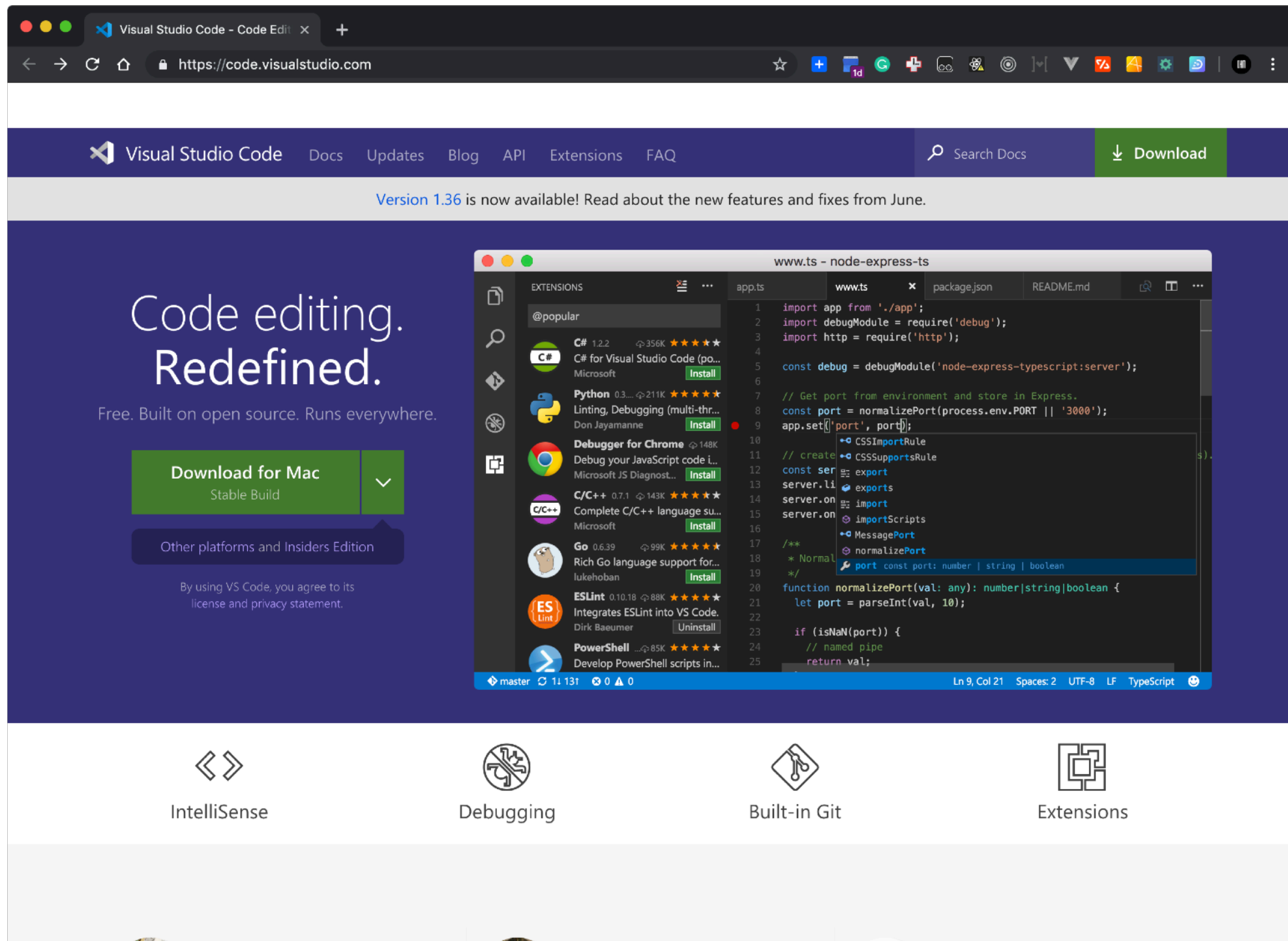
Save email preferences

🔗 Looking for activity notification controls? Check the [Notification center](#)

메일을 확인하시고 인증을 무사히 마치시면 위와 같은 경고 아이콘이 사라집니다.

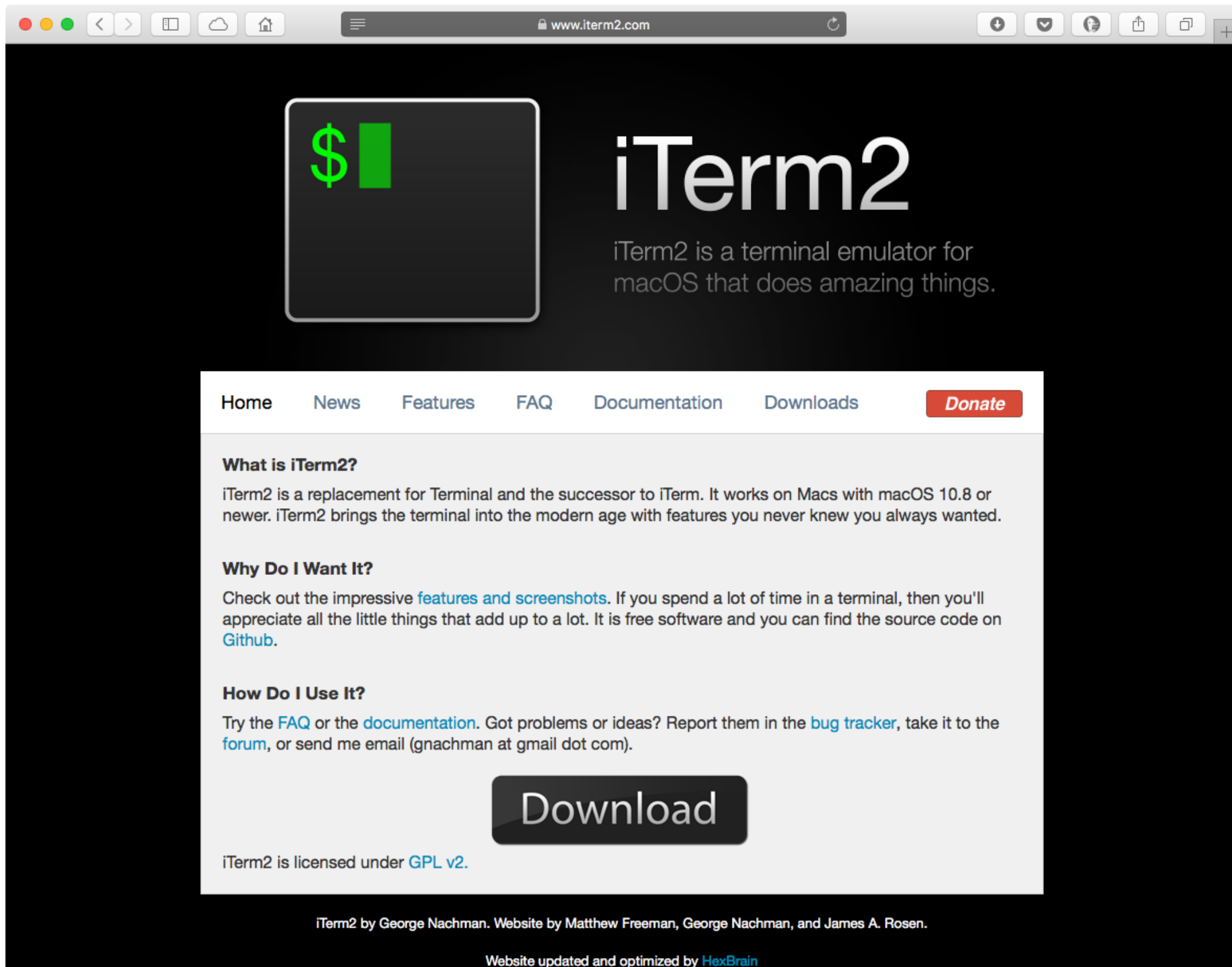
실습에 도움이 되는 프로그램

(선택사항)



<https://code.visualstudio.com/>

위의 링크로 이동해서서 에디터를 다운로드 받아주세요.
VS Code 에디터는 Microsoft 에서 TypeScript 로 개발한 오픈소스 에디터입니다.



<https://www.iterm2.com>

macOS 사용자 분이시라면 위의 링크에서 iTerm2 를 받아주세요.
기본 내장 터미널 앱도 좋지만, 위의 프로그램이 더 많은 편의기능을 제공합니다.

NETSARANG COMPUTER

제품안내 다운로드 구입안내 리셀러 고객지원 회사정보 문의처

온라인 스토어

다운로드

제품 다운로드

폰트 다운로드

무료 개인 라이선스


홈 / 다운로드

무료 개인 라이선스

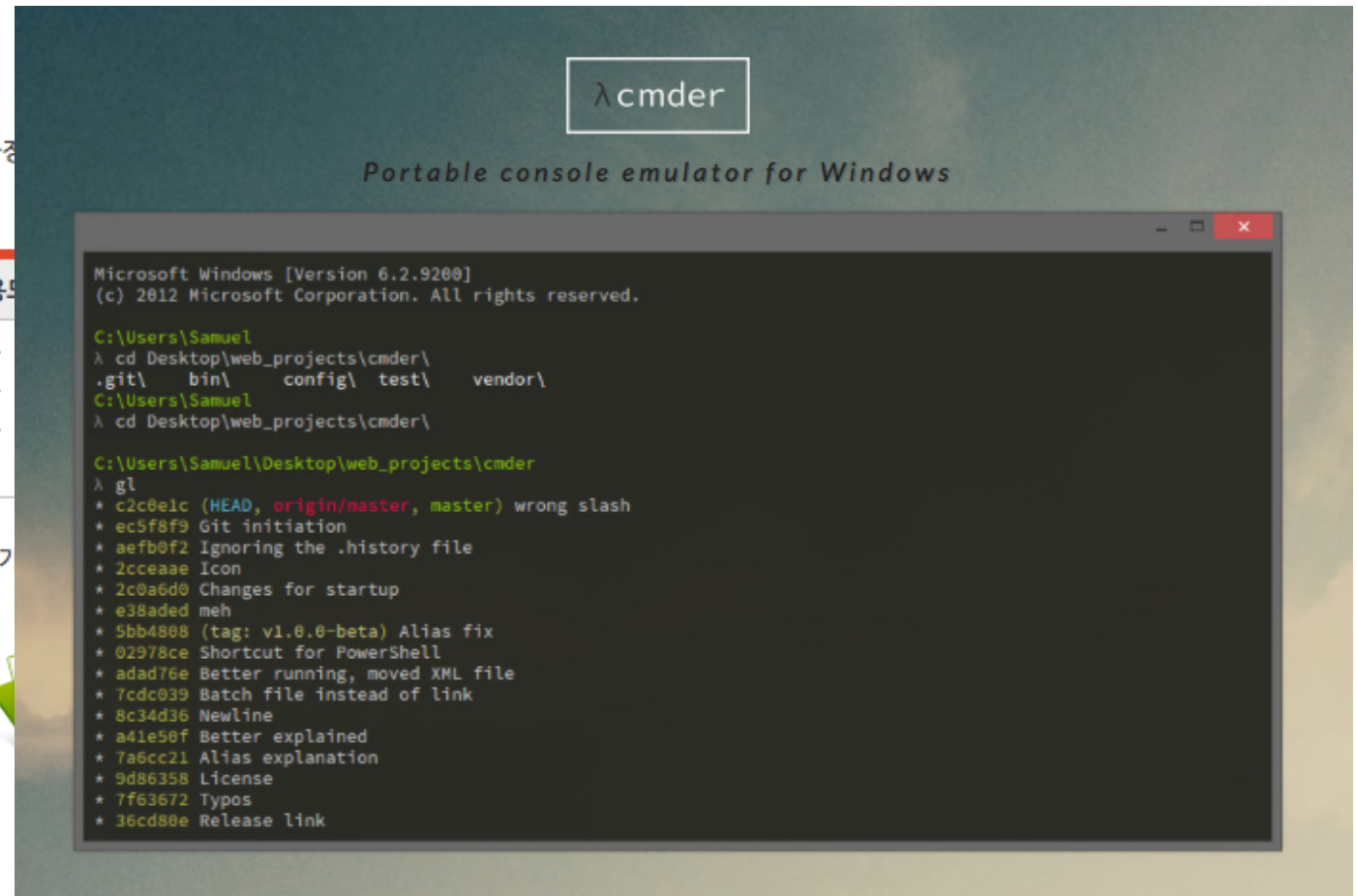
㈜넷사랑컴퓨터는 패키지 소프트웨어 시장 활성화에 기여하기 위해 가장
책을 실시합니다.

대상 제품	대상 고객	구분 기준	용도
Xshell 5 Xftp 5	개인, 학교 사용자	사용처 (가정 및 학교)	-

무료로 공개되는 제품은 버전과 동일한 기능을 가지고 있으며, 별도의 기

 **Xshell 5**
텔넷/SSH 클라이언트
원격 리눅스/유닉스 보안 연결 솔루션

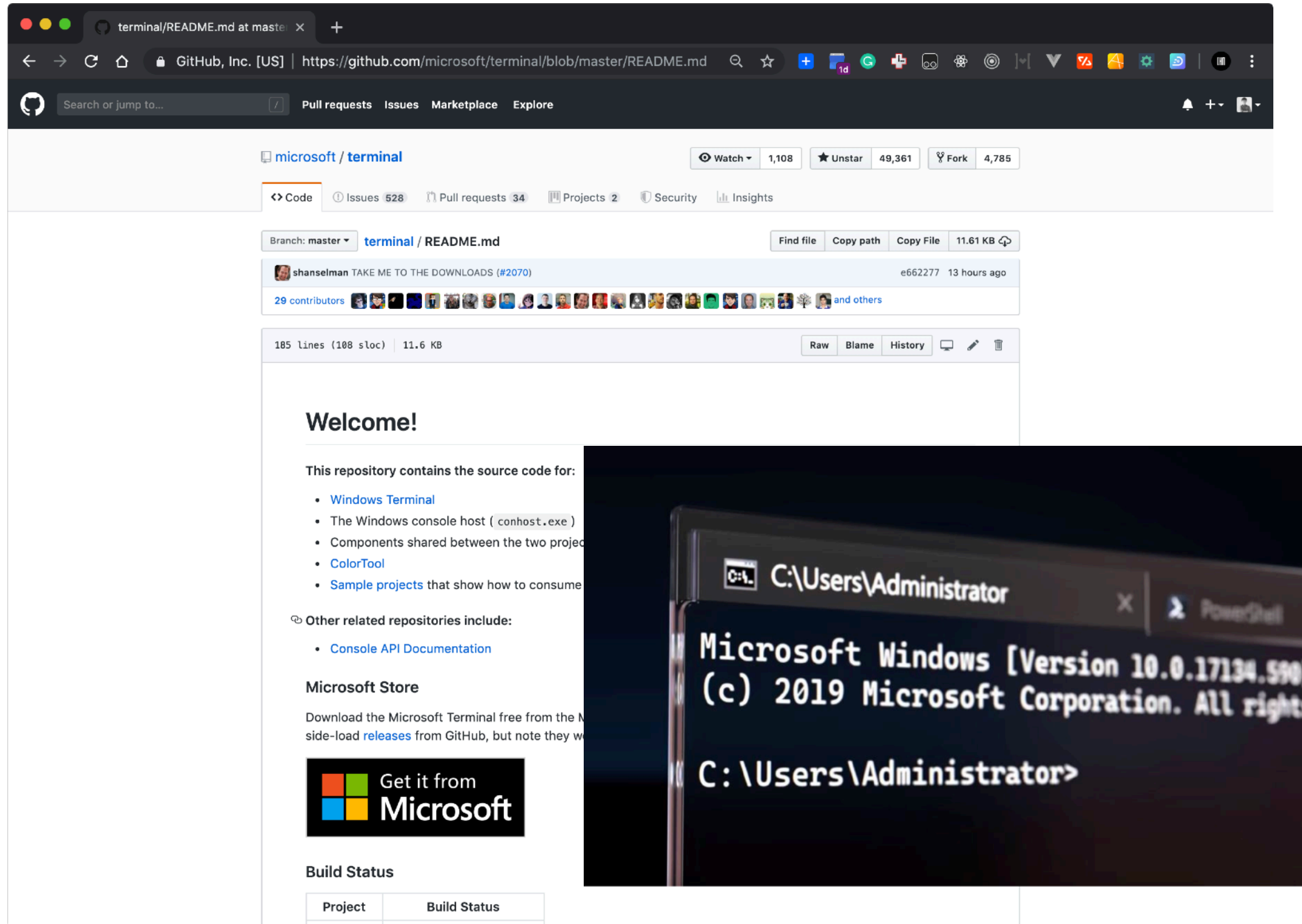
[다운로드](#)



<http://cmder.net>

http://www.netsarang.co.kr/download/free_license.html

Windows 사용자 분이시라면 위의 링크에서 Cmder 를 받아주세요.
회사나 단체가 아닌, 개인 사용자일 경우에는 두번째 링크에서 XShell 5 를 받으셔도 좋습니다.
두 프로그램 다 putty 보다는 좀 더 편리한 기능을 제공하는 좋은 도구들입니다.



terminal/README.md at master · microsoft / terminal

GitHub, Inc. [US] | <https://github.com/microsoft/terminal/blob/master/README.md>

Search or jump to... Pull requests Issues Marketplace Explore

microsoft / terminal

Watch 1,108 Unstar 49,361 Fork 4,785

Code Issues 528 Pull requests 34 Projects 2 Security Insights

Branch: master terminal / README.md

Find file Copy path Copy File 11.61 KB

shanselman TAKE ME TO THE DOWNLOADS (#2070) e662277 13 hours ago

29 contributors and others

185 lines (108 sloc) 11.6 KB

Raw Blame History

Welcome!

This repository contains the source code for:

- Windows Terminal
- The Windows console host (`conhost.exe`)
- Components shared between the two projects
- ColorTool
- Sample projects that show how to consume the console API

Other related repositories include:


- Console API Documentation

Microsoft Store

Download the Microsoft Terminal free from the Microsoft Store. You can also side-load [releases](#) from GitHub, but note they will not be updated.

Get it from Microsoft

Build Status

Project	Build Status
terminal	

<https://github.com/microsoft/terminal>

Windows 에서 만든 공식 터미널 클라이언트도 있으니 참고해주세요.