

HR ANALYTICS DASHBOARD

Employee Count

1,470

Attrition Count

237

Attrition Rate

16.12%

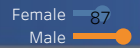
Active Employees

1,233

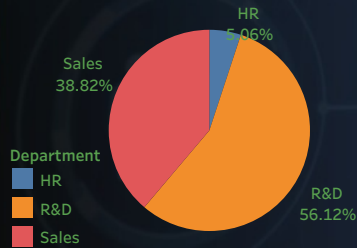
Avg. Age

37

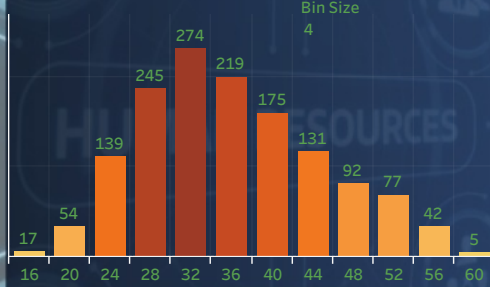
Attrition by Gender



Department wise Attrition



No. of Employees by Age Group



Job Satisfaction Rating

Job Role	Job Satisfaction				
	1	2	3	4	Gran..
Healthca..	26	19	43	43	131
Human R..	10	16	13	13	52
Laborato..	56	48	75	80	259
Manager	21	21	27	33	102
Manufac..	26	32	49	38	145
Research..	15	16	27	22	80
Research..	54	53	90	95	292
Sales Ex..	69	54	91	112	326
Sales Re..	12	21	27	23	83
Grand To..	289	280	442	459	1,470

Education Field wise Attrition



Attrition Rate by Gender for different Age group

