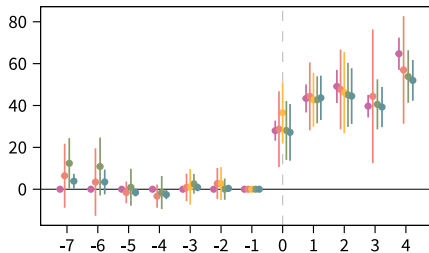
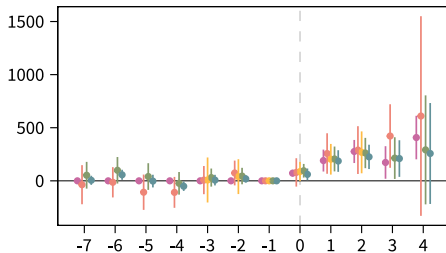


Average Treatment Effect on the Treated (ATT) estimates

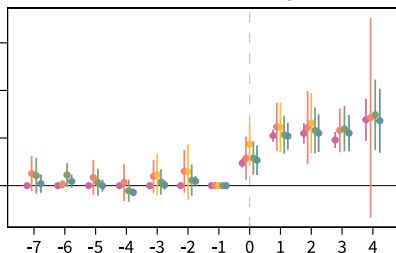
Outpatient visits per 1000, aged ≥ 5



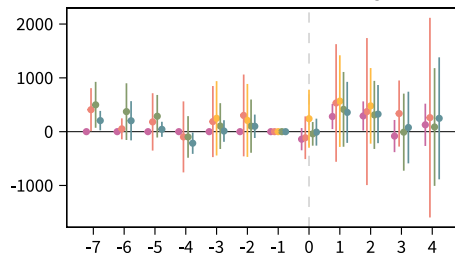
Inpatient admissions per 100 000, aged ≥ 5



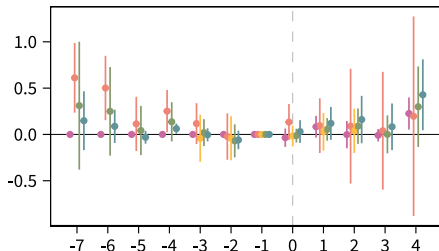
Outpatient visits per 1000, aged < 5



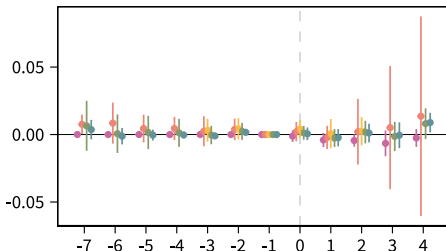
Inpatient admissions per 100 000, aged < 5



Inpatient average length of stay



Institutional birth rate



Time since NHI introduction, quarter

