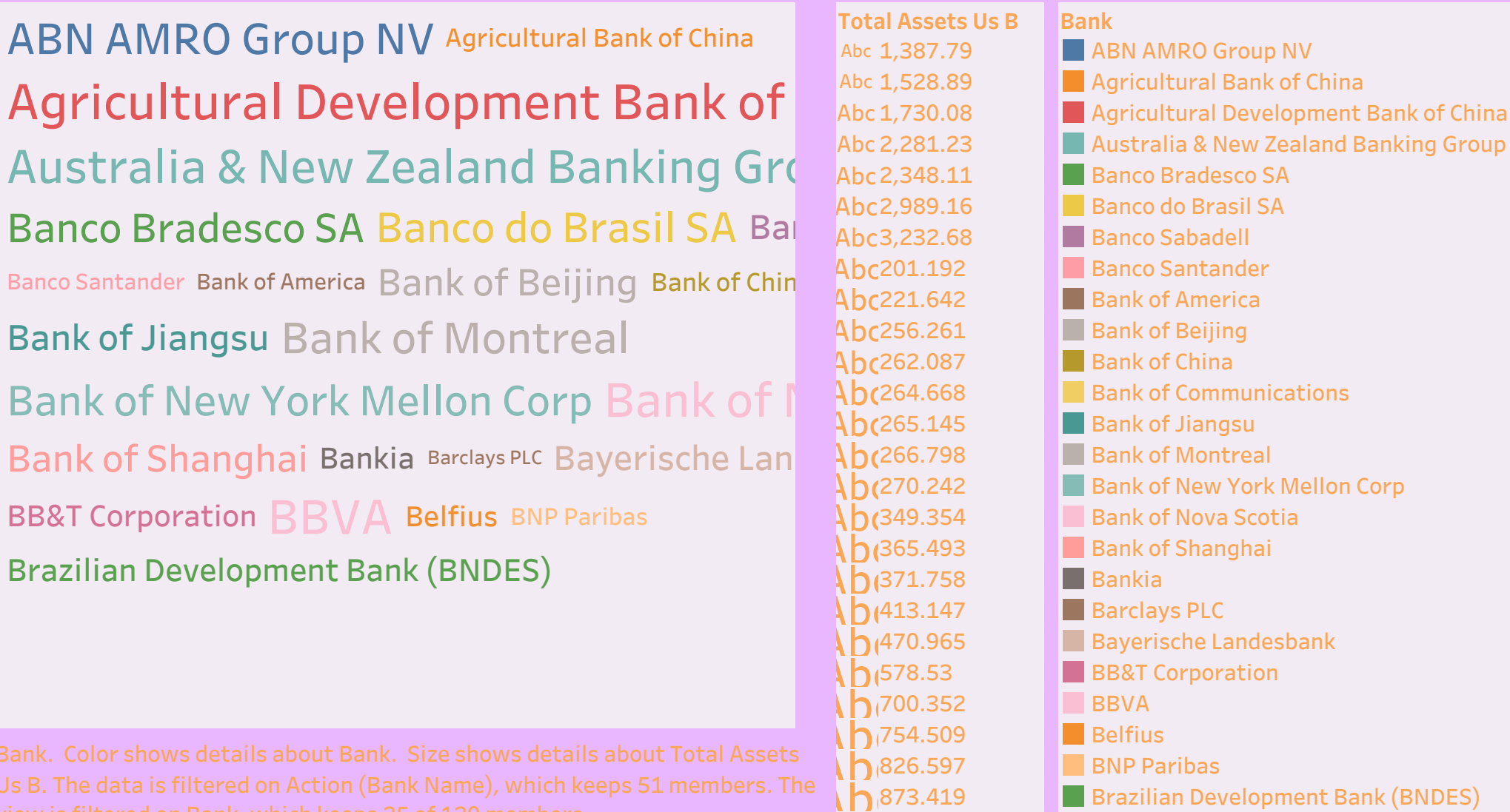
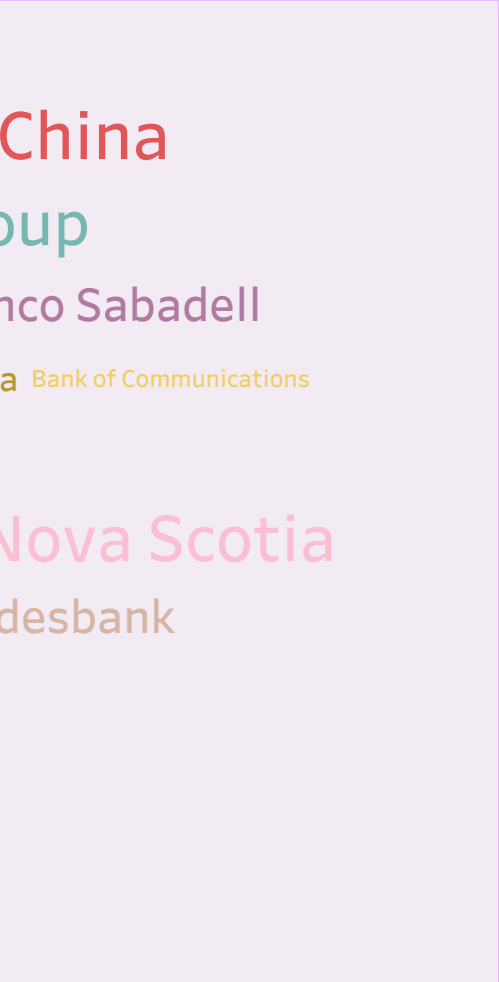


Sum of Total Assets and sum of Total Assets for each Bank Name. Color shows details about Bank Name. The view is filtered on Bank Name, which keeps 10 of 51 members.

Word cloud to understand the assets of the banks



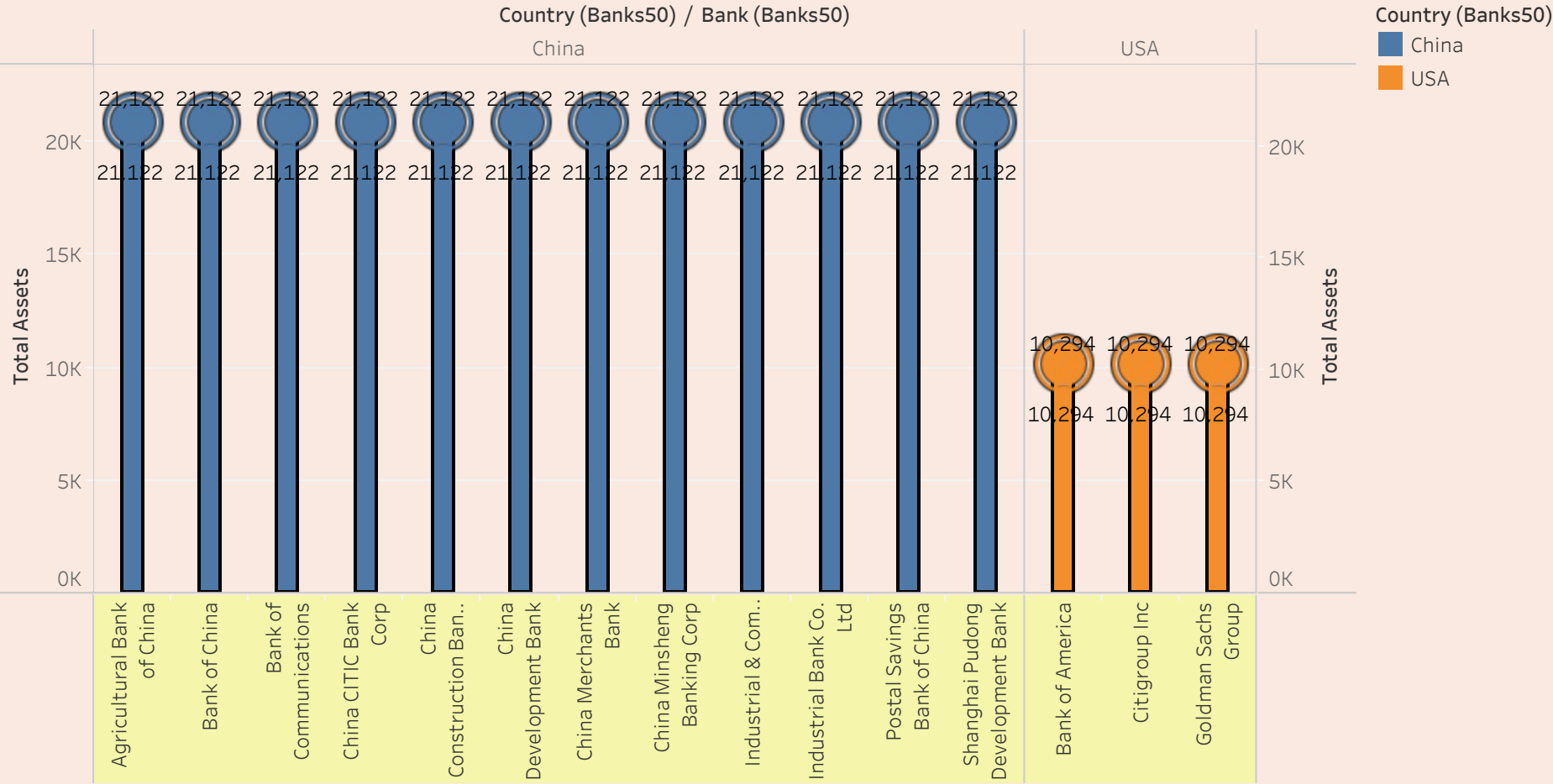
Word cloud to understand the assets of the banks



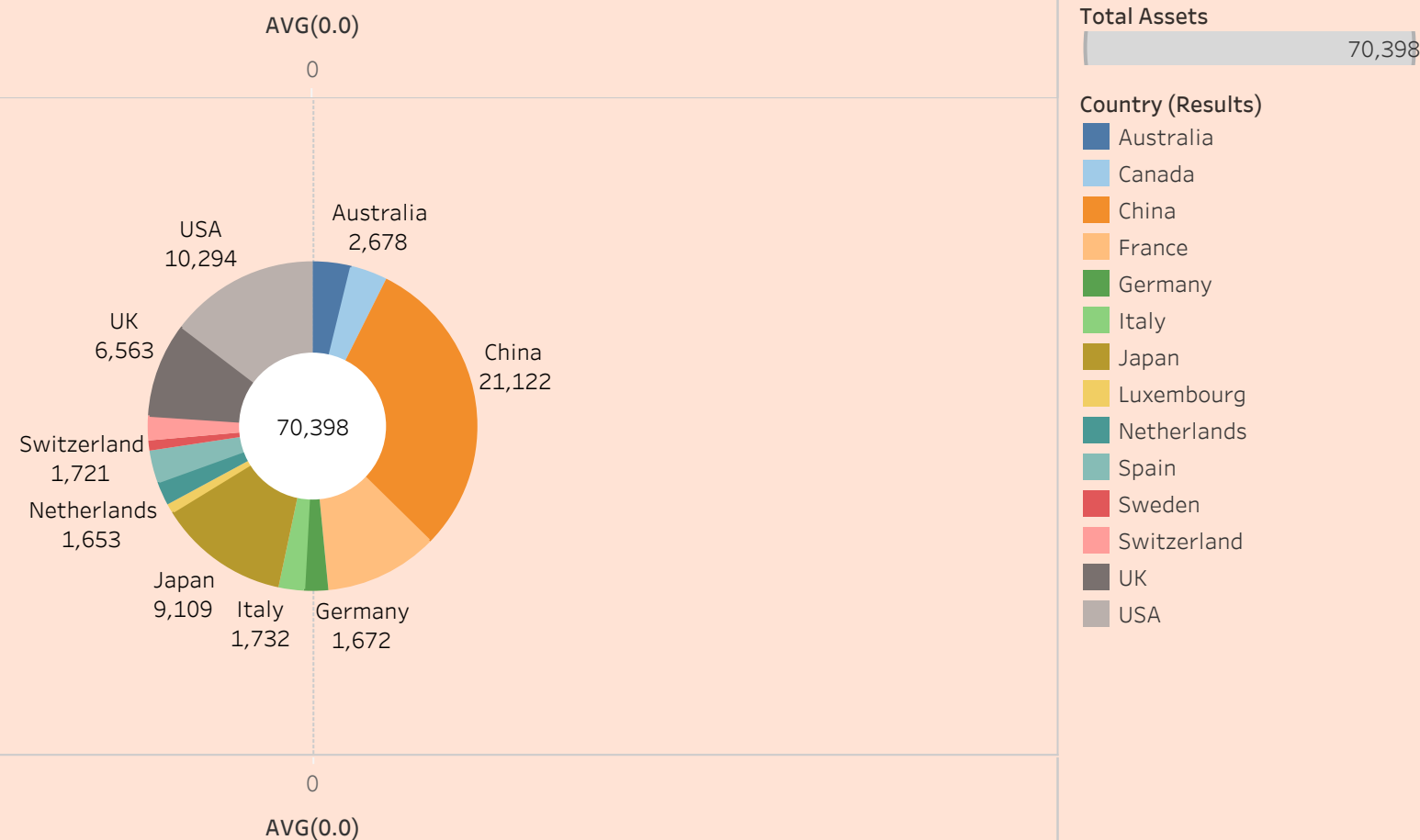
Bank. Color shows details about Bank. Size shows details about Total Assets Us B. The data is filtered on Action (Bank Name), which keeps 51 members. The view is filtered on Bank, which keeps 25 of 120 members.

Total Assets Us B	Bank
Abc 1,387.79	ABN AMRO Group NV
Abc 1,528.89	Agricultural Bank of China
Abc 1,730.08	Agricultural Development Bank of China
Abc 2,281.23	Australia & New Zealand Banking Group
Abc 2,348.11	Banco Bradesco SA
Abc 2,989.16	Banco do Brasil SA
Abc 3,232.68	Banco Sabadell
Abc 201.192	Banco Santander
Abc 221.642	Bank of America
Abc 256.261	Bank of Beijing
Abc 262.087	Bank of China
Abc 264.668	Bank of Communications
Abc 265.145	Bank of Jiangsu
Abc 266.798	Bank of Montreal
Abc 270.242	Bank of New York Mellon Corp
Abc 349.354	Bank of Nova Scotia
Abc 365.493	Bank of Shanghai
Abc 371.758	Bankia
Abc 413.147	Barclays PLC
Abc 470.965	Bayerische Landesbank
Abc 578.53	BB&T Corporation
Abc 700.352	BBVA
Abc 754.509	Belfius
Abc 826.597	BNP Paribas
Abc 873.419	Brazilian Development Bank (BNDES)

Sheet 4

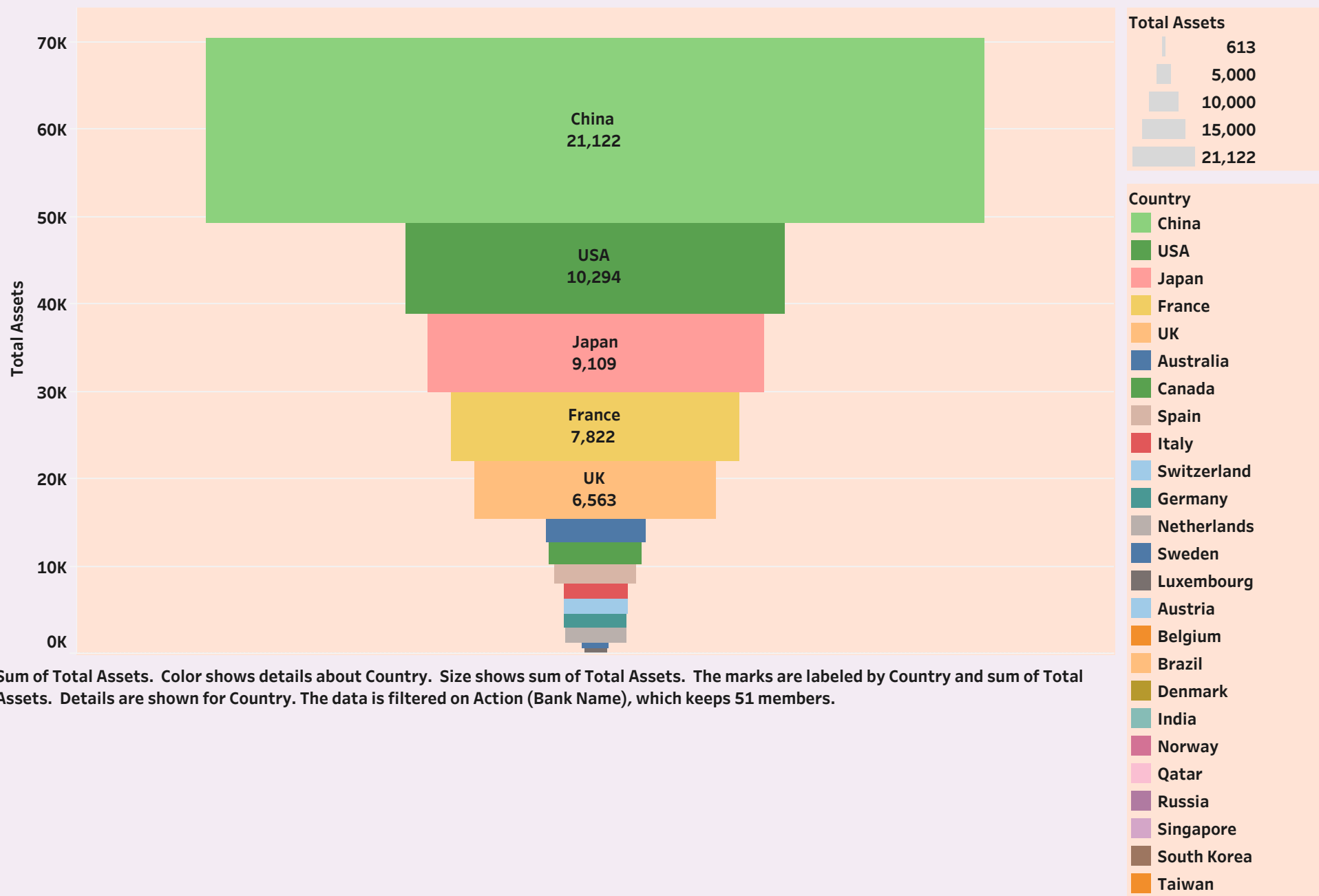


Sum of Total Assets and sum of Total Assets for each Bank (Banks50) broken down by Country (Banks50). Color shows details about Country (Banks50). The data is filtered on Action (Bank Name), which keeps 51 members. The view is filtered on Bank (Banks50), which keeps 15 of 51 members.

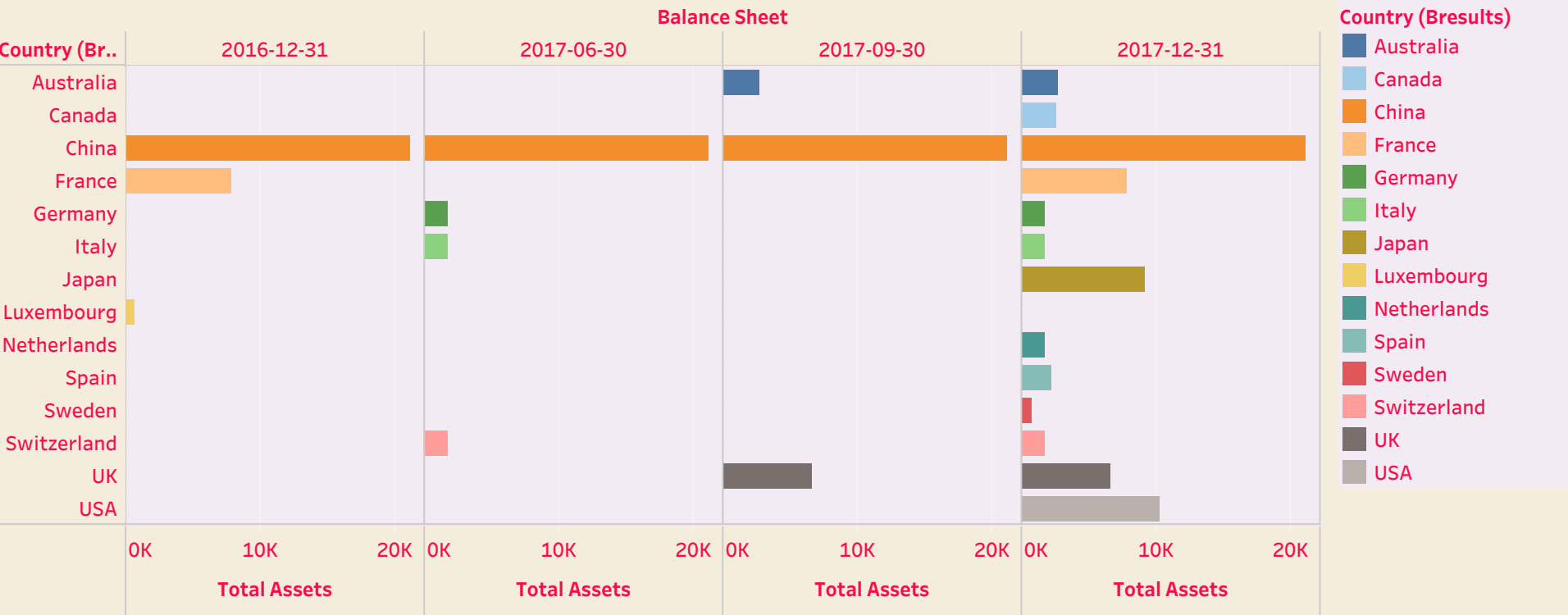


AVG(0.0) and AVG(0.0). For pane AVG(0.0): Color shows details about Country (Results). Size shows sum of Total Assets. The marks are labeled by Country (Results) and sum of Total Assets. The data is filtered on Action (Bank Name), which keeps 51 members.

Funnel chart to display the total assets of banks in a country



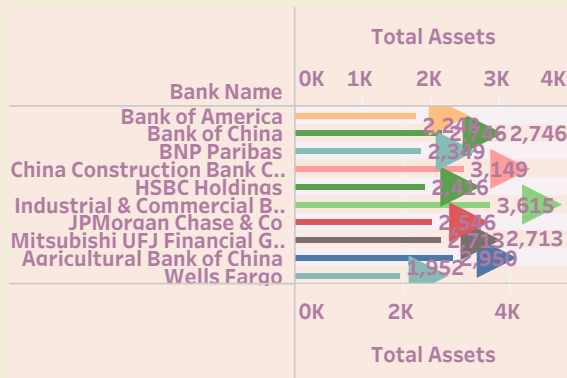
Sheet 7



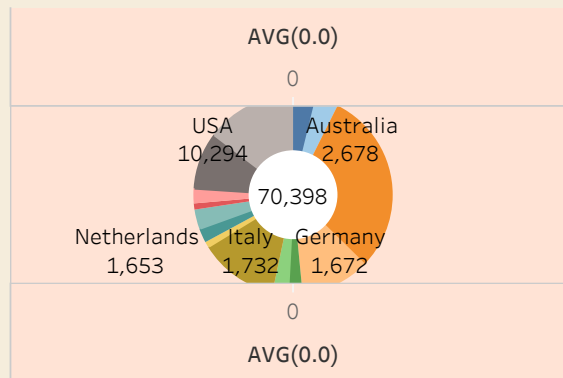
Sum of Total Assets for each Country (Bresults) broken down by Balance Sheet. Color shows details about Country (Bresults). The data is filtered on Action (Bank Name), which keeps 51 members. The view is filtered on Country (Bresults), which keeps 14 of 14 members.

Financial analysis of banks


Sheet 2



Sheet 5



Sheet 4



Total Assets Us B

Abc 1,387.79

Abc 1,528.89

Abc 1,730.08

Bank

ABN AMRO Grou..

Agricultural Ban..

Agricultural Dev..

Country (Banks50)

China

USA

Country (Results)

Australia

Canada

China

Total Assets


70,398

Word cloud to understand the assets of the banks

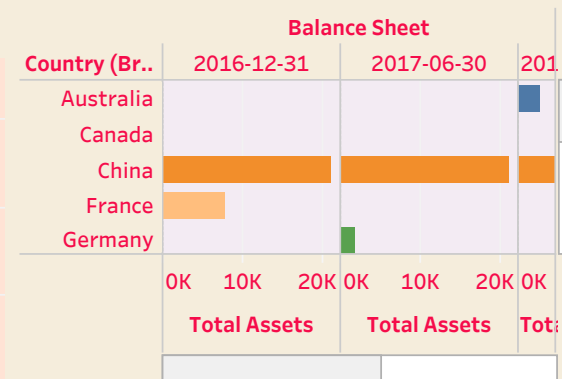
ABN AMRO Group
NV

Agricultural Bank of China ...

Funnel chart to display the total assets of banks in a country



Sheet 7



Country

China

USA

Japan

Country (Bresults)

All

Country (Bresults)

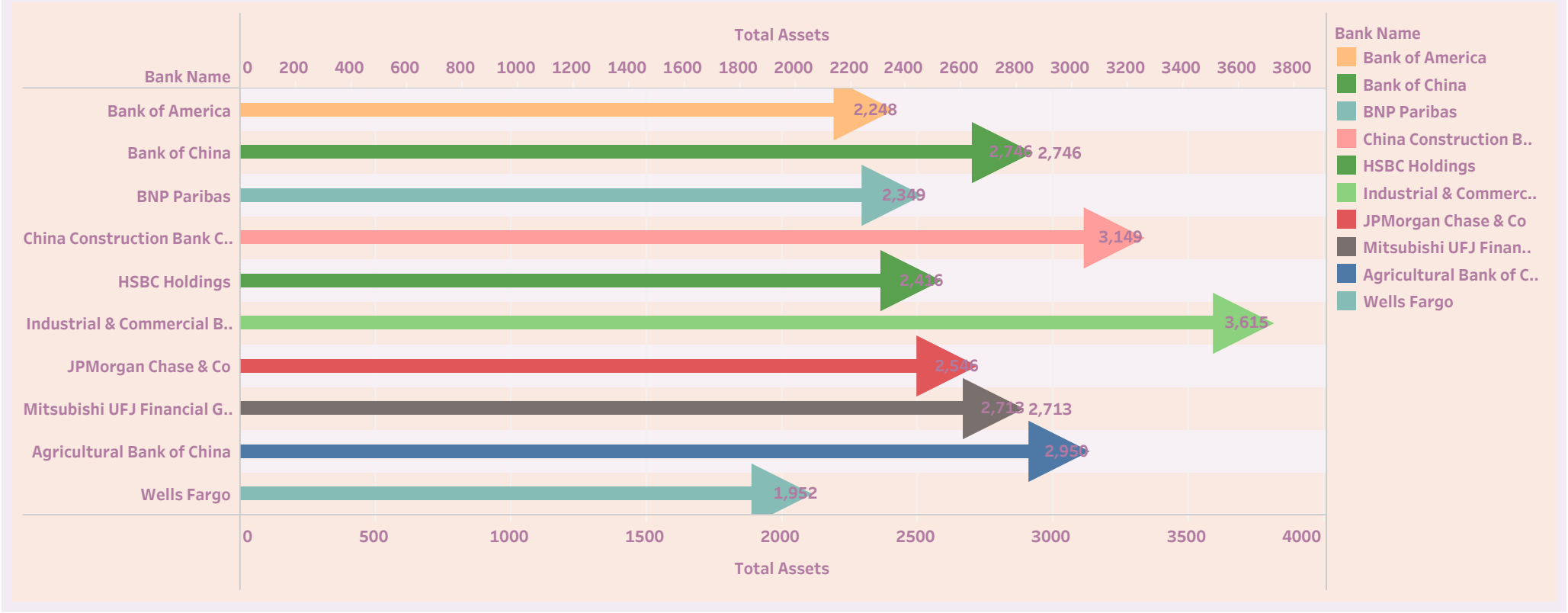
Australia

Canada

China

Story board

This graph explains about the total assets of the banks based on..	Total assets of the banks around the world	Total assets of top50 banks	Pie chart on banks on country	Total assets of top 100 banks	Balance sheets
--	--	-----------------------------	-------------------------------	-------------------------------	----------------



Story board

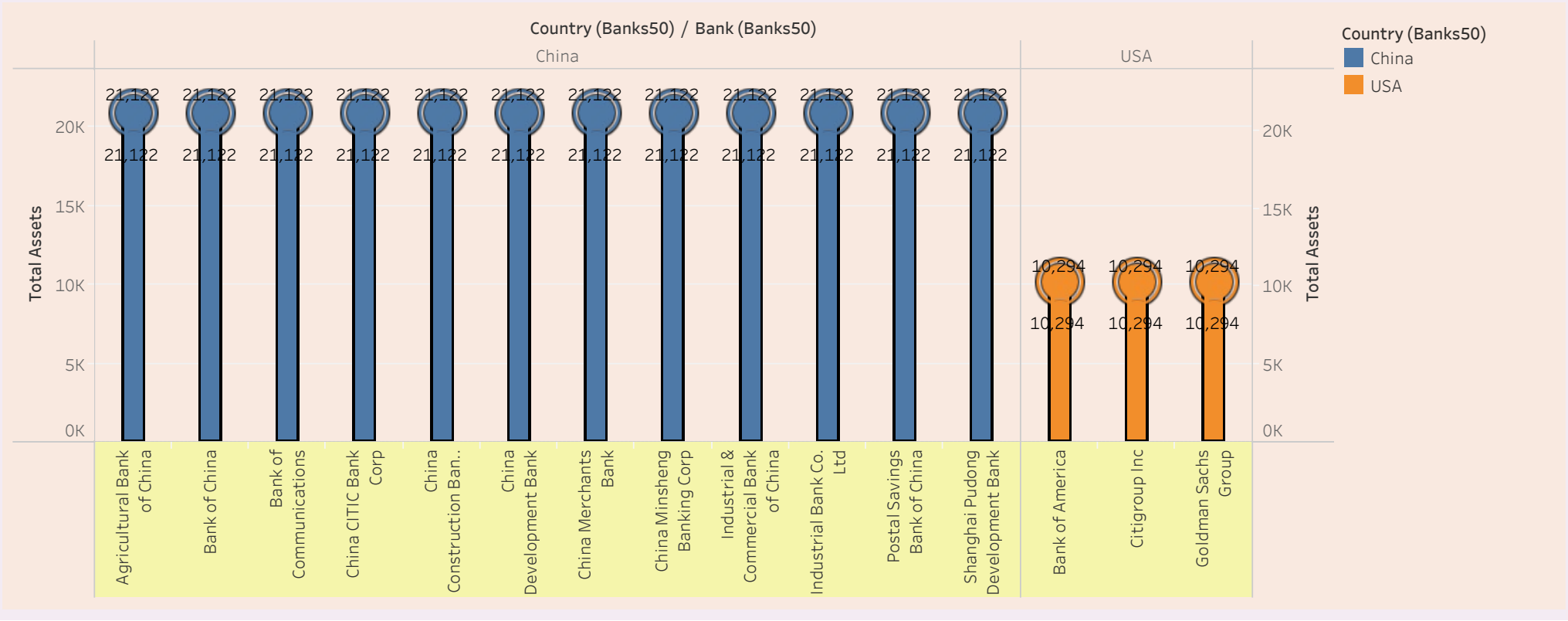
This graph explains about the total assets of the banks based on..	Total assets of the banks around the world	Total assets of top50 banks	Pie chart on banks on country	Total assets of top 100 banks	Balance sheets
--	--	-----------------------------	-------------------------------	-------------------------------	----------------

ABN AMRO Group NV Agricultural Bank of China
Agricultural Development Bank of China
Australia & New Zealand Banking Group
Banco Bradesco SA Banco do Brasil SA Banco Sabadell
Banco Santander Bank of America Bank of Beijing Bank of China
Bank of Communications Bank of Jiangsu Bank of Montreal
Bank of New York Mellon Corp
Bank of Nova Scotia Bank of Shanghai Bankia Barclays PLC
Bayerische Landesbank BB&T Corporation BBVA Belfius
BNP Paribas Brazilian Development Bank (BNDES)

Total Assets Us B
Abc 1,387.79
Abc 1,528.89
Abc 1,730.08
Abc 2,281.23
Abc 2,348.11
Abc 2,989.16
Abc 3,232.68
Abc 201.192
Ahr 221.642
Bank
■ ABN AMRO Grou..
■ Agricultural Ban..
■ Agricultural Dev..
■ Australia & New ..
■ Banco Bradesco ..
■ Banco do Brasil S..
■ Banco Sabadell
■ Banco Santander
■ Bank of America

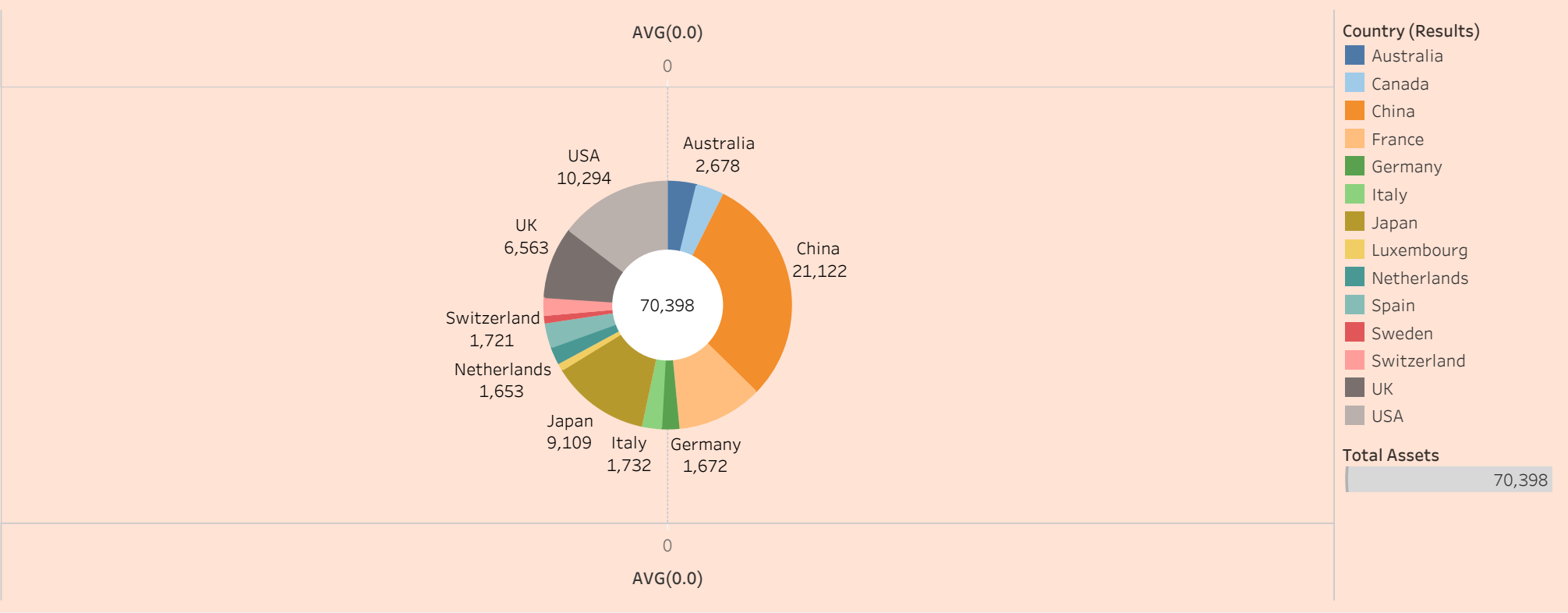
Story board

This graph explains about the total assets of the banks based on..	Total assets of the banks around the world	Total assets of top50 banks	Pie chart on banks on country	Total assets of top 100 banks	Balance sheets
--	--	-----------------------------	-------------------------------	-------------------------------	----------------



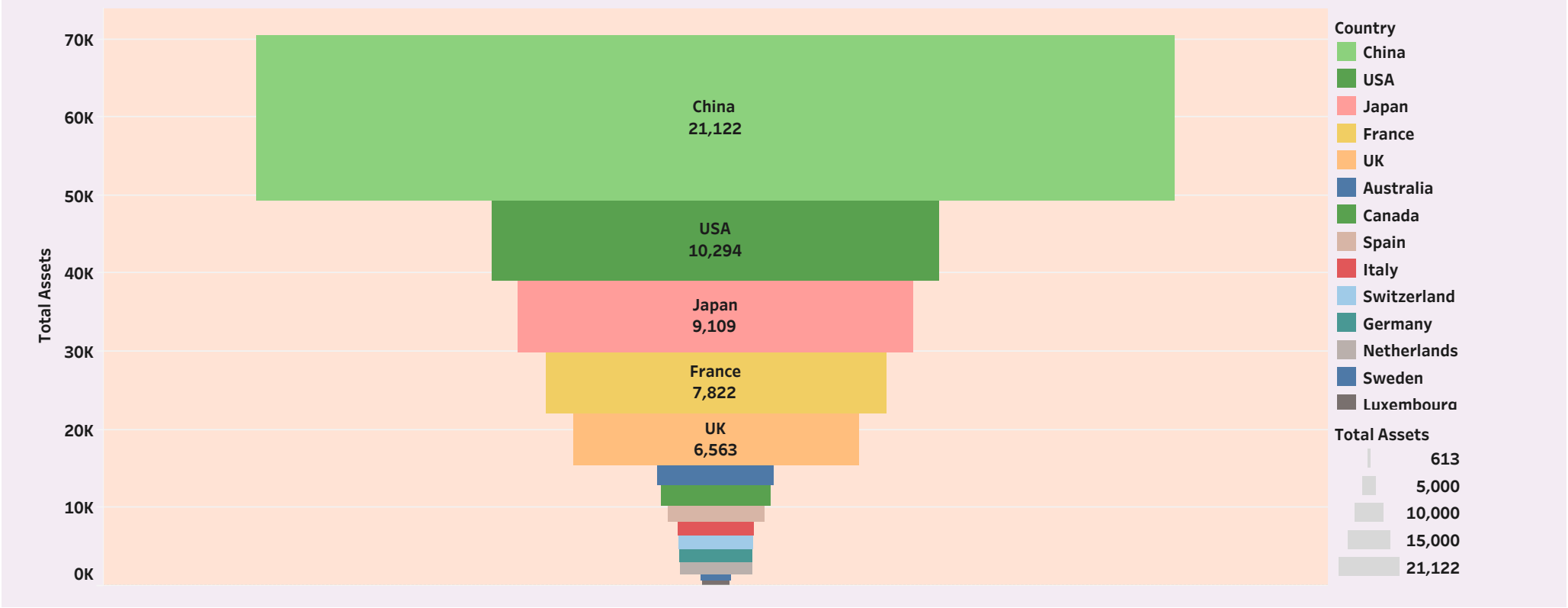
Story board

- This graph explains about the total assets of the banks based on..
- Total assets of the banks around the world
- Total assets of top50 banks
- Pie chart on banks on country
- Total assets of top 100 banks
- Balance sheets



Story board

- This graph explains about the total assets of the banks based on..
- Total assets of the banks around the world
- Total assets of top50 banks
- Pie chart on banks on country
- Total assets of top 100 banks
- Balance sheets



Story board

- This graph explains about the total assets of the banks based on..
- Total assets of the banks around the world
- Total assets of top50 banks
- Pie chart on banks on country
- Total assets of top 100 banks
- Balance sheets

