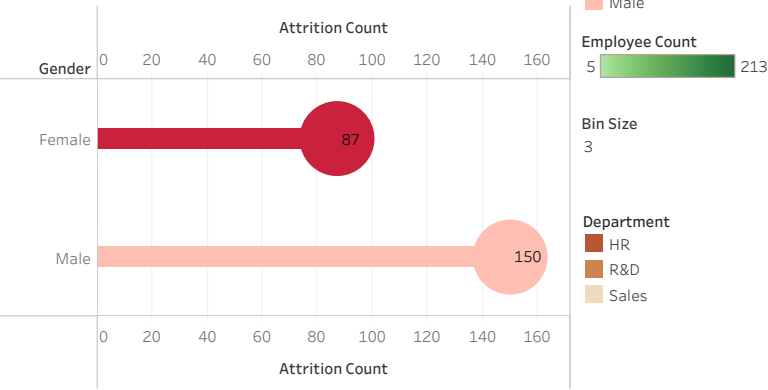


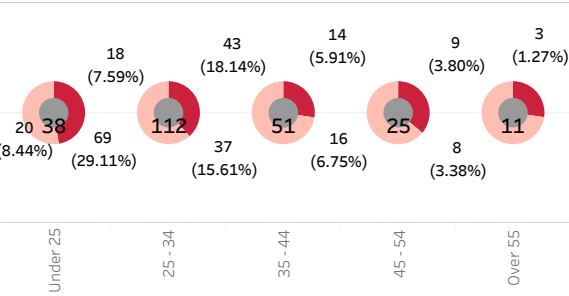
KPI

Employee Count	Attrition Count	Avg. Age	Active Employees	Attrition Rate
1,470	237	37	1,233	16.12%

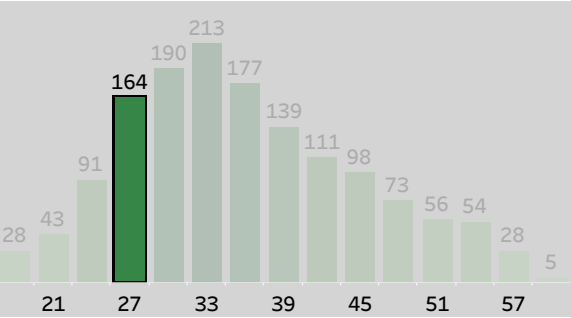
Attrition by Gender



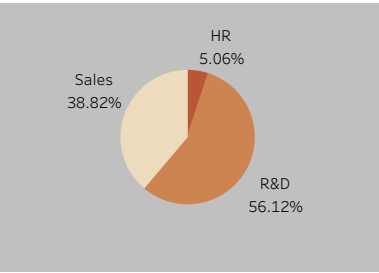
Attrition Rate by Gender For Different Age Groups



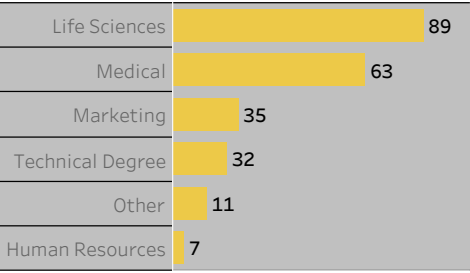
No.of.employees by Age Group



Department Wise Attrition



Education Field Wise Attrition



Job Satisfaction Rating

Job Role	Job Satisfaction				
	1	2	3	4	Gr..
Healthcare..	26	19	43	43	131
Human Res..	10	16	13	13	52
Laboratory ..	56	48	75	80	259
Manager	21	21	27	33	102
Manufactur..	26	32	49	38	145
Research Di..	15	16	27	22	80
Research Sc..	54	53	90	95	292
Sales Execu..	69	54	91	112	326
Sales Repre..	12	21	27	23	83
Grand Total	289	280	442	459	###