






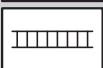
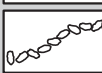


Templeton

10 m

Length: 231 m
Depth: 97 m
Surveyed by: Paweł Krawczyk 2025

Legend

	wall		border
	presumed wall		water
	debris		fixed ladder
	pebbles		