

Year

2022

GLOBAL ECONOMIC OVERVIEW - 2022

By - Yogesh Singh Sengar

Indicator

Exports of goods and services (% of GDP)

GDP (current US\$)

GDP growth (annual %)

GDP per capita (current US\$)

GDP per capita growth (annual %)

GDP per capita, PPP (current intl. \$)

GDP, PPP (current intl. \$)

Imports of goods and services (% of GDP)

Inflation, GDP deflator (annual %)

Highest GDP (current US\$)

United States

\$25.463 Tr

Lowest GDP (current US\$)

Tuvalu

\$60.35 Mn

World Population

7.93bn

World Population Growth

0.89%

Highest Population Country

India

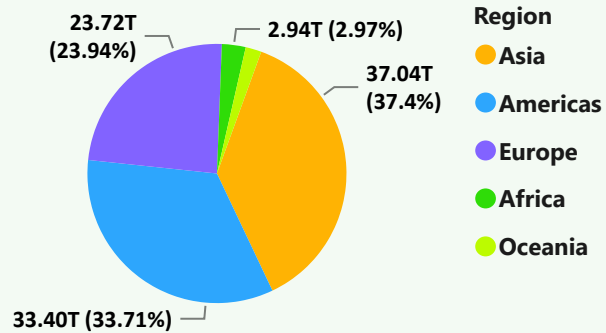
1.417 bn

Lowest Population Country

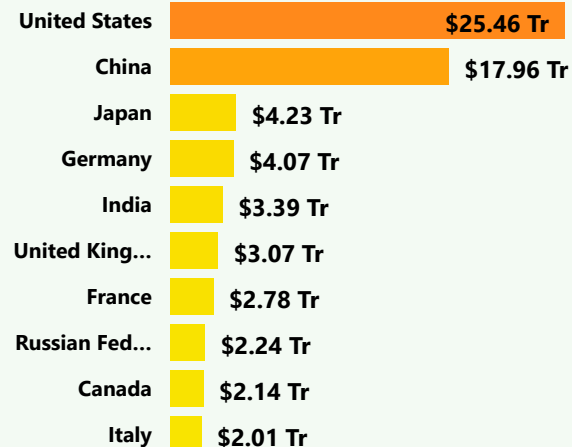
Tuvalu

11.31 K

GDP (current US\$) by Region



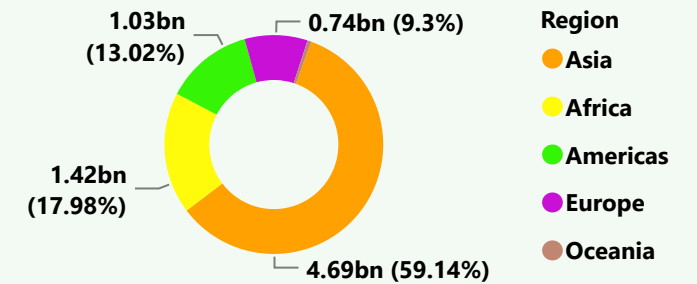
Top 10 Countries with Highest GDP (current US\$)



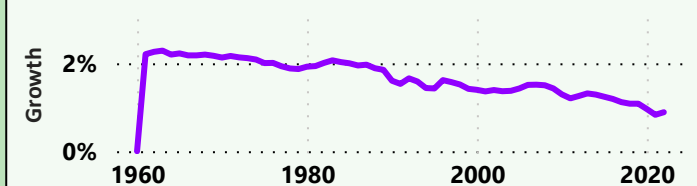
GDP (current US\$), Male and Female population by Country

Country	Value	Male Population	Female Population
Albania	\$18.9 Bn	1.38M	1.39M
Algeria	\$191.9 Bn	22.86M	22.04M
Angola	\$106.7 Bn	17.59M	18.00M
Argentina	\$632.8 Bn	22.89M	23.35M
Armenia	\$19.5 Bn	1.25M	1.53M
Australia	\$1.7 Tr	12.90M	13.08M
Austria	\$471.4 Bn	4.45M	4.59M
Azerbaijan	\$78.7 Bn	5.02M	5.15M
Bahrain	\$44.4 Bn	0.91M	0.56M
Bangladesh	\$460.2 Bn	84.86M	86.33M
Belarus	\$72.8 Bn	4.24M	4.97M
Belgium	\$578.6 Bn	5.77M	5.90M
Benin	\$17.4 Bn	6.69M	6.66M

Total Population by Region



Population Growth by Year



Top 5 Highest Population Countries

